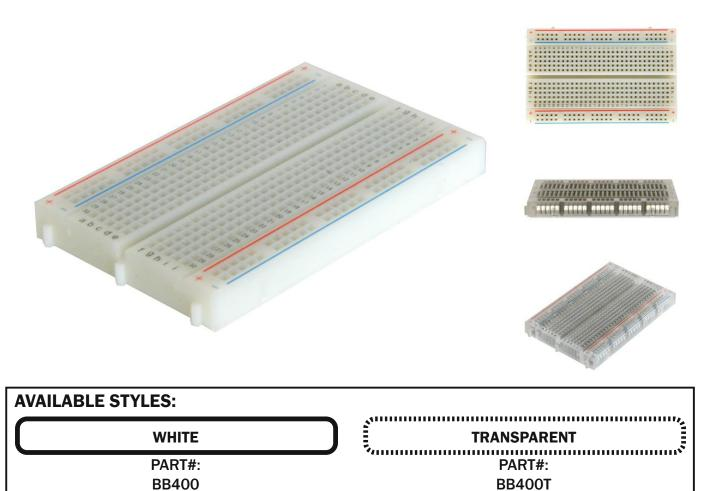
PRODUCT DATASHEET REV 6



BB400[™]

Solderless Plug-in BreadBoard with 400 tie-points and 4 power rails.

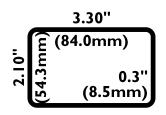


BB400[™] Features:

- 400 total tie points a 300 tie-point IC circuit area and two 50 tie-point distribution strips providing four power rails.
- ABS plastic body with black printed legend and color legend on distribution strips.
- Phosphor bronze contacts with plated nickel finish rated for 50,000 insertions.
- + 21 to 26 AWG insertion wire size (0.016 0.028" / 0.4 0.7mm diameter).
- Rated at 36 Volts, 2 Amps.

BusBoard Prototype Systems

• Peelable adhesive tape backing provided for attaching to a surface.



www.BusBoard.com



"Faster ways to build prototypes"

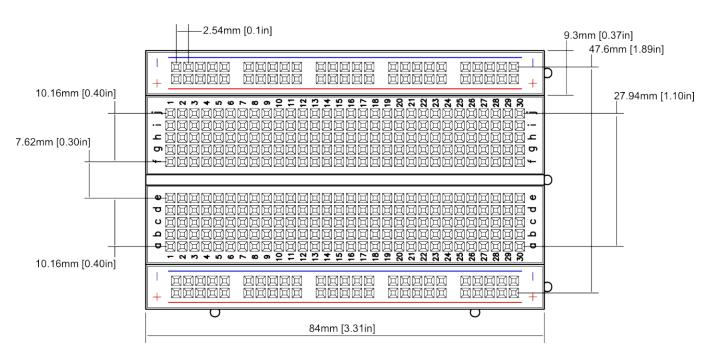
© 2015 BusBoard Prototype Systems Ltd. "BusBoard", "BPS" and the BPS logo are trademarks of BusBoard Prototype Systems. All rights reserved

BB400[™] Details:

BreadBoard-400 is a solderless (plug-in) breadboard with 400 connection tie-points (i.e. 400 wire insertion holes). It has 4 power rails. Solderless breadboards are great for building and testing new circuits because parts can be easily inserted and removed. They are completely re-usable.


The BB400 has a 300 tie-point IC-circuit area plus four 25 tie-point power rails. The housing is made of white ABS plastic, with a printed legend giving numbers and letters for columns and rows. The internal contacts are phosphor bronze with a plated nickel finish. A peelable adhesive tape backing is provided for attaching it to a surface. BPS BreadBoards are Lead-Free and RoHS Compliant.

Finished projects can be moved to a SB400 or SB404 Solderable PC BreadBoard to make them permanent.



BULK BREADBOARDS AVAILABLE IN CASES OF 300 BB400 White Part #: BB400x300 BB400 Transparent Part #: BB400Tx300

Related Products:



BusBoard Prototype Systems www.BusBoard.com

"Faster ways to build prototypes"

© 2015 BusBoard Prototype Systems Ltd. "BusBoard", "BPS" and the BPS logo are trademarks of BusBoard Prototype Systems. All rights reserved

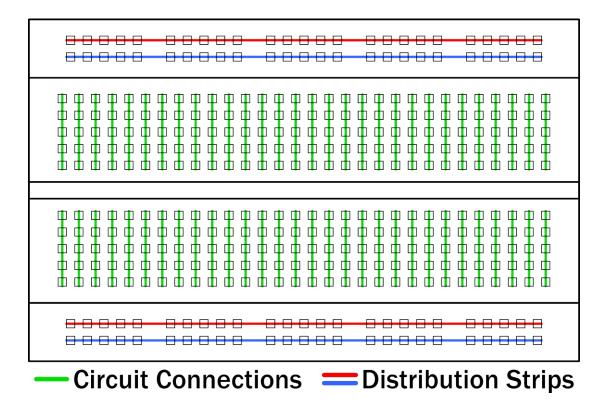
PRODUCT DATASHEET REV 6

BB400[™] Specifications:

Body Material:	ABS Plastic (White or Transparent) with color printed legend ABS Heat Distortion Temp is $84\degree C / 183\degree F$
Hole Style: Hole Pitch:	Square Wire Holes 0.1" / 2.54mm
Spring Clip Contact: Contact Life: Rating:	Phosphor Bronze with Plated Nickel Finish 50,000 insertions 36 Volts, 2 Amps
Insertion Wire Size:	21 to 26 AWG wire, or 0.025" square post headers 0.016 - 0.028" / 0.4 - 0.7mm diameter
Backing:	Peel-able adhesive tape for attaching to a surface Metal back plate (0.031 "/ 0.8mm thickness)

Internal Connections: 60 vertical columns in the circuit area and 4 horizontal "rails" as distribution strips for power and ground

Note: A distribution strip can be used to carry a signal if it is not needed for power or ground.



BusBoard Prototype Systems www.BusBoard.com

"Faster ways to build prototypes"

© 2015 BusBoard Prototype Systems Ltd. "BusBoard", "BPS" and the BPS logo are trademarks of BusBoard Prototype Systems. All rights reserved.

X-ON Electronics

Largest Supplier of Electrical and Electronic Components

Click to view similar products for PCBs & Breadboards category:

Click to view products by BusBoard Prototype manufacturer:

Other Similar products are found below :

 8004
 8007
 8016
 8017
 8028
 8029
 1268-12
 1268-10
 1320833-1
 923252-R
 3410
 3396
 15107
 8006
 8015
 8019
 8020
 1268-19
 1268

 20
 8026
 1239-19
 SBBTH1520-1
 SBBTH1506-1
 SBBTH4080-1
 SBBTH3030-1
 SBBTH1512-1
 SBBTH1508-1
 SBBSM2120-1
 SBB2808-1

 SBB2805-1
 SBB1605-1
 SBB1005-1
 SBB1002-1
 3426
 32P15WE
 ZAS1X206203XRPU160
 SBBTH3040-1
 SBB0004-1

 SBB830-QTY10
 7115
 923749-I
 RE013-LF
 RE014-LF
 RE015-LF
 RE1210-LF
 RE200-C3
 RE317-HP