Electronic Control Keylock

NON-LIGHTED



Bezel Color

В

Black

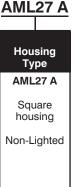
FEATURES

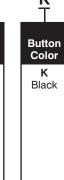
- Enable control of access to computer peripherals, keyboards, point-of-sale terminals, and security systems which are locked when unattended; and other locations where tampering must be discouraged.
- 2 or 3 positions, maintained (90° throw) and momentary action (60° throw).
- 5-bit key combinations

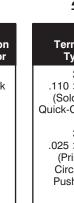
Electrical Data	page 19
Accessories	pages 56, 57
Mounting Dimensions	pages 59, 62

- UL recognized, CSA certified.
- Static discharge protection (up to 20 kV when grounded).

AML27 ORDER GUIDE








Terminal Type
2 .110 × .020 (Solder or Quick-Connect)
3 .025 × .025 (Printed Circuit or Push-On)

Circuitry Codes (Each pole has double-throw)
Silver Contacts:
AA
1 pole
AC
2 pole
Gold Contacts: BA 1 pole
BC
2 pole

Operation Action (Key out in center position, except where noted)					
CCW	Center	CW			
None	21 Maint.	Maint.			
None	22* Maint.	Maint.			
None	23 Maint.	Mom.			
Maint.	24 Maint.	Maint.			
Mom.	25 Maint.	Mom.			
Maint.	26** Maint.	Maint.			
Mom.	27*** Maint.	Maint.			
Maint.	28*** Maint.	Maint.			
Maint.	29† Maint.	Maint.			
Maint.	30† Maint.	Mom.			
Maint	31††	Mana			



BA

28 and 29 operating actions should be used with Key Com-binations BA, BB, BG or BK.

Maint.

Maint. * Key out in both positions.

Key out in all three positions.
Key out in center and CW positions.

† Key out in center and CCW positions. †† Key out in CCW only.

REPLACEMENT KEYS

One key per listing.

Key Com- bination	Key Code	Catalog Listing
BA BBC BBF BBF BBB BBBBBBBBBBBBBBBBBBBBB	110 109 108 107 106 105 104 103 102 101 111 112 113 114 115 116 117 118 119 120	30PA101-AML 30PA102-AML 30PA103-AML 30PA105-AML 30PA106-AML 30PA106-AML 30PA108-AML 30PA109-AML 30PA110-AML 30PA111-AML 30PA113-AML 30PA115-AML 30PA115-AML 30PA115-AML 30PA115-AML 30PA115-AML 30PA115-AML 30PA117-AML 30PA117-AML 30PA117-AML 30PA118-AML 30PA118-AML
Note: These	kevs fit t	he 5-hit keylocks in

Note: These keys tit the 5-bit keylocks in the Order Guide.

Specify different Key Combinations to acquire different keys, i.e.; AML27ABK2AA21BB and

AML27ABK2AA21BK have different keys. AML27ABK2AA21BB and

AML27ABK3BC25BB have identical interchangeable keys.

Example: AML27ABK2AC28BB

Square housing; black bezel and button; .110 imes .020 terminals; 2-pole double-throw; silver contacts; 3-position maintained and key code "BB".

CIRCUITRY

2-Position Switches:			
	Normal Position*	Key Turned to Right (CW)	
1 Pole	3 2 1	3 2 1	
2 Pole	3 2 1	3 2 1	

3-Position Switches (Available in 2-pole only.)

	Key Turned to Left (CCW)	Normal Position*	Key Turned to Right (CW)
2 Pole	3 2 1	3 2 1	3 2 1

^{*} Circuit remains the same with key in or out.

32

X-ON Electronics

Largest Supplier of Electrical and Electronic Components

Click to view similar products for Keylock Switches category:

Click to view products by Honeywell manufacturer:

Other Similar products are found below:

89496-09 89638-00 58J9A90-01C02N 719-0022-020 719-0122-000 719-0201-000 719-0202-000 719-0702-000 84800-04 88521-00 GKNC33L GKNC3L PVA2OAH5 14-136.025K 14-235.022K AS6H-2K2A AS6M-2K1B 1571487-1 HW4K-2BF20 JD7510H K6SLYE1.55NL327SD KH3C-20C 89638-05 A028301 A165K-J2AL-2 A165K-J2M-2 A165K-J3AMR A165K-J3M 205389 (PAYGUARD BUTTON PAD) 2SWK131AL102 30PA39-AML LW6MJ-2C64WWB AS6M-2K1A 51-401.036D 51-401.036K 51-414.036D HW1K-3HF20 4370039 Y1112-2027CLFT 4B01H322NCFQ 51-155.025D 51-195.025D 51-378.AD 51-404.036D 51-405.036D 51-415.036D 1-1437597-8 86945-05 88169-05 719-0204-000