# **Proximity Sensors Capacitive** Thermoplastic Polyester Housing Types CD46, DC, Teach-in







- Thin Profile Capacitive Level Sensor
- Featuring TRIPLESHIELD™ Sensor Protection
- Sensing distance: 1 10 mm
- Teach-in of sensing distance via push-button or wire-input
- · Selectable make or break switching by means of **Teach-in function**
- · Protection: Short-circuit, transients and reverse polarity
- Alarm output
- 5 years of warranty

**Output configuration** 

Alarm output when operating current > 250 mA

### **Product Description**

Capacitive proximity level switch with a sensing distance of 10 mm non-flush mounted. The switching points can be altered by means of the Teach-in function. 3-wire DC output with selectable make (NO) or break (NC) switching and NPN Alarm. Grey/black polyester housing with 2 m PVC cable.

Designed for front, pipe or plane mounting.

#### **Ordering Key CD 46 CNC 10 NP** Capacitive proximity switch Housing hight (mm) Housing material Housing length **Detection principle** Rated operating dist. (mm) Output type

### Type Selection

Housing dimensions	Rated operating distance (S <sub>n</sub> )	Ordering no. NPN, Cable	Ordering no. PNP, Cable
28x46x5,5 mm	10 mm	CD46CNC10NP	CD46CNC10PP

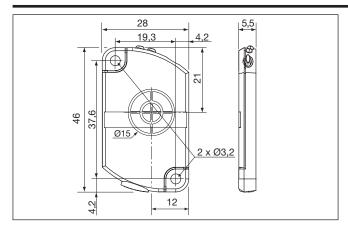
## **Specifications**

Sensing range (S <sub>d</sub> )		Frequency of operating	
	1 - 10 mm factory set at 10 mm	cycles (f)	10 Hz
Sensitivity Effective operating dist. (S <sub>r</sub> )	Adjustable (Teach-in) $0.9 \times S_n \le S_r \le 1.1 \times S_n$	Indication For output ON For safe/unsafe	LED, yellow LED, green
Usable operating dist. (S <sub>u</sub> )	$0.8 \times S_r \le S_u \le 1.2 \times S_r$	Environment	
Repeat accuracy (R)	≤ 5%	Degree of protection	IP 68
Hysteresis (H)	Depending on Teach-in	Operating temperature Storage temperature	-20° to +80°C (-4° to +176°F) -40° to +85°C (-40° to +185°F)
Rated operational volt. (U <sub>B</sub> )	10 to 30 VDC (ripple incl.)	Housing material	10 10 100 0 ( 10 10 1 100 1 )
Ripple	≤ 10%	Body	Grey/black PBT
Rated operational current (I <sub>e)</sub>	≤ 200 mA (continuous)	Button and Lightguide	TPE-U
No-load supply current (I <sub>o</sub> )	≤ 12 mA	Connection	
Voltage drop (U <sub>d</sub> )	≤ 2.5 VDC @ max. load	Cable	Black, 2 m, 4 x 0.14 mm <sup>2</sup> , $\emptyset$ = 3.2 mm. Oil proof, PVC
Protection	Short-circuit, reverse polarity, transients	Weight	50 g
TRIPLESHIELD <sup>TM</sup>		Approvals	UL, CSA
protection-EMC IEC 1000-4-2/EN 61000-4-2 IEC 1000-4-3/EN 61000-4-3 IEC 1000-4-4/EN 61000-4-4 IEC 1000-4-6/EN 61000-4-6	30 kV > 10 V/m 3 kV > 10 V <sub>rms</sub> *	CE-marking	Yes

<sup>\*</sup> Not observed around the oscillator frequency: 0.3 - 1.6 MHz



### **Dimensions**



### **Adjustment**

The environments in which capacitive sensors are installed can often be unstable regarding temperature, humidity, object distance and industrial (noise) interference. Because of this, Carlo Gavazzi offers as standard features in all

TRIPLESHIELD™ capacitive sensors a user-friendly sensitivity adjustment instead of having a fixed sensing range, extended sensing range to accommodate mechanically demanding areas, temperature stability to ensure minimum

need for adjusting sensitivity if temperature varies and high immunity to electromagnetic interference (EMI).

### **Installation Hints**

Capacitive sensors have the unique ability to detect almost all materials, either in liquid or solid form. Capacitive sensors can detect metallic as well as non-metallic objects, however, their traditional use is for non-metallic materials such as:

Plastics Industry
 Resins, regrinds or mould

ed products.

Chemical Industry
 Cleansers, fertilisers, liquid soaps, corrosives and pe-trochemicals.

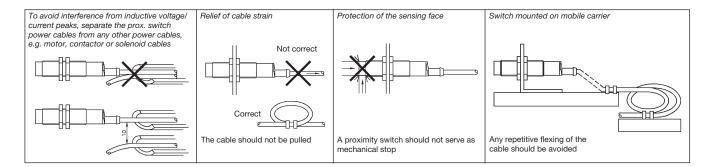
Wood Industry
 Saw dust, paper products, door and window frames.

 Ceramic & Glass Industry
 Raw material. clay finished products, bottles.

Packaging Industry

Package inspection for level or contents, dry goods, fruits and vegetables, dairy products.

Materials are detected due to their dielectric constant. The bigger the size of an object, the higher the density of material, the better or easier it is to detect the object. Nominal sensing distance for a capacitive sensor is referenced to a grounded metal plate (ST37). For additional information regarding dielectric ratings of materials please refer to Technical Information.



## **Delivery Contents**

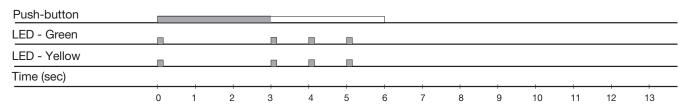
- Capacitive switch
- Packaging: Cardboard box
- Installation & Adjustment Guide



### **Teach-in Guide**

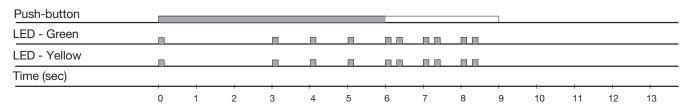
#### Adjustment - Background No target present

Press push-button >3 seconds until LED's are flashing one time per second. The background will be calibrated when the push-button is released during the following 3 seconds



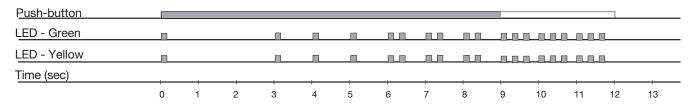
### Adjustment - Object Target present

Press push-button >6 seconds until LED's are flashing two times per second. The object will be calibrated when the push-button is released during the following 3 seconds



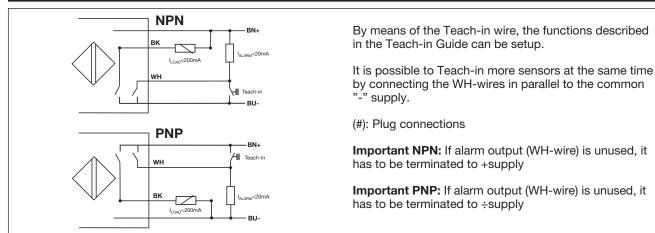
#### Adjustment - NO - NC

Press push-button >9 sec. until LED's are flashing three times per second. The status of NO-NC will toggle when the push-button is released during the following 3 seconds



Releasing the push-button after 12 sec. returns the sensor to factory settings.

# **Wiring Diagrams**



## **X-ON Electronics**

Largest Supplier of Electrical and Electronic Components

Click to view similar products for Proximity Sensors category:

Click to view products by Carlo Gavazzi manufacturer:

Other Similar products are found below:

01.001.5653.1 70.340.1028.0 70.360.2428.0 70.364.4828.0 70.810.1053.0 72.360.1628.0 73.363.6428.0 8027AL20NL2CPXX FYCC8E1-2 9221350022 922AA2W-A9P-L PLS2 GL-12F-C2.5X10(LOT3) 972AB2XM-A3N-L 972AB3XM-A3P-L PS3251 980659-1 QT-12 E2E2-X5M41-M4 E2E-X14MD1-G E2E-X2D1-G E2EX2ME2N E2EX3D1SM1N E2E-X4MD1-G E2E-X5E1-5M-N E2E-X5Y2-N E2E-X7D1-M1J-T-0.3M-N E2FMX1R5D12M E2K-F10MC1 5M EH-302 EI3010TBOP EI5515NPAP MS605AU EP175-32000 BSA-08-25-08 IFRM04N35B1/L IFRM04P1513/S35L IFRM06P1703/S35L IFRM08P1501/S35L IFRM12N17G3/L IFRM12P17G3/L IFRM12P3502/L IFRM12P37G1/S14L ILFK12E9189/I02 ILFK12E9193/I02 IMM2582C OISN-013 25.161.3253.0 25.332.0653.1 25.352.0653.0