## **Conductive Sensors** 2-point level controller Type CL with potentiometer





- **Conductive level controller**
- Sensitivity adjustment from 250  $\Omega$  to 500 K $\Omega$
- For filling or emptying applications
- Low-voltage AC electrodes
- Easy installation on DIN rails or with 11 pin circular plug
- Rated operational voltage: 24 VAC/DC, 115 VAC or 230 VAC
- Output 2 x 8A/250 VAC DPDT relay
- LED indication for: Output ON and Power ON





## **Product Description**

μ-Processor based controller for liquids with a wide sensitivity range (like sewage water, chemicals, salt water etc.).

Max./min. control of charging/ discharging. The sensitivity is adjustable by means of the potentiometer and the rotary switch.

2 x 8A DPDT relay output.

## **Ordering Key**

CLD2EA1CM24

Conductive level  DIN rail or plug mounting  No of inputs  Charge/discharge	
Adjustment potentiometer—	
O utput	
Relay DPDT ————	
Power supply	

### **Type Selection**

Mounting	Relay	Ordering no. Supply: 24 VAC/DC	Ordering no. Supply: 115 VAC	Ordering no. Supply: 230 VAC
DIN-rail	DPDT	CLD2EA1CM24	CLD2EA1C115	CLD2EA1C230
11-p circular plug		CLP2EA1CM24	CLP2EA1C115	CLP2EA1C230

## **Specifications**

Rated operational voltage (U <sub>B</sub> )					
Pin 2 & 10	230	195 to 265 VAC, 45 to 65 Hz			
	115	98 to 132 VAC, 45 to 65 Hz			
Supply class 2	24	19.2 to 28.8 VAC/DC			
Rated insulation voltage		<2.0 kVAC (rms)			
Rated impulse withstand					
voltage		4 kV (1.2/50 μs) (line/neutral)			
Rated operational power					
AC supply		5 VA			
AC/DC supply		5 VA / 5 W			
Delay on operate (t <sub>v</sub> )		< 300 mS			
Outputs					
Rated insulation voltage		250 VAC (rms) (cont./elec.)			
Relay Rating (AgCdO)		μ (micro gap)			
Resistive loads	AC1	8 A / 250 VAC (2500 VA)			
	DC1	1 A / 250 VDC (250 W)			
		or 10 A / 25 VDC (250 W)			
Small induc. Loads	AC15	0,4 A / 250 VAC			
	DC13	0,4 A / 30 VDC			
Mechanical life (typical)		≥ 30 x 10 <sup>6</sup> operations			
		@ 18'000 imp/h			
Electrical life (typical)	AC1	> 250'000 operations			
Level probe supply		Max. 5 VAC			
Level probe current		Max. 2 mA			
Sensitivity		250Ω to 500KΩ			
		Factory settings standard			
		range "S" 100KΩ			
Ranges L (Low sensitivity)	)	250 Ω to 5 KΩ, $C_F^* = 4.7 \text{ nF}$			

Demons C (Chandand consists it )	5 KO to 100 KO O * 0.0 o 5	
Ranges S (Standard sensitivity) Ranges H (High sensitivity)	5 KΩ to 100 KΩ, $C_F^* = 2.2 \text{ nF}$ 50 KΩ to 500 KΩ, $C_F^* = 1.0 \text{ nF}$	
0 (0 )/	<u> </u>	
Dielectric voltage	>2.0 KVAC (rms)	
	(contacts / electronics)	
Rated impulse withstand volt.	4 kV (1.2/50 μS) (contacts / electronics) (IEC 664)	
Operating frequency (f)		
Relay output	0.5 HZ	
Response time		
OFF-ON (ton)	1 s	
ON-OFF (t <sub>off</sub> )	1 s	
Environment		
Overvoltage category	III (IEC 60664)	
Degree of protection	IP 20 (IEC 60529, 60947-1)	
Pollution degree	2 (IEC 60664/60664A,	
	60947-1)	
Temperature		
Operating	-20° to +50°C (-4° to + 122°F)	
Storage	-50° to +85°C (-58° to +185°F)	
Housing material CLP	NORYL PPO, light grey	
CLD	ABS VO, light grey	
Weight		
AC supply	200 g	
AC/DC supply	125 g	
<b>UL Approvals</b> cURus	UL508, UL325, CSA-C22.2 No.247	
CE marking	Yes	

<sup>\*</sup>C<sub>F</sub> = maximum Cable Capacitance



### **Mode of Operation**

#### Connection cable

2, 3, or 4 conductor PVC cable, normally screened. Cable length: max. 100 m. The resistance between the cores and the ground must be at least 500k. Normally, it is recommended to use a screened cable between probe and controller, e.g. where the cable is placed in parallel to the load cables (mains). The screen has to be connected to Y3 (reference).

### Example 1

The diagram shows the level control connected as max. and min. control. The relays react to the low alternating current created when the

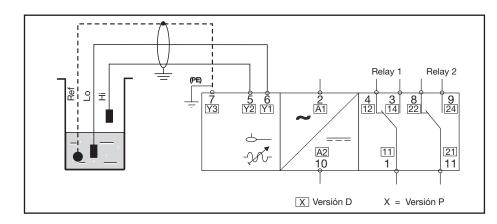
electrodes are in contact with the liquid.

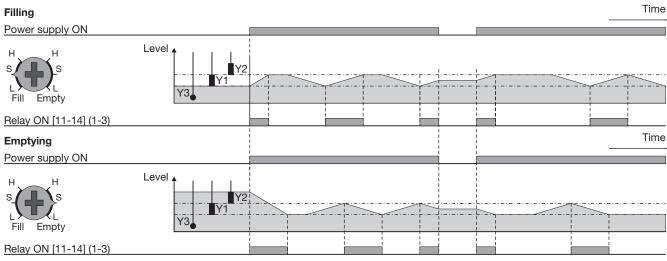
The reference (Ref) must be connected to the container or if the container consists

of a non-conductive material, to an additional electrode. (To be connected to pin Y3). (In the diagram this electrode is shown by the dotted line).

#### NB!

If only one level detection is required - interconnect the two inputs Y1 and Y2.

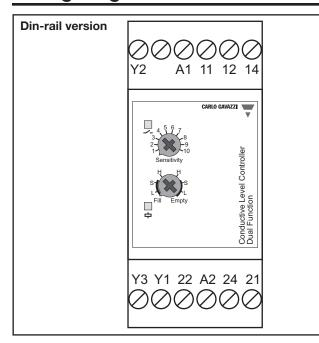


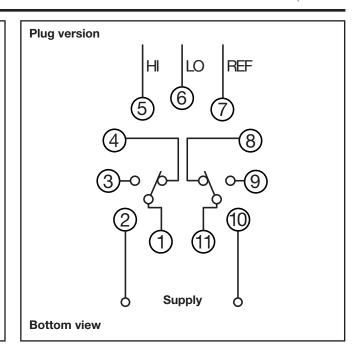


[D-version] (P-version)

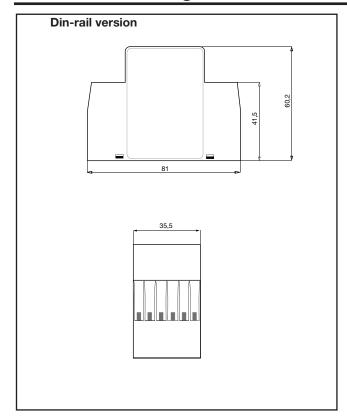


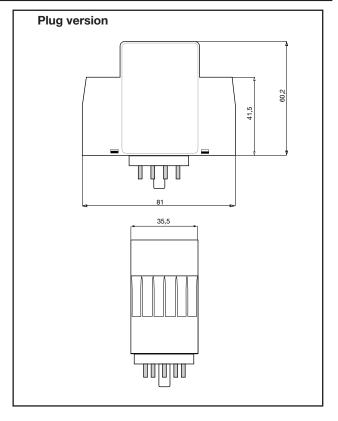
# **Wiring Diagram**





## **Dimension Drawings**





### **Accessories**

- 11 pole circular socket
- Retaining spring

ZPD11 HF

## **Delivery Contents**

- Amplifier
- Packaging: Carton box
- Manual

## **X-ON Electronics**

Largest Supplier of Electrical and Electronic Components

Click to view similar products for Controllers category:

Click to view products by Carlo Gavazzi manufacturer:

Other Similar products are found below:

61FGPN8DAC120 CV500SLK21 70177-1011 F03-03 HAS C F03-31 81550401 FT1A-C12RA-W FT1A-C14SA-B 88981106 H2CAC24A H2CRSAC110B R88A-CRGB003CR-E R88ARR080100S R88A-TK01K DCN1-1 DRT2ID08C DTB4896VRE DTB9696CVE DTB9696LVE E53-AZ01 E53E01 E53E8C E5C4Q40J999FAC120 E5CWLQ1TCAC100240 E5GNQ03PFLKACDC24 B300LKL21 NSCXDC1V3 NSH5-232CW-3M NT20SST122BV1 NV-CN001 OAS-160-N C40PEDRA K31S6 K33-L1B K3MA-F 100-240VAC K3TX-AD31A 89750101 L595020 SRM1-C02 SRS2-1 FT1A-C14SA-S G32X-V2K 26546803 26546805 H7HP-C8D PWRA440A CPM1AETL03CH CV500SLK11 3G2A5B1081 3G2A5IA122