

Rechargeable Lithium-Ion battery pack specification

Type: CL18650-29E4S1P-ST

Date of issue	Date of change	Change number	Remarks
27.07.2019	-	-	-



1. SCOPE

This specification describes the technical parameters and requirements of the rechargeable Lilon battery pack powered by Cellevia Batteries.

2. BATTERY PACK BASIC SPECIFICATION

NO	ITEM	SPECIFICATION	REMARK
1	Туре	CL18650-29E4S1P-ST	
2	Nominal Voltage	14.6 V	
3	Rated Capacity	2750 mAh	0.55 A to 12.0 V discharge
4	Rated Energy	40 Wh	
5	Internal Resistance	<150 mΩ	at 1kHz, typical
6	Cell type	INR18650-29E	4 pcs
7	Cell configuration	4S1P	
8	Dimension	Drawning (see point no. 5)	
9	Weight	195 g ± 2 g	
10	Thermistor NTC		
11	Leads	Wires, 22AWG UL1007/1569	Length: 100 ± 5 mm with plug
12	Plug	Molex 43025-0200	

3. BATTERY PACK STANDARD TESTING CONDITIONS

NO	ITEM	SPECIFICATION		REMARK
1	Charging Voltage	16.8 V ± 0.1 V		
2	Discharge Cut-off Voltage	12.0 V ± 0.1 V		
3 Charging Current		Standard	1375 mA to 16.8 V, end current 55 mA	CC/CV method
3	Charging Current	Fast	2000 mA to 16.8 V, end current 55 mA	not for cyclelife
4 Charging Tir	Charging Time	Standard charge	3 hours	or 0.02C end curr.
		Fast charge	2.75 hours	or 0.02C end curr.
		Continous	2000 mA	Limited by BSU
5 Disc	Discharging Current	Non continous	3000 mA	Limited by BSU see point no. 4.2
	Temperature Range (pack surface temp.)	Charge	0 ~ +45°C	
6		Discharge	-20 ~ +60°C	
	(paon ouridoo temp.)	Storage	-10 ~ +25°C	1 year



4. BATTERY SAFETY UNIT SPECIFICATION

4.1. BASIC PARAMETERS

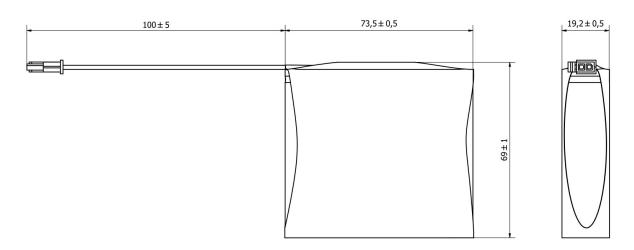
110	177.4			T) (D) 0 4 1	14437		DEMA DICO
NO	ITEM		MIN	TYPICAL	MAX	UNIT	REMARKS
1 Over charge	Cut off	4.225	4.25	4.275	V/cell	0.5 – 1.5 s	
	detection voltage	Release	4.0	4.05	4.1	V/cell	
2	Over discharge	Cut off	2.9	3.0	3.1	V/cell	50 - 150ms
detection voltage	Release	3.1	3.2	3.3	V/cell		
Discharge Over	Cut-off	4.0	5.0	6.0	Α	5 – 20 ms	
3	Discharge Over current detection current	Release				-	Cut load, Auto recovery or charging activation
		Delay time	200	300	500	us	
4 Short-circuit protection		Release				-	Cut load or charging activation
5 Ter	Tomporature range	Operating	-40		80	°C	
	Temperature range	Storage	-55		125	°C	
6	Resistance		20	40	60	mΩ	
7	Consumption current				50	uA	

4.2. ADDITIONAL PARAMETERS

NO	ITEM	PARAMETER	REMARK
1	Max continuous current	2 A	Charge/discharge
2	Current limit	3 A	t < 5 s


5. OUTLINE DRAWNING

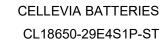


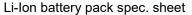


6. PICTURE

















Nominal voltage 14.60 V Rated capacity Rated energy Charge temp.

2750 mAh 40 Wh 0 to 40°C

Max charge voltage 16.8 V
Max charge current 2.0 A
Max discharge current 2.0 A
Discharge temperature -20 to 60 °C

SAFETY NOTES
Do not throw. Do not hit. Do not disassemble. Do not immerse in liquid. Do not short-circuit. Do not heat and burn. Observe the conditions of use. Production date:19W29

7. CAUTION IN USE

To ensure proper use of the battery please read the manual carefully before using it.

7.1. HAZARD WARNINGS

- Do not expose to, dispose of the battery in fire,
- Do not put the battery in a charger or equipment with wrong terminals connected,
- Avoid shorting the battery,
- Avoid excessive physical shock or vibration,
- Do not disassemble or deform the battery,
- Do not immerse in water.
- Do not use the battery mixed with other different make, type or model batteries
- Keep out of the reach of children

7.2. CHARGE AND DISCHARGE

- Battery must be charged in appropriate charger only,
- Never use a modified or damaged charger,
- Do not leave battery in charger over 24 hours

7.3. **STORAGE**

- Store the battery in a cool, dry and well-ventilated area,
- Store the battery in a 30% 50% SOC,
- The batteries shall be charged every 6 months during storage

7.4. **DISPOSAL**

Regulations vary for different countries. Dispose of in accordance with local Regulation.

X-ON Electronics

Largest Supplier of Electrical and Electronic Components

Click to view similar products for Battery Packs category:

Click to view products by Cellevia manufacturer:

Other Similar products are found below:

2280309-1 R101-B 4114 210 501 4120 210 501 4600 726 406 4610 726 406 312G-U1 55615703012 3LR12 4103 210 392 4103 210 394 4223 210 501 4606 726 406 4607 726 406 ZA13 LR03/AAA/MN2400(K4) LR03 MAXELL S4 LR1130 MAXELL B10 LR14-MN1400-C K2 LR1/910A LR41 MAXELL B10 LR43 LR43 MAXELL B10 LR6 MAXELL S4 11012 E23A E90 625302 625304 637871 638006 6LF22/9V/MN1604(K1)C&B 6LF22/9V/MN1604 PLUS 6LR61 SR626SW MAXELL SR920SW MAXELL 7K67 J 55615303059 GP14A S2 GP15E GP1604GLF-2UE1 GP 1604 ULTRA PLUS 23733 10 ET 675 ET 11A B5 A544 A76-U10