

## JIANGSU CHANGJING ELECTRONICS TECHNOLOGY CO., LTD.

## **AD-DTC143X Series Digital Transistor (Built-In Resistors)**

# AD-DTC143XM/DTC143XE/DTC143XUA/DTC143XKA /DTC143XCA/DTC143XSA Digital transistor (NPN)

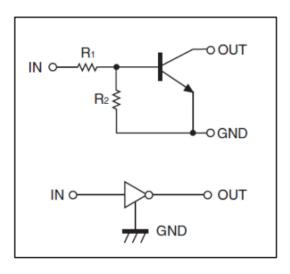
#### **FEATURES**

- Built-in bias resistors enable the configuration of an inverter circuit without connecting external input resistors (see equivalent circuit)
- The bias resistors consist of thin-film resistors with complete isolation to allow negative biasing of the input. They also have the advantage of almost completely eliminating parasitic effects.
- Only the on/off conditions need to be set for operation, making device design easier
- AEC-Q101 qualified

#### **PIN CONNECTIONS**

AD-DTC143XM	SOT-723	AD-DTC143XE	SOT-523
	1. IN 2. GND 3. OUT		1. IN 2. GND 3. OUT
AD-DTC143XUA	SOT-323	AD-DTC143XKA	SOT-23-3L
1 2	1. IN 2. GND 3. OUT	1 2	1. IN 2. GND 3. OUT
AD-DTC143XCA 3	SOT-23	AD-DTC143XSA	TO-92S
1 2	1.IN 2.GND 3.OUT	1 2 3	1. GND 2. OUT 3. IN

## **EQUIVALENT CIRCUIT**



## **ORDERING INFORMATION**

Part number	Marking	Package	Packing method	Pack quantity
AD-DTC143XM	<del>4</del> 3	SOT-723	Reel	8000pcs/reel
AD-DTC143XE	<del>4</del> 3	SOT-523	Reel	3000pcs/reel
AD-DTC143XUA	<del>4</del> 3	SOT-323	Reel	3000pcs/reel
AD-DTC143XKA	<del>4</del> 3	SOT-23-3L	Reel	3000pcs/reel
AD-DTC143XCA	<del>4</del> 3	SOT-23	Reel	3000pcs/reel
AD-DTC143XSA	C143 X XXX <sup>1)</sup>	TO-92S	Bulk	1000pcs/bag
AD-DTC143XSA-TA	C143 XXXX <sup>1)</sup>	TO-92S	Таре	3000pcs/box

<sup>1)</sup> XXX = Date code

## MAXIMUM RATINGS ( $T_j = 25^{\circ}C$ unless otherwise specified)

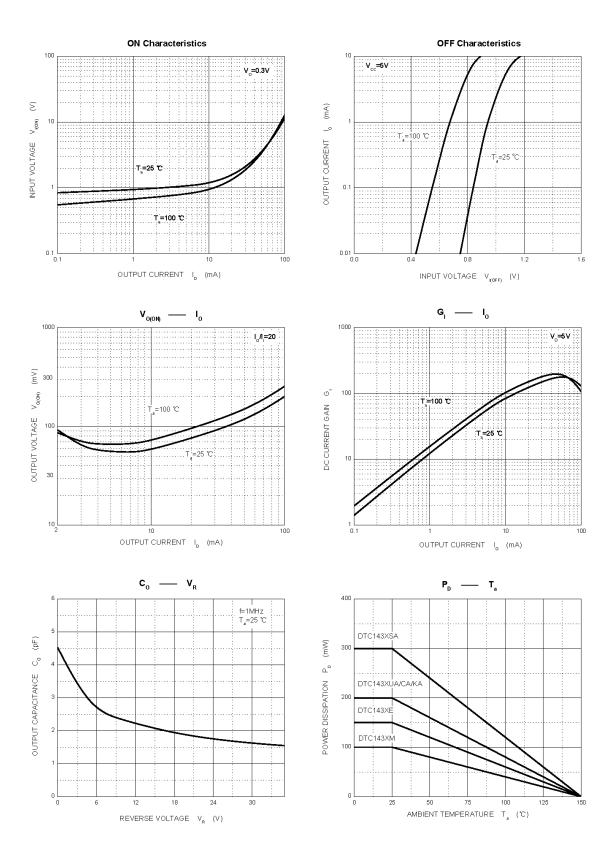
Parameter	Symbol	Value(DTC14X)						Unit
		М	Е	UA	CA	KA	SA	
Supply voltage	Vcc	50						V
Input voltage	V <sub>IN</sub>		-7 ~ 20					V
Output current	lo 1)	100						mA
Maximum power dissipation	P <sub>D</sub> 1)	100	150	200	200	200	300	mW
Operating junction and storage temperature range	T <sub>j</sub> , T <sub>stg</sub>	-55 ~ 150						°C

## **ELECTRICAL CHARACTERISTICS (Tj = 25°C unless otherwise specified)**

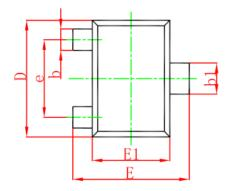
Parameter	Symbol	Test condition	Min	Тур	Max	Unit
Input voltage	$V_{I(off)}$	V <sub>CC</sub> = 5V, I <sub>O</sub> = 100μA	0.3	-	-	V
Input voltage	V <sub>I(on)</sub>	Vo = 0.3V, Io = 20mA	-	-	2.5	V
Output voltage	V <sub>O(on)</sub>	I <sub>O</sub> /I <sub>I</sub> = 10mA/0. 5mA	-	0.1	0.3	V
Input current	l <sub>l</sub>	V <sub>I</sub> = 5V	-	-	1.8	mA
Output current	I <sub>O(off)</sub>	V <sub>CC</sub> = 50V, V <sub>I</sub> = 0V	-	-	0.5	μΑ
DC current gain	Gı	Vo = 5V, Io = 10mA	30	-	-	-
Input resistance	R <sub>1</sub>	-	3.29	4.7	6.11	<b>k</b> Ω
Resistance ratio	R <sub>2</sub> /R <sub>1</sub>	-	1.7	2.1	2.6	-
Transition frequency	f⊤	Vo = 10V, Io = 5mA, f = 100MHz	-	250	-	MHz

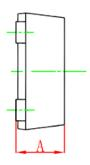
<sup>1)</sup> Maximum allowed temperature  $T_j = 25$ °C.

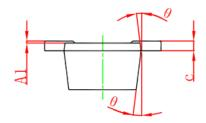
#### TYPICAL CHARACTERISTICS



## **SOT-723 PACKAGE OUTLINE DIMENSIONS**

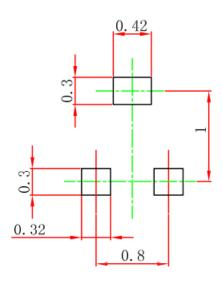






Symbol	Dimensions	In Millimeters	Dimensions In Inches			
Symbol	Min.	Max.	Min.	Max.		
Α	0.430	0.500	0.017	0.020		
A1	0.000	0.050	0.000	0.002		
b	0.170	0.270	0.007	0.011		
b1	0.270	0.370	0.011	0.015		
С	0.080	0.150	0.003	0.006		
D	1.150	1.250	0.045	0.049		
E	1.150	1.250	0.045	0.049		
E1	0.750	0.850	0.030	0.033		
е	0.800	OTYP.	0.031TYP.			
θ	7° F	REF.	7° F	REF.		

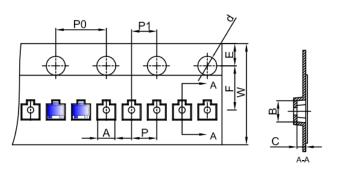
## **SOT-723 SUGGESTED PAD LAYOUT**



- 1. Controlling dimension in millimeters.
- 2. General tolerance: ±0.05mm.
- 3. The pad layout is for reference purpose only.

#### **SOT-723 TAPE AND REEL**

## SOT-723 Embossed Carrier Tape

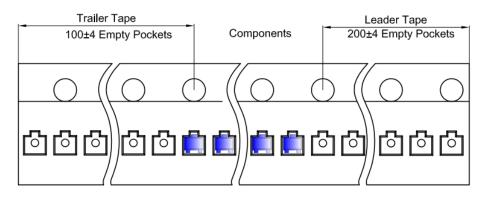


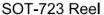
#### Packaging Description:

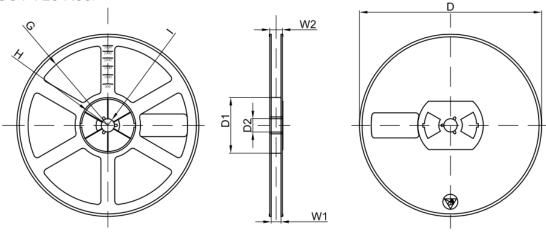
SOT-723 parts are shipped in tape. The carrier tape is made from a dissipative (carbon filled) polycarbonate resin. The cover tape is a multilayer film (Heat Activated Adhesive in nature) primarily composed of polyester film, adhesive layer, sealant, and anti-static sprayed agent. These reeled parts in standard option are shipped with 8,000 units per 7" or 17.8cm diameter reel. The reels are clear in color and is made of polystyrene plastic (anti-static coated).

	Dimensions are in millimeter										
Pkg type	Α	В	С	d	E	F	P0	Р	P1	W	
SOT-723	1.33	1.45	0.61	Ø1.50	1.75	3.50	4.00	2.00	2.00	8.00	

## SOT-723 Tape Leader and Trailer



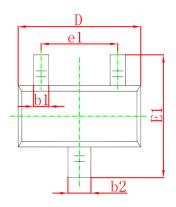


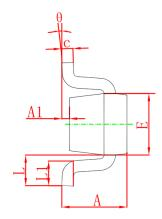


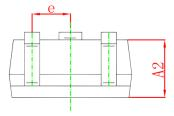
	Dimensions are in millimeter										
Reel Option	Reel Option         D         D1         D2         G         H         I         W1         W2										
7"Dla	Ø178.00	54.40	13.00	R78.00	R25.60	R6.50	9.50	12.30			

REEL	Reel Size	Вох	Box Size(mm)	Carton	Carton Size(mm)	G.W.(kg)
8000 pcs	7 inch	120,000 pcs	203×203×195	480,000 pcs	438×438×220	

## **SOT-523 PACKAGE OUTLINE DIMENSIONS**

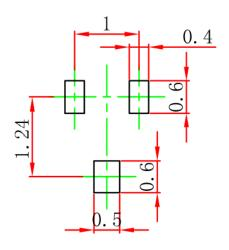






Cumbal	Dimensions	In Millimeters	Dimension	s In Inches	
Symbol	Min.	Max.	Min.	Max.	
Α	0.700	0.900	0.028	0.035	
A1	0.000	0.100	0.000	0.004	
A2	0.700	0.800	0.028	0.031	
b1	0.150	0.250	0.006	0.010	
b2	0.250	0.350	0.010	0.014	
С	0.100	0.200	0.004	0.008	
D	1.500	1.700	0.059	0.067	
E	0.700	0.900	0.028	0.035	
E1	1.450	1.750	0.057	0.069	
е	0.500	TYP.	0.020	TYP.	
e1	0.900	1.100	0.035	0.043	
L	0.400	REF.	0.016 REF.		
L1	0.260	0.460	0.010	0.018	
θ	0°	8°	0°	8°	

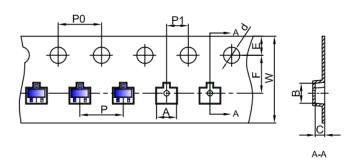
## **SOT-523 SUGGESTED PAD LAYOUT**



- 1. Controlling dimension in millimeters.
- 2. General tolerance: ±0.05mm.
- 3. The pad layout is for reference purpose only.

#### **SOT-523 TAPE AND REEL**

#### SOT-523 Embossed Carrier Tape

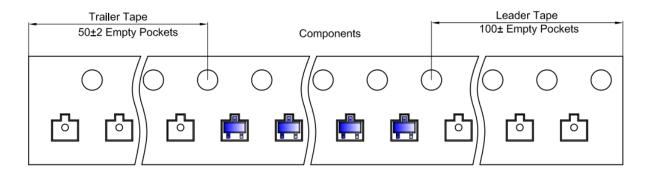


#### Packaging Description:

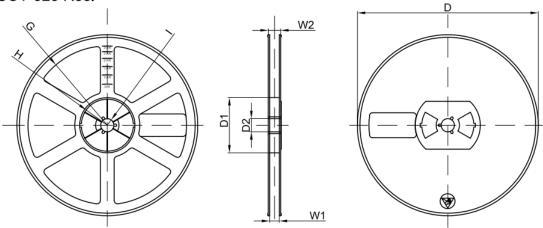
SOT-523 parts are shipped in tape. The carrier tape is made from a dissipative (carbon filled) polycarbonate resin. The cover tape is a multilayer film (Heat Activated Adhesive in nature) primarily composed of polyester film, adhesive layer, sealant, and anti-static sprayed agent. These reeled parts in standard option are shipped with 3,000 units per 7" or 17.8cm diameter reel. The reels are clear in color and is made of polystyrene plastic (anti-static coated).

	Dimensions are in millimeter										
Pkg type	Α	В	С	d	E	F	P0	Р	P1	W	
SOT-523	1.85	1.85	0.875	Ø1.50	1.75	3.50	4.00	4.00	2.00	8.00	

#### SOT-523 Tape Leader and Trailer



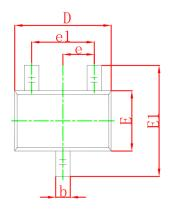


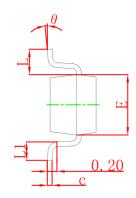


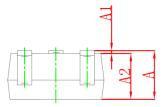
	Dimensions are in millimeter										
Reel Option	D	D1	D2	G	Н	I	W1	W2			
7"Dia	Ø178.00	54.40	13.00	R78.00	R25.60	R6.50	9.50	12.30			

REEL	Reel Size	Вох	Box Size(mm)	Carton	Carton Size(mm)	G.W.(kg)
3000 pcs	7 inch	45,000 pcs	203×203×195	180,000 pcs	438×438×220	

## **SOT-323 PACKAGE OUTLINE DIMENSIONS**

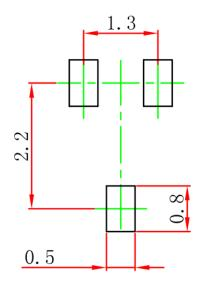






Cumbal	Dimensions	In Millimeters	Dimension	s In Inches
Symbol	Min	Max	Min	Max
Α	0.900	1.100	0.035	0.043
A1	0.000	0.100	0.000	0.004
A2	0.900	1.000	0.035	0.039
b	0.200	0.400	0.008	0.016
С	0.080	0.150	0.003	0.006
D	2.000	2.200	0.079	0.087
Е	1.150	1.350	0.045	0.053
E1	2.150	2.450	0.085	0.096
е	0.650	) TYP	0.026	6 TYP
e1	1.200	1.400	0.047	0.055
L	0.525	REF	0.021	1 REF
L1	0.260	0.460	0.010	0.018
θ	0°	8°	0°	8°

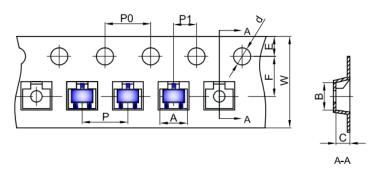
## **SOT-323 SUGGESTED PAD LAYOUT**



- 1. Controlling dimension in millimeters.
- 2. General tolerance: ±0.05mm.
- 3. The pad layout is for reference purpose only.

#### **SOT-323 TAPE AND REEL**

#### SOT-323 Embossed Carrier Tape

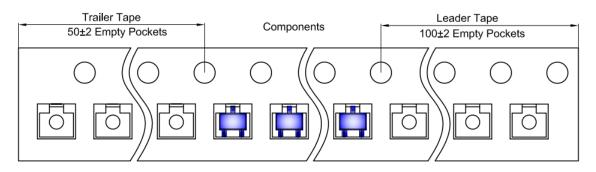


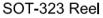
#### Packaging Description:

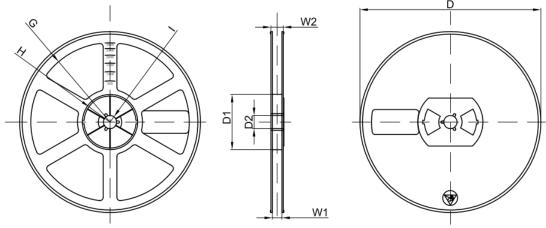
SOT-323 parts are shipped in tape. The carrier tape is made from a dissipative (carbon filled) polycarbonate resin. The cover tape is a multilayer film (Heat Activated Adhesive in nature) primarily composed of polyester film, adhesive layer, sealant, and anti-static sprayed agent. These reeled parts in standard option are shipped with 3,000 units per 7" or 17.8cm diameter reel. The reels are clear in color and is made of polystyrene plastic (anti-static coated).

Dimensions are in millimeter											
Pkg type A B C d E F P0 P P1 W											
SOT-323	2.25	2.55	1.19	Ø1.55	1.75	3.50	4.00	4.00	2.00	8.00	

## SOT-323 Tape Leader and Trailer



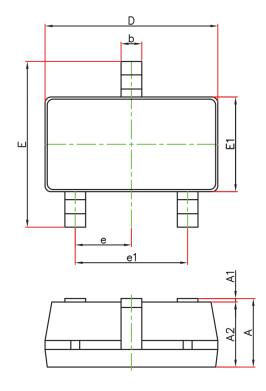


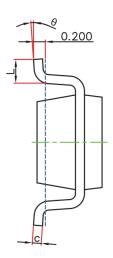


	Dimensions are in millimeter											
Reel Option	D	D1	D2	G	Н	I	W1	W2				
7"Dia	Ø178.00	54.40	13.00	R78.00	R25.60	R6.50	9.50	12.30				

REEL	Reel Size	Box	Box Size(mm)	Carton	Carton Size(mm)	G.W.(kg)
3000 pcs	7 inch	45,000 pcs	203×203×195	180,000 pcs	438×438×220	

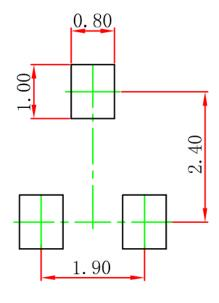
## **SOT-23-3L PACKAGE OUTLINE DIMENSIONS**





Symbol	Dimensions In	n Millimeters	Dimension	s In Inches
Symbol	Min.	Max.	Min.	Max.
Α	1.050	1.250	0.041	0.049
A1	0.000	0.100	0.000	0.004
A2	1.050	1.150	0.041	0.045
b	0.300	0.500	0.012	0.020
С	0.100	0.200	0.004	0.008
D	2.820	3.020	0.111	0.119
E1	1.500	1.700	0.059	0.067
E	2.650	2.950	0.104	0.116
е	0.950(	BSC)	0.037(	(BSC)
e1	1.800	2.000	0.071	0.079
L	0.300	0.600	0.012	0.024
θ	0°	8°	0°	8°

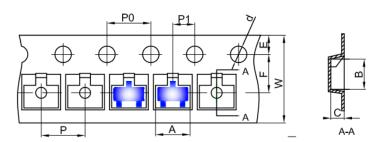
## **SOT-23-3L SUGGESTED PAD LAYOUT**



- 1. Controlling dimension in millimeters.
- 2. General tolerance: ±0.05mm.
- 3. The pad layout is for reference purpose only.

#### **SOT-23-3L TAPE AND REEL**

## SOT-23-3L Embossed Carrier Tape

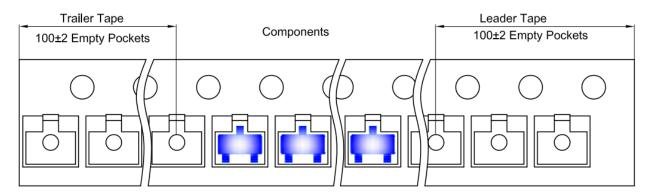


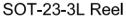
#### Packaging Description:

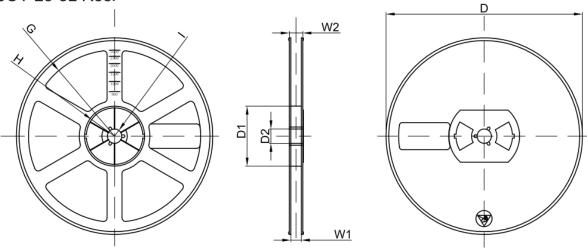
SOT-23-3L parts are shipped in tape. The carrier tape is made from a dissipative (carbon filled) polycarbonate resin. The cover tape is a multilayer film (Heat Activated Adhesive in nature) primarily composed of polyester film, adhesive layer, sealant, and anti-static sprayed agent. These reeled parts in standard option are shipped with 3,000 units per 7" or 18.0cm diameter reel. The reels are clear in color and is made of polystyrene plastic (anti-static coated).

	Dimensions are in millimeter									
Pkg type	Pkg type A B C d E F P0 P P1 W									
SOT-23-3L	3.18	3.28	1.32	Ø1.50	1.75	3.50	4.00	4.00	2.00	8.00

## SOT-23-3L Tape Leader and Trailer



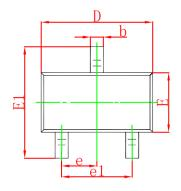


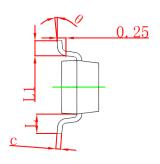


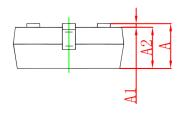
	Dimensions are in millimeter										
Reel Option	Reel Option         D         D1         D2         G         H         I         W1         W2										
7"Dia	Ø180.00	60.00	13.00	R78.00	R25.60	R6.50	9.50	13.10			

REEL	Reel Size	Box	Box Size(mm)	Carton	Carton Size(mm)	G.W.(kg)
3000 pcs	7 inch	30,000 pcs	203×203×195	120,000 pcs	438×438×220	

## **SOT-23 PACKAGE OUTLINE DIMENSIONS**

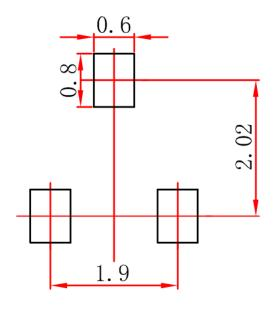






Cumbal	Dimensions	In Millimeters	Dimension	s In Inches
Symbol	Min	Max	Min	Max
Α	0.900	1.150	0.035	0.045
A1	0.000	0.100	0.000	0.004
A2	0.900	1.050	0.035	0.041
b	0.300	0.500	0.012	0.020
С	0.080	0.150	0.003	0.006
D	2.800	3.000	0.110	0.118
E	1.200	1.400	0.047	0.055
E1	2.250	2.550	0.089	0.100
е	0.950	) TYP	0.03	7 TYP
e1	1.800	2.000	0.071	0.079
L	0.550	0.550 REF		REF
L1	0.300	0.500	0.012	0.020
θ	0°	8°	0°	8°

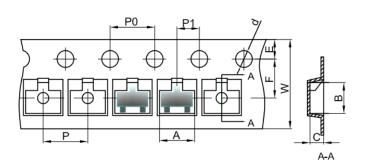
## **SOT-23 SUGGESTED PAD LAYOUT**



- 1. Controlling dimension in millimeters.
- 2. General tolerance: ±0.05mm.
- 3. The pad layout is for reference purpose only.

#### **SOT-23 TAPE AND REEL**

## SOT-23 Embossed Carrier Tape

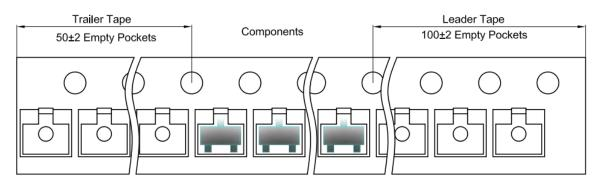


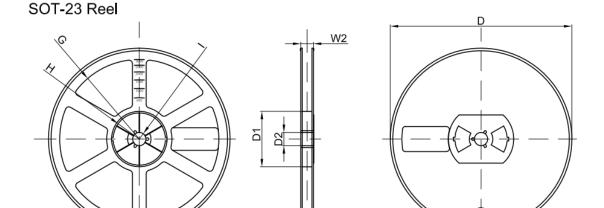
#### Packaging Description:

SOT-23 parts are shipped in tape. The carrier tape is made from a dissipative (carbon filled) polycarbonate resin. The cover tape is a multilayer film (Heat Activated Adhesive in nature) primarily composed of polyester film, adhesive layer, sealant, and anti-static sprayed agent. These reeled parts in standard option are shipped with 3,000 units per 7" or 17.8cm diameter reel. The reels are clear in color and is made of polystyrene plastic (anti-static coated).

	Dimensions are in millimeter										
Pkg type	Α	В	С	d	E	F	P0	Р	P1	W	
SOT-23	3.15	2.77	1.22	Ø1.50	1.75	3.50	4.00	4.00	2.00	8.00	

#### SOT-23 Tape Leader and Trailer



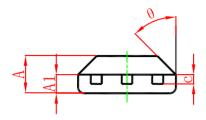


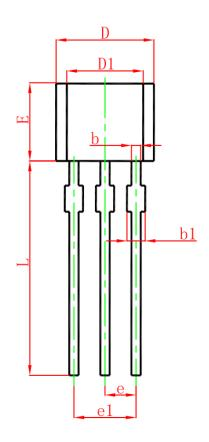
	Dimensions are in millimeter											
Reel Option	Reel Option         D         D1         D2         G         H         I         W1         W2											
7"Dia	Ø178.00	54.40	13.00	R78.00	R25.60	R6.50	9.50	12.30				

W1

REEL	Reel Size	Box	Box Size(mm)	Carton	Carton Size(mm)	G.W.(kg)
3000 pcs	7 inch	45,000 pcs	203×203×195	180,000 pcs	438×438×220	

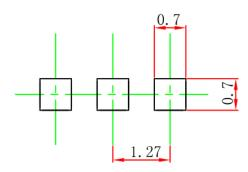
## **TO-92S PACKAGE OUTLINE DIMENSIONS**





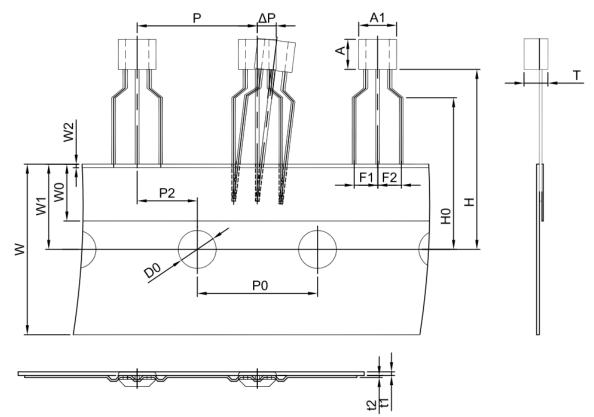
Symbol	Dimensions	In Millimeters	Dimensions In Inches		
	Min.	Max.	Min.	Max.	
Α	1.420	1.620	0.056	0.064	
A1	0.660	0.860	0.026	0.034	
b	0.330	0.480	0.013	0.019	
b1	0.400	0.510	0.016	0.020	
С	0.330	0.510	0.013	0.020	
D	3.900	4.100	0.154	0.161	
D1	2.280	2.680	0.090	0.106	
Е	3.050	3.250	0.120	0.128	
е	1.270 TYP.		0.050 TYP.		
e1	2.440	2.640	0.096	0.104	
L	15.100	15.500	0.594	0.610	
θ	45°	TYP.	45° TYP.		

## **TO-92S SUGGESTED PAD LAYOUT**

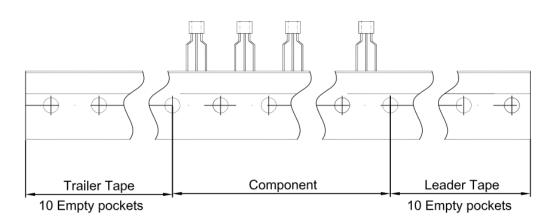


- 1. Controlling dimension in millimeters.
- 2. General tolerance: ±0.05mm.
- 3. The pad layout is for reference purpose only.

## **TO-92S PACKAGE TAPING DIMENSION**



Dimiensions are in millimeter								
A1	Α	Т	Р	P0	P2	F1	F2	W
4.0	3.15	1.52	12.7	12.7	6.35	2.5	2.5	18.0
W0	W1	W2	Н	H0	D0	t1	t2	ΔΡ
6.0	9.0	1.0	19.0	16.0	4.0	0.4	0.2	0



Package	Box	Box Size(mm)	Carton	Carton Size(mm)
TO-92S	3000 pcs	333×162×43	30,000 pcs	350×340×250

#### **PUBLISHED BY**

JIANGSU CHANGJING ELECTRONICS TECHNOLOGY CO., LTD.

13th Floor, C Block, Tengfei Building, Yan Chuang Yuan, Nanjing Jiangbei New Area, China

#### **LEGAL DISCLAIMER**

The information given in this document shall in no event be regarded as a guarantee of conditions or characteristics. With respect to any examples, hints or typical values stated herein and/or any information regarding the application of the device, JSCJ hereby disclaims any and all warranties and liabilities of any kind, including without limitation, warranties of non-infringement of intellectual property rights of any third party.

In addition, any information given in this document is subject to customer's compliance with its obligations stated in this document and any applicable legal requirements, norms and standards concerning customer's products and any use of the product of JSCJ in customer's applications.

The data contained in this document is exclusively intended for technically trained staff. It is the responsibility of customer's technical departments to evaluate the suitability of the product for the intended application and the completeness of the product information given in this document with respect to such application.

#### **INFORMATION**

For further information on technology, delivery terms and conditions as well as prices, please contact your nearest JSCJ office (<a href="https://www.jscj-elec.com">www.jscj-elec.com</a>).

#### **WARNINGS**

Due to technical requirements, products may contain dangerous substances. For information on the types in question, please contact your nearest JSCJ office.

Except as otherwise explicitly approved by JSCJ in a written document signed by authorized representatives of JSCJ, JSCJ's products may not be used in any applications where a failure of the product or any consequences of the use thereof can reasonably be expected to result in personal injury.

## **X-ON Electronics**

Largest Supplier of Electrical and Electronic Components

Click to view similar products for Bipolar Transistors - Pre-Biased category:

Click to view products by Changjing Electronics Technology manufacturer:

Other Similar products are found below:

RN1607(TE85L,F) DRC9A14E0L DTA124GKAT146 DTA144WETL DTA144WKAT146 DTC113EETIG DTC115TETL

DTC115TKAT146 DTC144VUAT106 MUN5241T1G BCR158WH6327XTSA1 NSBA114TDP6T5G SMUN5330DW1T1G

SSVMUN5312DW1T2G RN1303(TE85L,F) RN1306(TE85L,F) RN4605(TE85L,F) TTEPROTOTYPE79 UMC3NTR EMH15T2R

SMUN2214T3G SMUN5113DW1T1G SMUN5335DW1T1G NSBC143ZPDP6T5G NSVMUN5113DW1T3G SMUN5230DW1T1G

SMUN2214T1G FMA7AT148 DTC123TKAT146 DTC114EUA-TP NSVDTA114EETIG SMUN5237DW1T1G SMUN5213DW1T1G

SMUN5114DW1T1G SMUN2111T1G DTC124ECA-TP DTC123TM3T5G DTA114ECA-TP DTA113EM3T5G DTC113EM3T5G

NSVMUN5135DW1T1G NSVMUN2237T1G NSVDTC143ZM3T5G SMUN5335DW1T2G SMUN5216DW1T1G NSVMUN5316DW1T1G

NSVMUN5215DW1T1G NSVMUN5213DW1T3G NSVMUN2112T1G NSVIMD10AMT1G