

产品规格书

SPECIFICATIONS FOR PRODUCT

产品类型	TYPE	:	Quartz Crystal
产品规格	SPEC	:	32.768KHz/1610/7PF/20PPM
产品型号	P/N	:	CJK09-327680720B20
日期	DATE	:	2021/05/06

核准及签名			部プ
R&D APPR. S	IGNATURED		DEPT.
拟制	审核	批准	频率器件事业部
ISSUE	CHECK	APPROVAL	
	Abbey 2021/05/06	Ken	

江 苏 长 晶 科 技 有 限 公 司 JIANGSU CHANGJING ELECTRONICS TECHNOLOGY CO., LTD 地址:中国江苏省南京江北新区产业技术研创园江淼路88号腾飞大厦C座13楼 Add: 13Th Floor, C Block, Tengfei Building, No. 88 Jiangmiao Rd. Pukou District, Nanjing City, Jiangsu Province, China JIANGSU CHANGJING ELECTRONICS TECHNOLOGY CO., LTD



SMD1610 Quartz Crystal

CJK09-327680720B20

[1] The maximum rating

Item		Symbol	Rating	Note
1	Storage temperature range	T_stg	-55 ~ +125	
2	Maximum drive level	DL max.	0.5 µW max.	

[2] Recommended Operating Condition

Item		Symbol	Rating	Note
1	Operating temperature range	T_use	-40 ~ +85	
2	Drive level	DL	0.1 µW typ.	

[3] Electrical-Characteristics

Measurement temperature :25 \pm 2

	Item	Symbol	Specifications	Conditions
1	Nominal frequency	f_nom	32.768 kHz	
2	Frequency tolerance	f_tol	\pm 20 × 10 ⁻⁶	
3	Load capacitance	CL	7pF	
4	Motional resistance	R ₁	90 k max.	Measured with ATI 4192A Impedance analyzer OSC LEVEL = 0.1V
5	Motional capacitance	C ₁	2.3 fF typ.	
6	Shunt capacitance	C ₀	1.3 pF typ.	Measured with ATI 4192A Impedance analyzer OSC LEVEL = 0.1V
7	Turnover temperature	Ti	25 ± 5	Measure this coefficient at 3 points of 10 、25 、40 using
8	Parabolic coefficient	В	$(-3 \pm 1) \times 10^{-8}/^{2}$	C-MOS circuit
9	Frequency aging	f_age	\pm 3 × 10 ⁻⁶ /year	25 ± 3 、First year
10	Insulation resistance	IR	500 M min.	Measured with ATI 4329A Insulation Resistance Meter Apply DC100V

1

[4] Environment and Mechanical characteristics

	Item	Specifications	Conditions		
1	High temperature storage 1	$f/f_0 = \pm 10 \times 10^{-6}$	After storage under 85 for 1000 hours,	*1	
			measure at room temperature.	*3	
	High temperature storage 2	$f/f_0 = \pm 15 \times 10^{-6}$	After storage under 125 for 1000 hours,	*1	
			measure at room temperature.	*3	
2	Low temperature storage	$f/f_0 = \pm 10 \times 10^{-6}$	After storage under -55 for 1000 hours,	*1	
			measure at room temperature.	*3	
3	High temperature and	$f/f_0 = \pm 10 \times 10^{-6}$	After storage under +85 ± 2 ,	*1	
	high humidity storage		85 % RH for 1000h, measure at room	*3	
			temperature.		
4	Thermal shock resistance	$f/f_0 = \pm 10 \times 10^{-6}$	Measure at room temperature after	*1	
		100 cycles.		*3	
			-55 +125 for 30 minutes.		
5	Mechanical shock resistance	$f/f_0 = \pm 10 \times 10^{-6}$	Measure after 100g-dummy(SII Standard) drop from 1500mm height on the concrete 3directions 10times.		
6	Vibration resistance	$f/f_0 = \pm 10 \times 10^{-6}$	Amplitude 1.5mm and 10 ~ 500Hz with	*2	
			cycle time 15 minutes in 3 direction		
			(X,Y,and Z axis) each for 2 h.		
7	IR Reflow	$f/f_0 = \pm 10 \times 10^{-6}$	Measure after 2 time reflow under		
			reflow profile specified in page 10		
8	Shear strength	No peeling-off	Pressuring force $10N \times 10 \pm 1sec$.	*2	
			according to IEC60068-2-21		
9	Peel strength	No peeling-off	Pressuring force $10N \times 10 \pm 1sec$.	*2	
			according to IEC60068-2-21		
10	Bending test	No peeling-off	Bending: 3mm × 5 ± 1sec.	*2	
			Thickness of the testing board: 1mm		

Note:

- 1. Each test shall be done independently. (not in series tests)
- *1: Measure after 24 hours left at room temperature.
 *2: Measure after 2 hours left at room temperature.
- 4. *3: Pre conditions
 - (1) IR Reflow : 2 times

(2) Initial values shall be measured after 24 hours at room temperature.

5. Shift in series resistance after the above tests shall be less than $\pm 20\%$ or less than $\pm 15k$.

In case of resistance to IR reflow, shift in series resistance after the above tests shall be less than ±30% or ±20k .

In case of resistance to high temperature storage(±125 for 1000 hours), shift in series resistance after the above tests shall be less than $\pm 40\%$ or $\pm 30k$

[5] Precautions

(1) Recommended mounting conditions
 Reflow profile
 As per reflow profile shown in page 10.
 Manual soldering
 350 max. for 4 sec. Max.

(2) Cleaning

The crystal resonator may be destroyed by ultrasonic cleaning. We don't guarantee the quality of the product with that cleaning method because such conditions as type of the washing machine, power, time,position in the bath, etc. can not be specified. Please confirm ultrasonic cleaning is not giving any damage to the product before use when that cleaning method must be used.

[6] Outgoing inspection standard

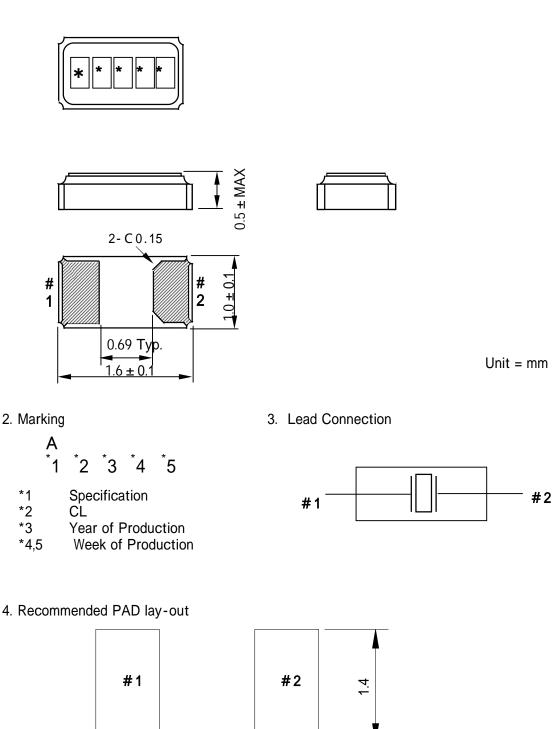
• The outgoing inspection shall be conducted as per the following standard.

• The sampling shall be performed according to the ANSI/ASQC Z1.4-1996.

NO	Item	Sampling level	AQL(%)
1	Frequency tolerance		1.0
2	Equivalent series resistance		1.0
3	Outer appearance		1.5
4	Others characteristics	Periodical quality	inspection

[7] Dimensions and marking layout

1. Out Line Drawing



Unit = mm

Materials :

Case: Alumina ceramics, Ni-plated, Au-plated Lead : Kovar material, Ni-plated

0.8

0.7

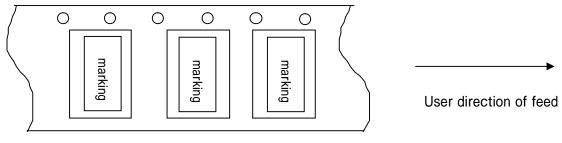
0.7

[8] Taping specification

1 . Drawing of tape dimensions

Carrier tape	: Refer to page 8.
Taping reel	: Refer to page 9.

- 2. Material
 - Carrier tape : PC black conductive Taping reel : PS conductive
- 3. Taping method
 - (1) Taping shall be placed in tapes in such manner as to assure that marking of the components is visible as per Fig.1



<u>Fig. 1</u>

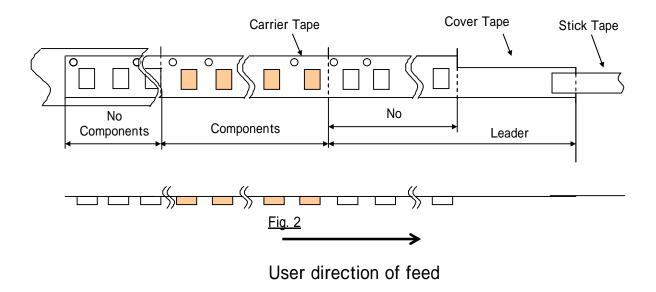
(2) Reel

On the side of reel there shall be more than 40 blocks of "No components". The beginning of Carrier Tape shall be bent vertically and hooked on groove of reel.

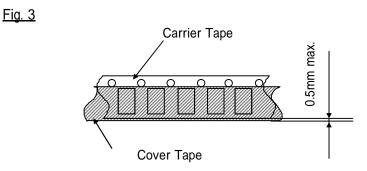
(3) Leader

On the side of leader, there shall be more than 40 blocks of "No components" The length of Leader shall be over 400 mm.

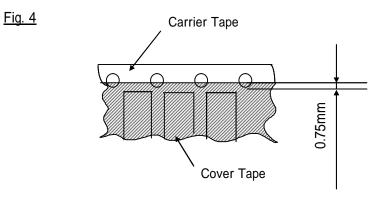
The Length of Stick Tape for Cover Tape shall be about 100 mm and Stick Tape shall never be detached.



(4) Gap between Carrier Tape and Cover Tape Cover Tape protrudes from Carrier Tape by 0.5mm max.

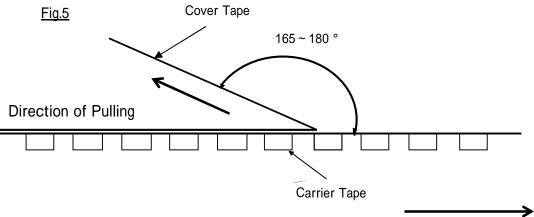


Holes of Carrier Tape are covered with Cover Tape by 0.75mm max.



(5) Peel strength

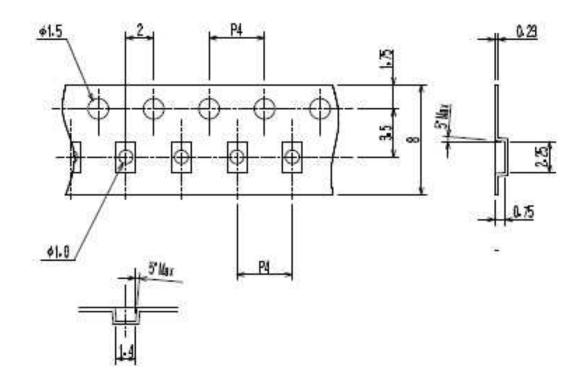
The method of testing is done as shown below. The value of force is at the beginning of desealing. The Cover Tape peel forth shall be $0.1 \sim 1.3$ N at a peel speed of 300 ± 10 mm/min.



Direction of Moving

Carrier tape

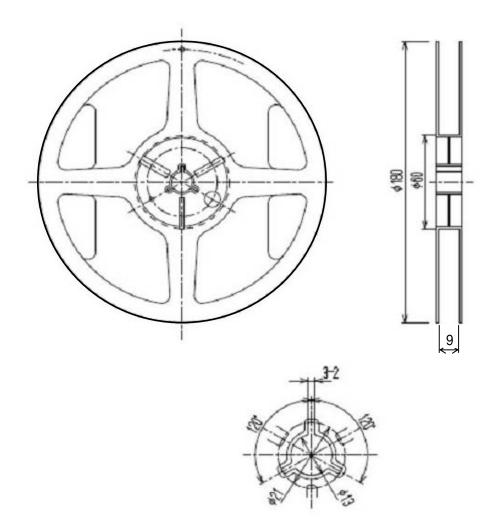
- (1) Conforms with EIA-481
- (2) Tolerance : ± 0.2



Unit=mm

Taping reel

- (1) Conforms with EIAJ ET-7200B
- (2) Quantity per reel: 5,000pcs./for a reel

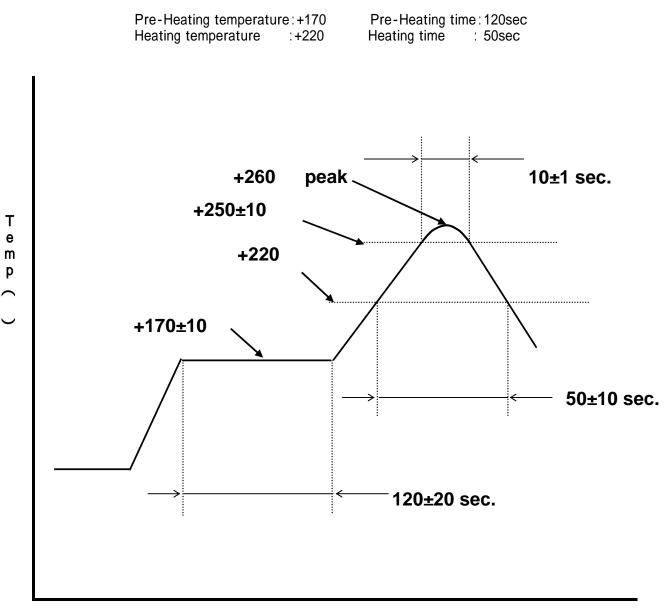


Torrance: ± 0.2mm

Item	Specification	Unit
Materials	PS(anti statics)	-
inside reel wise W1	9.0+1.0/-0	mm
outside reel wise W2	11.4 ± 1.0	mm

Unit = mm

[9] Reflow Profile



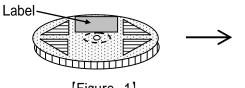
Time(sec)

Note:

- $(\,1\,)$ The temperature used herein means the temperature on the circuit board. ($2\,)\,$ Reflow is permitted 2 times.

[10] Outside box packing specification

- 1) The label is attached on each reel.
- 2) 10 reels are put into each antistatic polyethylene bag.

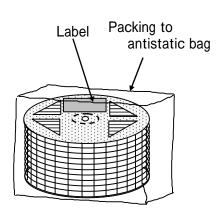




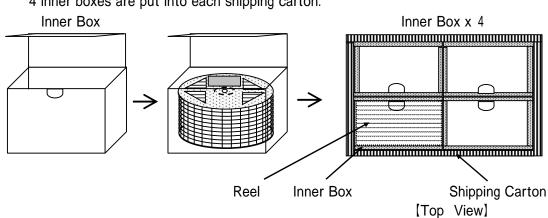
3) Packing

10 reels are put into each inner box.

4 inner boxes are put into each shipping carton.



[Figure 2]



4) Storage quantity

It makes N = 5,000 pcs/Lot

5) Sample of the label display (Please refer to [Figure 1] [Figure 2])

	Part	SMD1610
Product bar code	Lot No.	000001
	Quantity	3 , 000 pcs
Item bar code *	Spec.	32.768kHz
		$12.5 \text{pF} / \pm 20 \times 10^{-6}$
Quantity Lot.No.bar code	Remarks	RoHS Compliant
5,000 XXXX		Pb Free

: Our company product name

- : Lot No.
- : Quantity
- : Frequency, CL value, F0 deviation

:Remarks

6) Storage environment

Please keep the product under the following condition

- * No direct rays
- * Temperature condition : 5 ~ 30
- * Humidity condition : below 80%

X-ON Electronics

Largest Supplier of Electrical and Electronic Components

Click to view similar products for Crystals category:

Click to view products by Changjing Electronics Technology manufacturer:

Other Similar products are found below :

CX3225GB25000M0PPSZ1 718-13.2-1 MC405 32.0000K-R3:PURE SN 7A-40.000MAAE-T FL2000085 99-BU 9B-15.360MBBK-B 9C-7.680MBBK-T H10S-12.000-18-EXT-TR ABC2-6.000MHZ-D4Z-T ABLS-20.000MHZ-D2-T ABS071-32.768KHZ-6-T R38-32.768-12.5-5PPM-NPB BTD1062E05A-513 21U15A-21.4MHZ RTX-781DF1-S-20.950 LFXTAL066198Cutt 9C-14.31818MBBK-T A-11.000MHZ-27 ABL-27.000MHZ-B4Y-T ABM11-132-24.000MHZ-T3 ABM3B1-25.000MHZ-D2Y-T SPT2A-.032768B SPT2A.032768G SSPT7F-9PF20-R FX325BS-38.88EEM1201 LFXTAL065253Cutt LFXTAL066431Cutt XT9S20ANA14M7456 XT9SNLANA16M 646G-24-2 7A-24.576MBBK-T 7B-30.000MBBK-T 7A-14.31818MBBK-T 6504-202-1501 6526-202-1501 ABLS-12.000MHZ-B2Y-T 7A-10.000MBBK-T SG636PCE-20.000MC 3404 E1SAA18-25.000MTR CM315D32768EZFT C1E-24.000-7-2020-R C1E-19.200-12-1530-X-R C1E-16.000-12-1530-X-R ABM11-16.000MHZ-9-B1U-T FL5000014 EUCA18-3.1872M FX0800015 425F35E027M0000