

Features/Benefits

- Snap-in mounting
- Multi-pole and multi-position
- Positive detent

Typical Applications

- Computers
- Communication equipment

Specifications

CONTACT RATING: Q contact material: 4 AMPS @ 125 V AC; 1 AMP @ 250 V AC (UL) See page L-20 for additional ratings.

ELECTRICAL LIFE: 10,000 make-and-break cycles at full load. CONTACT RESISTANCE: Below 10 m Ω typ. initial @

2-4 V DC, 100 mA for both silver and gold plated contacts.

INSULATION RESISTANCE: $10^9 \Omega$ min.

DIELECTRIC STRENGTH: 1,000 Vrms min. @ sea level.

INDEXING: 45° or 90°, 2-3 positions.

Materials

SWITCH HOUSING & LOCK: One piece construction,

6/6 Nylon (UL 94V-2), black

4 disc tumbler mechanism.

KEYS: One nickel plated brass key and one key with insert molded plastic head.

TUMBLERS: Disc tumblers, brass.

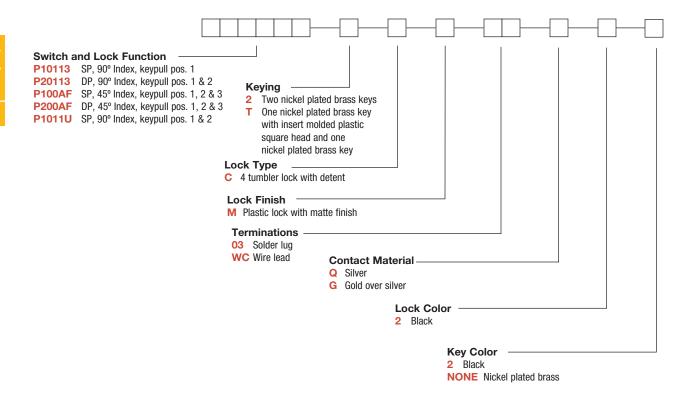
CONTACTS & TERMINALS: Q contact material: Copper, silver plated. See page L-20 for additional contact materials.

NOTE: Any models supplied with Q or B contact material are RoHS compliant.

NOTE: Specifications and materials listed above are for switchlocks with standard options. For information on specific and custom switchlocks, consult Customer Service Center.

Build-A-Switch

To order, simply select desired option from each category and place in the appropriate box. Available options are shown and described on pages L–19 and L–21. For additional options not shown in catalog, consult Customer Service Center.





Dimensions are shown: Inch (mm) Specifications and dimensions subject to change

Switchlock

SWITCH AND LOCK FUNCTION

		CONNECTED TERMINALS					
NO. POLES	MODEL NO.	POS. 1	POS. 2	POS. 3	KEY PULL POSITIONS	LOCK CONFIGURATION	INDEXING
SP DP	P10113 P20113	8-1 8-1, 4-5	1-3 1-3, 5-7		Position 1	POS. 1 POS. 2	90°
DP	P100AF P200AF	8-1 8-1, 4-5	1-2 1-2, 5-6	2-3 2-3, 6-7	Positions 1, 2 & 3	POS. 1 POS. 2 POS. 3	45°
SP	P1011U	8-1	1-3		Positions 1 & 2	POS. 1 POS. 2	90°

TERMINAL NUMBERS



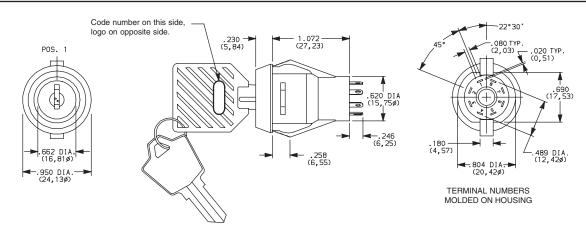
Terminal numbers molded on housing.

c Nus with all options when ordered with 'Q' contact material.

LEGEND

- = Detent Positions (45° or 90°)
- = Key pull possible in these positions.

= Stop Positions

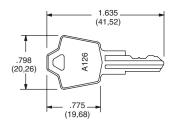


Part number shown: P100AFTCM03Q22

KEYING ------

OPTION CODE	KEYING OPTIONS	CODE NO. ON KEY	CODE NO. ON LOCK	
2	2 NICKEL PLATED BRASS KEYS	YES	NO	
т	1 NICKEL PLATED BRASS KEYS, WITH PLASTIC INSERT MOLDED SQUARE HEAD & 1 NICKEL PLATED BRASS KEY	YES	NO	

NICKEL PLATED BRASS KEY

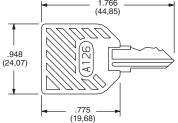


Key part number: 115140126 28 Jan 21

1.766 (44,85)

NICKEL PLATED BRASS KEY WITH

PLASTIC INSERT MOLDED SQUARE HEAD



Key part number: 11599112602

NOTE: All orders keyed alike with code number on key. For more than one key code, replacement keys, or other special features, consult Customer Service Center.



Third Angle Projection

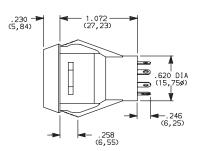
Dimensions are shown: Inch (mm) Specifications and dimensions subject to change



4 Tumbler Snap-in Switchlocks

LOCK TYPE

C 4 TUMBLER LOCK WITH DETENT



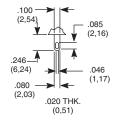
OPTION CODE	LOCK COLOR	
2	BLACK	

LOCK FINISH

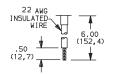
M PLASTIC LOCK WITH MATTE FINISH

TERMINATIONS ----

03 SOLDER LUG

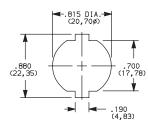






Black wire standard, other colors and lengths available, consult Customer Service Center. UL style 1015.

PANEL MOUNTING



Panel Thickness: .100-.200 (2,54-5,08)

CONTACT MATERIAL

OPTION CODE	RoHS COMPLIANT*	RoHS COMPATIBLE*	CONTACT AND TERMINAL MATERIAL	RATING	
Q	YES	YES	SILVER ²	POWER	4 AMPS @ 125 V AC; 1 AMP @ 250 V AC (UL/CSA)
G	YES	YES	GOLD OVER SILVER ³	LOW LEVEL/DRY CIRCUIT OR POWER	0.4 VA MAX. @ 20 V AC or DC MAX. or 4 AMPS @ 125 V AC; 1 AMP @ 250 V AC (UL/CSA)

^{*} Note: See Technical Data section of this catalog for RoHS compliant and compatible definitions and specifications.

All models **c N** us with all options when ordered with 'Q' contact material.



Dimensions are shown: Inch (mm) Specifications and dimensions subject to change



Switchlock r

L-20

 $^{^2}$ CONTACTS & TERMINALS: Copper, silver plated (standard with all termination options) 3 CONTACTS & TERMINALS: Copper, with gold plate over silver plate termination

P Series 4 Tumbler Snap-in Switchlocks

AVAILABLE HARDWARE



Key Code: A126 4 TUMBLER

PART NO. (ONE KEY)

115140126

Material: Brass Finish: Nickel plate



Key Code: A126

4 TUMBLER

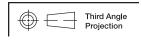
PART NO. (ONE KEY)

1159112602 BLACK

Material: Brass Finish: Nickel plate 6/6 Nylon insert molded head









Dimensions are shown: Inch (mm) Specifications and dimensions subject to change

X-ON Electronics

Largest Supplier of Electrical and Electronic Components

Click to view similar products for Keylock Switches category:

Click to view products by C&K manufacturer:

Other Similar products are found below:

89496-09 89638-00 58J9A90-01C02N 719-0022-020 719-0122-000 719-0201-000 719-0202-000 719-0702-000 84800-04 88521-00

GKNC33L GKNC3L PVA2OAH5 14-136.025K 14-235.022K AS6H-2K2A AS6M-2K1B 1571487-1 HW4K-2BF20

K6SLYE1.55NL327SD KH3C-20C 89638-05 A028301 A165K-J2AL-2 A165K-J2M-2 A165K-J3AMR A165K-J3M 205389 (PAYGUARD BUTTON PAD) 2SWK131AL102 30PA39-AML LW6MJ-2C64WWB AS6M-2K1A 51-401.036D 51-401.036K 51-414.036D HW1K-3HF20 4370039 Y1112-2027CLFT 4B01H322NCFQ 51-155.025D 51-195.025D 51-378.AD 51-404.036D 51-405.036D 51-415.036D 1-1437597-8 86945-05 88169-05 719-0204-000 88422-18