PVA Short Stroke Key Switches

Features/Benefits

- Compact design
- Short stroke to latch
- Wide variety of actuator heights
- Adapted for medium power applications
- RoHS compliant and compatible

Construction

FUNCTION: Momentary, Push-Push CONTACT ARRANGEMENT: PVA1: 2 make contacts (DPST) PVA2: 2 change over contacts (DPDT) SWITCHING MODE: Non-shorting TERMINALS: PC pins¹

Mechanical

TOTAL TRAVEL / LATCHING TRAVEL: OA: 2,4 mm EE: 2,4 / 1,5 mm ELECTRICAL TRAVEL: 0.8 mm (1.1 for PVA2 OA H5) OPERATING FORCE: 1,2N; 1,7N; 3,5N

Process

SOLDERABILITY: Wave soldering, compatible with lead free soldering profile Hand soldering, 350°C for 3 seconds

Note: Specifications listed above are for switches with standard options. For information on specific and custom switches, please contact technical support using the "Ask a Specialist" option on the PVA product web page. \downarrow

Typical Applications

- Automotive (air conditioning, lighting)
- Industrial
- Control panel



Electrical

SWITCHING POWER MAX .: 3 W DC

SWITCHING VOLTAGE MAX .: 32 V DC

SWITCHING CURRENT MAX .: 100 mA DC*

DIELECTRIC STRENGTH (50 Hz / 1 min): 1000 V between open contacts, PVA2: 750 V

INSULATION RESISTANCE: $\geq 10^{10} \Omega$

BOUNCE TIME: ≤ 3 ms

Environmental

OPERATING TEMPERATURE: -40°C to 85°C.²

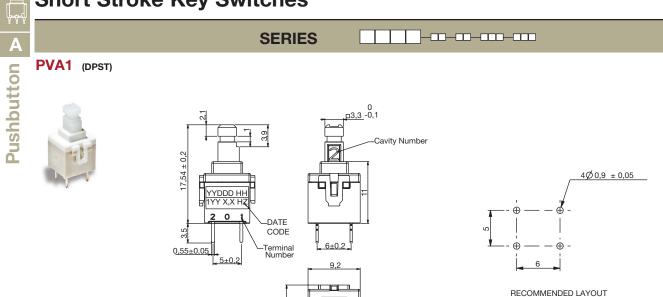
1) "Snap-in" contacts on request, Version SNA with pins bent inside (standard) 2) With button +70°C

How To Order

Our easy build-a-switch concept allows you to mix and match options to create the switch you need. To order, select desired option from each category and place it in the appropriate box. Some of the configurations may not be available or could require some development.

Switch				Ρ	V	A		-			_		-		V 2	
	Series PVA1 PVA2	2 make-contacts (DPST) 2 changeover contacts (DPDT)														
		Med OA EE	chanica Moment Push-pu	ary			I Heigh 17,5 mr 23 mm 20,5 mr 15 mm 13 mm	n		2 only)	Opera 1.2N 1.7N 3.5N	nting Fc PVA1 PVA2	only	Termina NONE SNA	ation Standard termin Snap-in termina	
Button										Γ						
Buttons must be ordered separately. Shipped in bulk.					Button ———— PE*			But	Button Color							
*Compatible	with H1 and	H3 actuato	or models	only.			PV *			RD GR BK	Red	01 —				
5& K		24 may 19												Spe		ons are shown: mm (inches, mensions subject to change

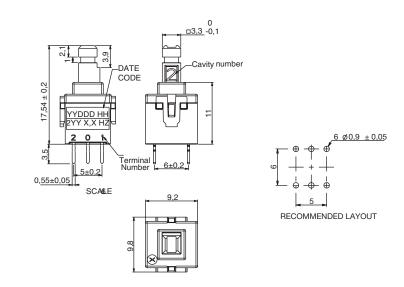
PVA Short Stroke Key Switches



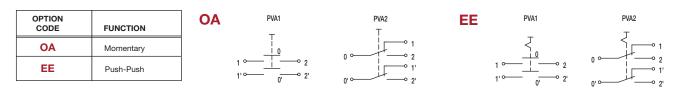
9.8

PVA2 (DPDT)





MECHANICAL FUNCTION



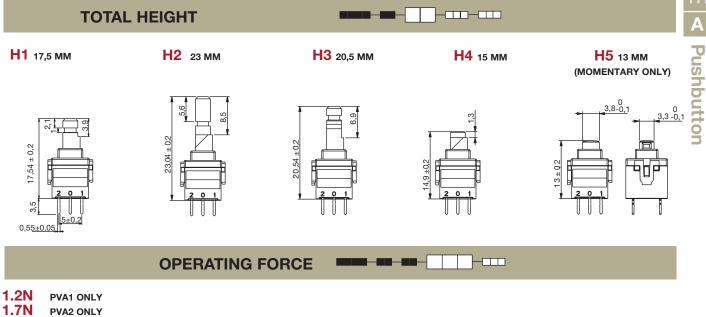
C&K

Dimensions are shown: mm Specifications and dimensions subject to change

PVA Short Stroke Key Switches

~~~~

A



**TERMINATION SNA with PVA1 SNA with PVA2** 2Ø0,9 ±0,05 +0,1 4Ø1  $\oplus$ 60  $\oplus$ Æ 0.4 +0,1 0 4Ø1 DETAIL A SEE DETAIL SEE DETAIL A

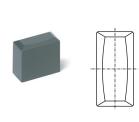
**BUTTONS** 

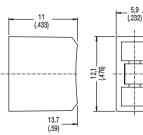
**PV** 

#### BUTTONS MUST BE ORDERED SEPARATELY. SHIPPED IN BULK.

PE

3.5N





| COLOR                  |  |  |  |  |  |  |
|------------------------|--|--|--|--|--|--|
| Red                    |  |  |  |  |  |  |
| Gray<br>Black<br>White |  |  |  |  |  |  |
|                        |  |  |  |  |  |  |



Dimensions are shown: mm (inches) Specifications and dimensions subject to change

9,7 (.382)

\_\_\_\_7\_\_. (.276)

07,4

## **X-ON Electronics**

Largest Supplier of Electrical and Electronic Components

Click to view similar products for Pushbutton Switches category:

Click to view products by C&K manufacturer:

Other Similar products are found below :

LW1L-M1C10V-A LW2L-A1C20M-GD LW2L-M1C20M-A 60324L M7E-HRN2 67021K512 67081K512X 701PB580 719-5504-000 MDPSSGLFS 810KSV30B FLT 2U EE 01A MML21KA3ABK MML23KA3AC05K-001 MML23KW3AA01W 8418K2 8646AB6X718UL 8646ABUL FSDWH 9001KXRK 9001T8BK 9533CD4+U574+U4922 1203MRA A22EM01S A595 12037A2ULCSA 1203A2UL ABD122N-B 1211390004 ABN111-Y ABN400-R 1211500044 1211580012 1212MRA 1232A6NF 1241.1183.7047 1241.2511 1241.3428 1223A2ULCSA 1223MRA 1232AX2119 1241.1183.8000 1241.1183.8029 1241.2506 1241.2606 12MA6 1301940184 RELBARF6X10(PLASTIC) 13435AG 13440AD2G25X822+U4546