


Cosemitech

CH601 This is advanced information on a new product now

Automotive Product Group

in development or undergoing evaluation. Details are subject to change without notice and Cosemitech assumes no obligation for future manufacture of this product. Contact Cosemitech for the latest status.



The CH601 is high performance ratiometric linear hall effect sensor, produced with Bipolar technology; it is high performance small versatile linear Hall-effect devices which are operated by the magnetic field from a permanent magnet or an electromagnet. The ratiometric output voltage is set by the supply voltage and varies in proportion to the strength of the magnetic field. The CH601 family has a quiescent output voltage that is 50% of the supply voltage.

The integrated circuitry provides increased temperature stability and sensitivity. The CH601 provide high accuracy and temperature compensation. The linear hall sensors have an operating temperature range from -40 to +150 $^{\circ}$ C, appropriate for home appliances, industrial and automotive environments. They respond to either South or North pole.





Automotive Product Group

. This is advanced information on a new product now in development or undergoing evaluation. Details are subject to change without notice and Cosemitech assumes no obligation for future manufacture of this product. Contact Cosemitech for the latest status.

Draft Datasheet REV 0.4

Table of Contents

1. Product Family Members	3
2. Pin Definitions and Descriptions	3
3. Absolute Maximum Ratings	3
4. ESD Protections	4
5. Function Description	4
6. Magnetic Activation	4
7. Transfer Characteristics	4
8. Parameters Specification	5
9. Typical Application Circuit	5
10. Package Information	6



CH601

Automotive Product Group

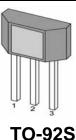
This is advanced information on a new product now in development or undergoing evaluation. Details are subject to change without notice and Cosemitech assumes no obligation for future manufacture of this product. Contact Cosemitech for the latest status. Draft Datasheet REV 0.4

1. Product Family Members

Part Number	Marking ID	Description
CH601ATB	C601	Linear Hall sensor IC, flat, TO-92S package, bulk packing (1000 units per bag)
CH601AER	C601	Linear Hall sensor IC, SOT-89-3L package, tape and reel packing (1000 units per reel)
CH601ASR	C601	Linear Hall sensor IC, SOT-23-3L package, tape and reel packing (3000 units per reel)

2. Pin Definitions and Descriptions

TO-92S (T)	SOT-89-3L (E)	SOT-23-3L (E)	Name	Туре	Function
1	1	1	VDD	Supply	Supply Voltage pin
2	2	3	GND	Ground	Ground pin
3	3	2	OUT	Output	Output pin





SOT-89-3L

SOT-23-3L

3. Absolute Maximum Ratings

Parameter	Symbol	Min	Max	Units
Supply Voltage	V _{DD}	-	15	V
VDD Reverse Voltage VDD	V _{RDD}	-	-0.3	V
Output Voltage	V _{OUT}	-0.3	15	V
Output Current	I _{OUT}	-	5	mA
Operating Ambient Temperature	T _A	-40	150	°C
Storage Temperature	Ts	-50	150	°C
Junction temperature	TJ	-50	165	°C
Magnetic Flux	В	No I	_imit	Gauss

Note: Exceeding the absolute maximum ratings may cause permanent damage. Exposure to absolutemaximum- rated conditions for extended periods may affect device reliability.

4. ESD Protections

Parameter	Value	Unit
All pins ¹⁾	+/-6000	V
All pins ²⁾	+/-400	V
All pins ³⁾	+/-1000	V

1) HBM (human body mode, 100pF, 1.5 kohm) according to MIL-STD-883H Method 3015.8

2) MM (Machine Mode C=200pF, R=0Ω) according to JEDEC EIA/JESD22-A115

3) CDM (charged device mode) according to JEDEC EIA/JESD22-C101F





Automotive Product Group

. This is advanced information on a new product now in development or undergoing evaluation. Details are subject to change without notice and Cosemitech assumes no obligation for future manufacture of this product. Contact Cosemitech for the latest status.

Draft Datasheet REV 0.4

5. Function Description

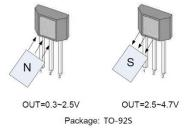
The CH601 family MRL (Miniature Ratiometric Linear) sensors are small,versatile linear Hall effect devices which are operated by the magnetic field from a permanent magnet or an electromagnet. The ratiometric output voltage is set by the supply voltage and varies in proportion to the strength of the magnetic field.


The integrated circuitry provides increased temperature stability, sensitivity and temperature compensation. These linear position sensors have an operating temperature range of -40°C to +150°C, appropriate for industrial and automotive environments. They respond to either positive or negative gauss, monitoring either or both magnetic poles.

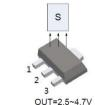
The quad Hall sensing element minimizes the effects of mechanical or thermal stress on the output. The product providing a robust design over a wide temperature range. Rail-to-rail operation (over full voltage range) provides a more usable signal for higher accuracy.

The CH601 family has a typical sinking or sourcing output of 1.5 mA continuous, uses 4 mA of supply current at 5.0 volts and 25°C, and provides predictable performance over the full temperature range. The CH601 family Series sensors have wider null and sensitivity tolerances.

6. Magnetic Activation

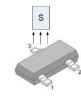






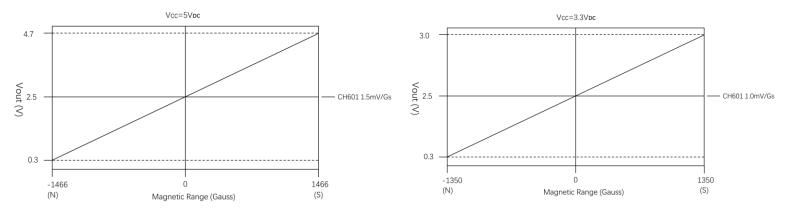
Package: SOT-89





OUT=2.5~4.2V OUT=0.8~2.5V Package: SOT-23

7. Transfer Characteristics





Cosemitech



Automotive Product Group

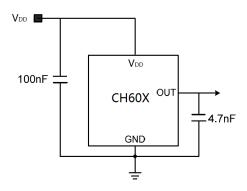
This is advanced information on a new product now in development or undergoing evaluation. Details are subject to change without notice and Cosemitech assumes no obligation for future manufacture of this product. Contact Cosemitech for the latest status.

Draft Datasheet REV 0.4

8. Parameters Specification (At V_{DD}=5V, T_A= -40 °C to 150 °C except where otherwise specified.)

Symbo I	Parameter	Test Condition	Min	Тур	Max	Units
Vdd	Supply voltage	-40 °C to 150 °C	3.0	5.0	15	V
Idd	Supply Current	B=0		3	6.5	mA
V _H		B>=+1100 Gs			0.4	V
VL	Output voltage	B<=-1100 Gs	4.7			V
		B=0 at 25 °C and VDD=5V	2.425	2.5	2.575	V
VNULL	Quiescent Voltage	B=0 at 25 °C and VDD=3.3V	1.585	1.65	1.715	V
Isink	O'al Oursel	V _{DD} =3.3V T _A =25°C	1.2			mA
I _{SINK}	Sink Current	V _{DD} =5V T _A =25°C	2.0			mA
SOURCE		V _{DD} =3.3V T _A =25°C	0.8			mA
SOURCE	Source Current	V _{DD} =5V T _A =25°C	1			mA
V _N	Output Referred Noise(CH601)	TA = 25°C, CL = 0.1 μF		5		mV(p-p)
Lin	Linearity		-5		5	%
V _{NULL} (T)	Delta Vnull as temperature		-5		5	%
V _{NULL} (V)	Ratiometry, Vnull		-5		5	%
SENS(T)	Delta Sens as temperature			±10		%
SENS	Sensitivity(CH601)	TA=25°C, VDD=5V	1.2	1.5	1.8	mV/Gs
SENS	Sensitivity(CH601)	TA=25°C, VDD=3.3V	0.8	1	1.2	mV/Gs
B+	Magnetic Range (CH601)	T _A =25°C, VDD=5V		1466		Gauss
B-		$T_A=25$ C, VDD=5V		-1466		Gauss
B+	Magnetic Range (CH601)	T₄=25°C, VDD=3.3V		1350		Gauss
B-	waynelic Range (Choul)	TA=20°C, VDD=3.3V		-1350		Gauss

9. Typical Application Circuit



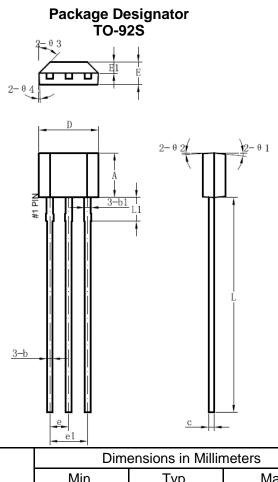




. This is advanced information on a new product now in development or undergoing evaluation. Details are subject to change without notice and Cosemitech assumes no obligation for future manufacture of this product. Contact Cosemitech for the latest status.

Draft Datasheet REV 0.4

10. Package Information:



Symbol	Dimensions in Millimeters			
Symbol	Min.	Тур.	Max.	
A	2.9	3	3.1	
b	0.35	0.39	0.56	
b1		0.44		
С	0.36	0.38	0.51	
D	3.9	4	4.1	
E	1.42	1.52	1.62	
E1		0.75		
е		1.27		
e1		2.54		
L	13.5	14.5	15.5	
L1		1.6		
θ1		6°		
θ2		3°		
θ3		45°		



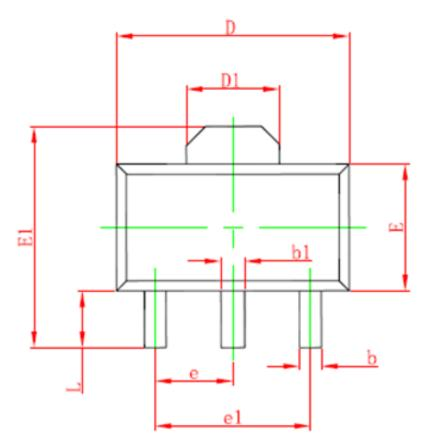


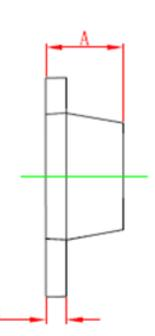
This is advanced information on a new product now in development or undergoing evaluation. Details are subject to change without notice and Cosemitech assumes no obligation for future manufacture of this product. Contact Cosemitech for the latest status.

Draft Datasheet REV 0.4

PACKAGE DESIGNATOR

SOT-89-3L





Symbol	Dimensions	In Millimeters	Dimension	s In Inches
Symbol	Min.	Max.	Min.	Max.
A	1.400	1.600	0.055	0.063
b	0.320	0.520	0.013	0.020
b1	0.400	0.580	0.016	0.023
с	0.350	0.440	0.014	0.017
D	4.400	4.600	0.173	0.181
D1	1.550	REF.	0.061 REF.	
E	2.300	2.600	0.091	0.102
E1	3.940	4.250	0.155	0.167
e	1.500	TYP.	0.060	TYP.
e1	3.000 TYP. 0.118 TYP.		TYP.	
L	0.900	1.200	0.035	0.047

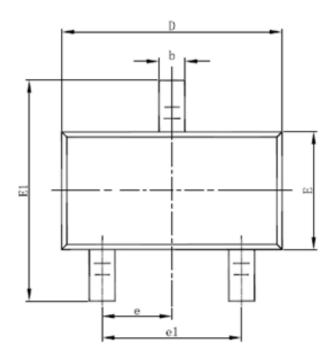


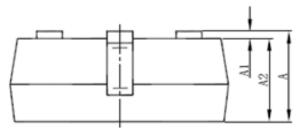


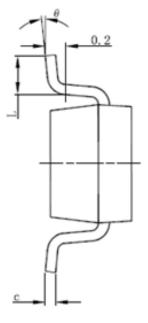
. This is advanced information on a new product now in development or undergoing evaluation. Details are subject to change without notice and Cosemitech assumes no obligation for future manufacture of this product. Contact Cosemitech for the latest status.

Draft Datasheet REV 0.4

PACKAGE DESIGNATOR SOT-23-3L







C 1 1	Dimensions In	Millimeters	Dimensions	In Inches
Symbol	Min	Max	Min	Max
A	1.050	1.250	0.041	0.049
A1	0.000	0.100	0.000	0.004
A2	1.050	1.150	0.041	0.045
b	0.300	0.500	0.012	0.020
С	0.100	0.200	0.004	0.008
D	2.820	3.020	0.111	0.119
E	1.500	1.700	0.059	0.067
E1	2.650	2.950	0.104	0.116
е	0.950(BSC)	0.037(E	BSC)
e1	1.800	2.000	0.071	0.079
L	0.300	0.600	0.012	0.024
θ	0°	8°	0°	8°



Cosemitech



Automotive Product Group

This is advanced information on a new product now in development or undergoing evaluation. Details are subject to change without notice and Cosemitech assumes no obligation for future manufacture of this product. Contact Cosemitech for the latest status.

Draft Datasheet REV 0.4

Information furnished is believed to be accurate and reliable. However, Cosemitech assumes no responsibility for the consequences of use of such information nor for any infringement of patents or other rights of third parties which may result from its use. No license is granted by implication or otherwise under any patent or patent rights of Cosemitech. Specification mentioned in this publication are subject to change without notice. This publication supersedes and replaces all information previously supplied. Cosemitech products are not authorized for use as critical components in life support devices or systems without express written approval of Cosemitech.

The Cosemitech logo is a registered trademark of Cosemitech

X-ON Electronics

Largest Supplier of Electrical and Electronic Components

Click to view similar products for Board Mount Hall Effect/Magnetic Sensors category:

Click to view products by Cosemitech manufacturer:

Other Similar products are found below :

HGPRDT005A AH277AZ4-AG1 AV-10379 AV-10448 SS41C AH1894-Z-7 TLE4917 50017859-003 TY-13101 TLE4976L SS85CA BU52002GUL-E2 BU52003GUL-E2 AH277AZ4-BG1 TLE49614MXTSA1 AH211Z4-AG1 AH3360-FT4-7 TLE4941-1 SS460S-100SAMPLE 50065820-03 AH374-P-A AH3372-P-B AH1806-P-A TLE49595UFXHALA1 SS460P-T2 AH1913-W-7 AH3373-P-B TLE9852QXXUMA1 TLE5046ICAKLRHALA1 AH1903-FA-EVM AH49FNTR-EVM AH8502-FDC-EVM AH3774-P-EVM TLE4998S3XALA1 TLE5011FUMA1 TLE5027CE6747HAMA1 TLE5109A16E1210XUMA1 TLI4966GHTSA1 TLI4906KHTSA1 MA710GQ-P S-57K1NBL2A-M3T2U S-57P1NBL9S-M3T4U S-576ZNL2B-L3T2U S-576ZNL2B-A6T8U S-57P1NBL0S-M3T4U S-57A1NSL1A-M3T2U S-57K1RBL1A-M3T2U S-57P1NBH9S-M3T4U S-57P1NBH0S-M3T4U S-57A1NSH1A-M3T2U