Cosemi

Cosemitech

Automotive Product Group

nitecn

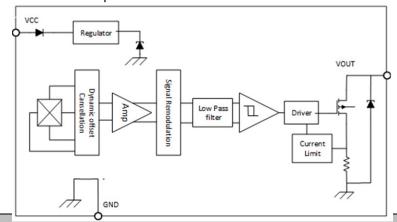
CHA92X/CHI92X

This is advanced information on a new product now in development or undergoing evaluation. Details are subject to change without notice and Cosemitech assumes no obligation for future manufacture of this product. Contact Cosemitech for the latest status.

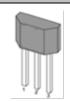
Preliminary Datasheet 1.4

FEATURES and FUNCTIONAL DIAGRAM

- AEC-Q100 automotive qualified (CHA92X)
- Digital Unipolar-Switch Hall Sensor
- Superior Temperature Stability
- Multiple Sensitivity Options (BOP / BRP):
 +30 / +15 Gauss; +70 / +30 Gauss; +140 / 60 Gauss; +150 /
 +100 Gauss; +250 / +200 Gauss
- On board voltage regulator for 2.5V to 22V range
- Open Drain Output (25-mA Sink)
- Resistant to physical stress
- Output short-circuit protection
- · Operation from unregulated supply
- Reverse-battery and freewheeling protection
- Solid-state reliability
- Wide Operating temperature range: -40 to 150 °C
- Small package sizes TO-92S, SOT23 and SOT-89
- RoHS-compliant material meets directive 2011/65/EU



PACKAGE



TO-92S





SOT-23-3L

SOT-89-3L

APPLICATIONS

- -Docking Detection
- -Door Open and Close Detection
- -Proximity Sensing
- -Valve Positioning
- -Pulse Counting
- -Flow rate sensing
- -Robotic control (cylinder position monitoring)
- -Float-based fluid level
- sensing
- -Speed and RPM sensing in fitness equipment

DESCRIPTION

The CHA92X/CHI92X Hall-effect sensor is extremely temperature-stable and stress-resistant sensor ICs, especially suited for operation over extended temperature ranges from -40°C to 150°C. Superior high temperature performance is possible through dynamic offset cancellation, which reduces the residual offset voltage normally caused by device over-molding, temperature dependencies, and thermal stress.

The device includes a voltage regulator, Hall-voltage generator, small-signal amplifier, chopper stabilization, Schmitt trigger, and a short circuit protected open-drain output to sink up to 25 mA.

An on-board regulator permits operation with supply voltages of 2.5 to 22 V. The advantage of operating down to 2.5V is that the device can used in 2.5V applications or with additional external resistance in series with the supply pin for greater protection against high-voltage transient events.

The CHA92X/CHI92X series is digital unipolar Hall switch. When the applied magnetic flux density exceeds the BOP threshold, the chip open-drain output goes low. The output stays low until the field decreases to less than BRP, and then the output goes to high impedance.

The CHA92X/CHI92X also integrated internal clamps against supply/output transients; output short circuits protection; reverse battery conditions.

Three package styles provide a magnetically optimized package for most applications, SOT-23, TO-92S and SOT-89. Each package type is lead (Pb) free (suffix, -T), with a 100% matte-tin-plated lead-frame.

Table of Contents

Automotive Product Group

CHA92X/CHI92X

. This is advanced information on a new product now in development or undergoing evaluation. Details are subject to change without notice and Cosemitech assumes no obligation for future manufacture of this product. Contact Cosemitech for the latest status.

Preliminary Datasheet 1.4

1. Product Family Members	3
2. Pin Definitions and Descriptions	3
3. Absolute Maximum Ratings	4
4. ESD Protections	4
5. Function Description	5
6. Definition of Switching Function	5
7. Temperature Characterization	5
8. Parameters Specification	6
9. Application infromation	8
10.Test Condition	10
11. Package Information	11



CHA92X/CHI92X

Automotive Product Group

This is advanced information on a new product now in development or undergoing evaluation. Details are subject to change without notice and Cosemitech assumes no obligation for future manufacture of this product. Contact Cosemitech for the latest status.

Preliminary Datasheet 1.4

1. Product Family Members

	uning McInk	
Part Number	Marking ID	Description
CHA921SR	C921	Unipolar-Switch, Hall-effect digital sensor IC, SOT-23-3L package, tape and reel packing (3000 units per reel)
CHA921TB	C921	Unipolar-Switch, Hall-effect digital sensor IC, flat, TO-92S package, bulk packing (1000 units per bag)
CHA921ER	C921	Unipolar-Switch, Hall-effect digital sensor IC, SOT-89-3L package, tape and reel packing (1000 units per reel)
CHA922SR	C922	Unipolar-Switch, Hall-effect digital sensor IC, SOT-23-3L package, tape and reel packing (3000 units per reel)
CHA922TB	C922	Unipolar-Switch, Hall-effect digital sensor IC, flat, TO-92S package, bulk packing (1000 units per bag)
CHA922ER	C922	Unipolar-Switch, Hall-effect digital sensor IC, SOT-89-3L package, tape and reel packing (1000 units per reel)
CHA923SR	C923	Unipolar-Switch, Hall-effect digital sensor IC, SOT-23-3L package, tape and reel packing (3000 units per reel)
СНА923ТВ	C923	Unipolar-Switch, Hall-effect digital sensor IC, flat, TO-92S package, bulk packing (1000 units per bag)
CHA923ER	C923	Unipolar-Switch, Hall-effect digital sensor IC, SOT-89-3L package, tape and reel packing (1000 units per reel)
CHA924SR	C924	Unipolar-Switch, Hall-effect digital sensor IC, SOT-23-3L package, tape and reel packing (3000 units per reel)
CHA924TB	C924	Unipolar-Switch, Hall-effect digital sensor IC, flat, TO-92S package, bulk packing (1000 units per bag)
CHA924ER	C924	Unipolar-Switch, Hall-effect digital sensor IC, SOT-89-3L package, tape and reel packing (1000 units per reel)
CHA925SR	C925	Unipolar-Switch, Hall-effect digital sensor IC, SOT-23-3L package, tape and reel packing (3000 units per reel)
CHA925TB	C925	Unipolar-Switch, Hall-effect digital sensor IC, flat, TO-92S package, bulk packing (1000 units per bag)
CHA925ER	C925	Unipolar-Switch, Hall-effect digital sensor IC, SOT-89-3L package, tape
CHI921SR	I921	and reel packing (1000 units per reel) Unipolar-Switch, Hall-effect digital sensor IC, SOT-23-3L package, tape
CHI921TB	I921	and reel packing (3000 units per reel) Unipolar-Switch, Hall-effect digital sensor IC, flat, TO-92S package, bulk
CHI921ER	I921	packing (1000 units per bag) Unipolar-Switch, Hall-effect digital sensor IC, SOT-89-3L package, tape
CHI922SR	1922	and reel packing (1000 units per reel) Unipolar-Switch, Hall-effect digital sensor IC, SOT-23-3L package, tape
CHI922TB	1922	and reel packing (3000 units per reel) Unipolar-Switch, Hall-effect digital sensor IC, flat, TO-92S package, bulk packing (1000 units per bag)
CHI922ER	1922	Unipolar-Switch, Hall-effect digital sensor IC, SOT-89-3L package, tape
CHI923SR	1923	and reel packing (1000 units per reel) Unipolar-Switch, Hall-effect digital sensor IC, SOT-23-3L package, tape and reel packing (3000 units per reel)
CHI923TB	1923	Unipolar-Switch, Hall-effect digital sensor IC, flat, TO-92S package, bulk packing (1000 units per bag)
CHI923ER	1923	Unipolar-Switch, Hall-effect digital sensor IC, SOT-89-3L package, tape
CHI924SR	1924	and reel packing (1000 units per reel) Unipolar-Switch, Hall-effect digital sensor IC, SOT-23-3L package, tape
CHI924TB	1924	and reel packing (3000 units per reel) Unipolar-Switch, Hall-effect digital sensor IC, flat, TO-92S package, bulk



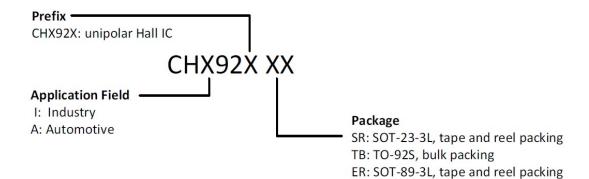
CHA92X/CHI92X

Automotive Product Group

. This is advanced information on a new product now in development or undergoing evaluation. Details are subject to change without notice and Cosemitech assumes no obligation for future manufacture of this product. Contact Cosemitech for the latest status.

Preliminary Datasheet 1.4

		i ionimiai j Dataonoot iii
		packing (1000 units per bag)
CHI924ER	1924	Unipolar-Switch, Hall-effect digital sensor IC, SOT-89-3L package, tape and reel packing (1000 units per reel)
CHI925SR	1925	Unipolar-Switch, Hall-effect digital sensor IC, SOT-23-3L package, tape and reel packing (3000 units per reel)
CHI925TB	1925	Unipolar-Switch, Hall-effect digital sensor IC, flat, TO-92S package, bulk packing (1000 units per bag)
CHI925ER	1925	Unipolar-Switch, Hall-effect digital sensor IC, SOT-89-3L package, tape and reel packing (1000 units per reel)





Automotive Product Group

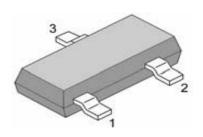
CHA92X/CHI92X

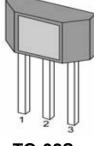
This is advanced information on a new product now in development or undergoing evaluation. Details are subject to change without notice and Cosemitech assumes no obligation for future manufacture of this product. Contact Cosemitech for the latest status.


Preliminary Datasheet 1.4

2. Pin Definitions and Descriptions

SOT-23-3L (S)	TO-92S (T)	SOT-89-3L (E)	Name	Туре	Function
1	1	1	VDD	Supply	Supply Voltage pin
2	3	3	OUT	Output	Open Collector Output pin
3	2	2	GND	Ground	Ground pin







SOT-23-3L

TO-92S

SOT-89-3L

3. Absolute Maximum Ratings

Parameter	Symbol	Min	Max	Units
Supply Voltage	V_{DD}	-	24	V
VDD Reverse Voltage VDD	V_{RDD}	-22		V
Supply Current	I _{DD}	-	20	mA
Output Voltage	V _{OUT}	-0.3	24	V
Output Current	I _{OUT}	-	25	mA
Operating Ambient Temperature	T _A	-40	150	°C
Storage Temperature	Ts	-50	150	°C
Junction temperature	TJ	-50	165	°C
Magnetic Flux	В	No I	imit	Gauss

Note: Exceeding the absolute maximum ratings may cause permanent damage. Exposure to absolute-maximum-rated conditions for extended periods may affect device reliability.

4. ESD Protections

Parameter	Value	Unit
All pins 1)	+/-8000	V
All pins ²⁾	+/-200	V
All pins 3)	+/-750	V

¹⁾ HBM (Human Body Mode) according to AEC-Q100-002

²⁾ MM (Machine Mode) according to AEC-Q100-003

³⁾ CDM (charged device mode) according to AEC-Q100-011



CHA92X/CHI92X

Automotive Product Group

. This is advanced information on a new product now in development or undergoing evaluation. Details are subject to change without notice and Cosemitech assumes no obligation for future manufacture of this product. Contact Cosemitech for the latest status.

Preliminary Datasheet 1.4

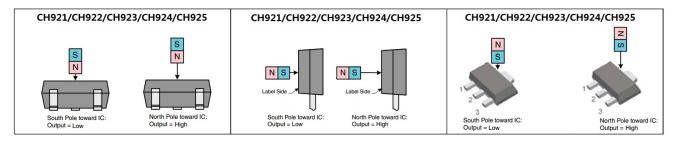
5. Function Description

The CHA92X/CHI92X exhibits digital unipolar switching characteristics. Therefore, it requires only south poles or north poles (depend on the package type) to operate properly.

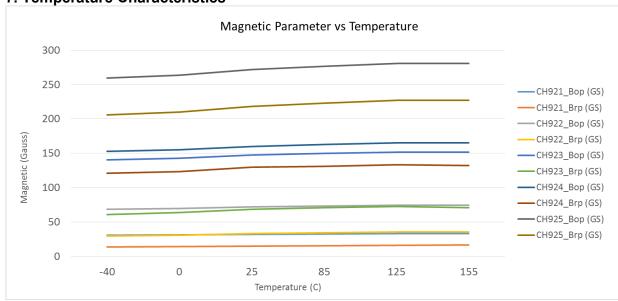
When the applied magnetic flux density exceeds the BOP threshold, the chip open-drain output goes low. The output stays low until the field decreases to less than BRP, and then the output goes to high impedance.

A magnetic hysteresis BHYST keeps BOP and BRP separated by a minimal value. This hysteresis prevents output oscillation near the switching point.

6. Magnetic Activation



7. Temperature Characteristics





CHA92X/CHI92X

Automotive Product Group

This is advanced information on a new product now in development or undergoing evaluation. Details are subject to change without notice and Cosemitech assumes no obligation for future manufacture of this product. Contact Cosemitech for the latest status.

Preliminary Datasheet 1.4

8. Parameters Specification (VCC=3.3V supply, TA= -40 °C to 150 °C except where otherwise specified.)

Parameter	Test Condition	Min	Typ.	Max	Units
Supply voltage	-40 °C to 150 °C	2.5	-	22	V
Supply Current	V _{DD} = 3.3V	-	1.6	3	mA
Supply Zener Clamp Voltage	I _{CC} =7 mA; TA = 25°C	24			V
Output Zener Clamp Voltage	I _{OUT} = 3mA	24			V
Reverse Battery Zener				-22	V
Reverse Battery Current	V _{CC} = -22 V	-5			mA
Chopping Frequency			500		KHz
Power-On Time	$TA = 25$ °C; $C_{LOAD} = 10$ pF	_	_	30	μs
Output saturation voltage	at 20mA, Gauss >BOP	-	-	0.4	V
Output Leakage Current	VOUT = 24 V; Switch state = Off	ı	-	10	uA
Output Current Limit	Short-Circuit Protection	30	_	90	mA
Output rise time	R_{LOAD} = 820 Ω , C_{LOAD} = 10 pF;	-	0.2	2	uS
Output fall time	R_{LOAD} = 820 Ω , C_{LOAD} = 10 pF;	ı	0.1	2	uS
Output delay Time	B=Brp-100G to Bop+100G in 1us		13	25	μs
Thermal resistance: SOT-23-3L TO-92S SOT-89-3L	-	- - -	303 203 230	- - -	°C W °CW °CW
Maximum Switching Frequency		20	30		KHz
Operating temperature	-	-40	-	150	°C
Storage temperature:	-	-40	-	150	Ĵ
CHI921					
Magnetic operating point	T _A =-40°C to 150°C	20	35	50	Gauss
Magnetic release point	T _A =-40°C to 150°C	10	20	40	Gauss
Magnetic hysteresis window BOP-BRP	T _A =-40°C to 150°C	10	15	30	Gauss
Magnetic offset; B ₀ = (BOP + BRP) / 2	T _A =-40°C to 150°C		27.5		Gauss
CHI922					
Magnetic operating point	T _A =-40°C to 150°C	40	60	80	Gauss
Magnetic release point	T _A =-40°C to 150°C	20	30	50	Gauss
Magnetic hysteresis window BOP-BRP	T _A =-40°C to 150°C	15	30	45	Gauss
Magnetic offset; B ₀ = (BOP + BRP) / 2	T _A =-40°C to 150°C		45		Gauss
CHI923 Magnetic operating point	,				
	Supply Current Supply Zener Clamp Voltage Output Zener Clamp Voltage Reverse Battery Zener Reverse Battery Current Chopping Frequency Power-On Time Output saturation voltage Output Leakage Current Output Current Limit Output rise time Output fall time Output delay Time Thermal resistance: SOT-23-3L TO-92S SOT-89-3L Maximum Switching Frequency Operating temperature Storage temperature: CHI921 Magnetic operating point Magnetic release point Magnetic offset; Bo = (BOP + BRP) / 2 CHI922 Magnetic operating point Magnetic release point Magnetic release point Magnetic operating point Magnetic operating point Magnetic offset; Bo = (BOP + BRP) / 2 CHI922 Magnetic operating point Magnetic release point Magnetic offset; Bo = (BOP + BRP) / Bop-BRP Magnetic offset; Bo = (BOP + BRP) / Bop-BRP Magnetic offset; Bo = (BOP + BRP) / Bop-BRP Magnetic offset; Bop = (BOP + BRP) / Bop-BRP Magnetic offset; Bop = (BOP + BRP) / Bop-BRP Magnetic offset; Bop = (BOP + BRP) / Bop-BRP Magnetic offset; Bop = (BOP + BRP) / Bop-BRP Magnetic offset; Bop = (BOP + BRP) / Bop-BRP Magnetic offset; Bop = (BOP + BRP) / Bop-BRP Magnetic offset; Bop = (BOP + BRP) / Bop-BRP Magnetic offset; Bop = (BOP + BRP) / Bop-BRP Magnetic offset; Bop = (BOP + BRP) / Bop-BRP Magnetic offset; Bop = (BOP + BRP) / Bop-BRP Magnetic offset; Bop = (BOP + BRP) / Bop-BRP Magnetic offset; Bop = (BOP + BRP) / Bop-BRP Magnetic offset; Bop = (BOP + BRP) / Bop-BRP Magnetic offset; Bop = (BOP + BRP) / Bop-BRP Magnetic offset; Bop = (BOP + BRP) / Bop-BRP	Supply voltage -40 °C to 150 °C Supply Current V _{DD} = 3.3V Supply Zener Clamp Voltage I _{CC} =7 mA; TA = 25°C Output Zener Clamp Voltage I _{OUT} = 3mA Reverse Battery Zener Reverse Battery Current Reverse Battery Current V _{CC} = -22 V Chopping Frequency TA = 25°C; C _{LOAD} = 10 pF Power-On Time TA = 25°C; C _{LOAD} = 10 pF Output saturation voltage at 20mA, Gauss >BOP Output Leakage Current VOUT = 24 V; Switch state = Off Output Current Limit Short-Circuit Protection Output rise time R _{LOAD} = 820 Ω, C _{LOAD} = 10 pF; Output fall time R _{LOAD} = 820 Ω, C _{LOAD} = 10 pF; Output delay Time B=Brp-100G to Bepr-100G in 1us Thermal resistance: SOT-23-3L TO-92S - SOT-89-3L - Maximum Switching Frequency - Operating temperature: - Storage temperature: - CHI921 T _A =-40°C to 150°C Magnetic release point T _A =-40°C to 150°C Magnetic offset; Bo = (BOP + BRP) / 2 T _A =-40°C to 150°C CHI922	Supply voltage -40 °C to 150 °C 2.5 Supply Current V _{DD} = 3.3V - Supply Zener Voltage I _{CC} =7 mA; TA = 25°C 24 Output Zener Voltage I _{OUT} = 3mA 24 Reverse Battery Zener Reverse Battery Current V _{CC} = -22 V -5 Chopping Frequency TA = 25°C; C _{LOAD} = 10 pF - Power-On Time TA = 25°C; C _{LOAD} = 10 pF - Output saturation voltage at 20mA, Gauss >BOP - Output Leakage Current VOUT = 24 V; Switch state = Off - Output Current Limit Short-Circuit Protection 30 Output Tail time R _{LOAD} = 820 Ω, C _{LOAD} = 10 pF; - Output fall time R _{LOAD} = 820 Ω, C _{LOAD} = 10 pF; - Output delay Time B=Brp-100G to Bop+100G in 1us - Thermal resistance: SOT-23-3L TO-92S SOT-89-3L - - SOT-29-3L SOT-89-3L - - Maximum Switching Frequency - - Operating temperature: - - - Storage temperature: - - -	Supply voltage	Supply voltage



CHA92X/CHI92X

Automotive Product Group

. This is advanced information on a new product now in development or undergoing evaluation. Details are subject to change without notice and Cosemitech assumes no obligation for future manufacture of this product. Contact Cosemitech for the latest status.

Preliminary Datasheet 1.4

			FIE	HIIIIIIIII	y Datas	Heet 1.4
B _{RP}	Magnetic release point	T _A =-40°C to 150°C	40	60	80	Gauss
B _{HYST}	Magnetic hysteresis window IBOP-BRPI T _A =-40°C to 150°C		50	80	110	Gauss
Во	Magnetic offset; B _O = (BOP + BRP) / 2	T _A =-40°C to 150°C		100		Gauss
CHA924/	CHI924					
B _{OP}	Magnetic operating point	T _A =-40°C to 150°C	120	145	170	Gauss
B _{RP}	Magnetic release point	T _A =-40°C to 150°C	80	105	130	Gauss
B _{HYST}	Magnetic hysteresis window BOP-BRP	T _A =-40°C to 150°C	25	40	60	Gauss
Во	Magnetic offset; B ₀ = (BOP + BRP) / 2	T _A =-40°C to 150°C		125		Gauss
CHA925/	CHI925					
B _{OP}	Magnetic operating point	T _A =-40°C to 150°C	210	250	290	Gauss
B _{RP}	Magnetic release point	T _A =-40°C to 150°C	160	200	240	Gauss
B _{HYST}	Magnetic hysteresis window BOP-BRP	T _A =-40°C to 150°C	25	50	75	Gauss
Во	Magnetic offset; B _O = (BOP + BRP) / 2	T _A =-40°C to 150°C		225		Gauss

^{(1) 1} mT = 10 Gauss

NOTICE

The magnetic field strength (Gauss) required to cause the switch to change state (operate and release) will be as specified in the magnetic characteristics. To test the switch against the specified magnetic characteristics, the switch must be placed in a uniform magnetic field.

⁽²⁾ Bandwidth describes the fastest changing magnetic field that can be detected and translated to the output.



CHA92X/CHI92X

Automotive Product Group

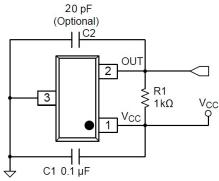
This is advanced information on a new product now in development or undergoing evaluation. Details are subject to change without notice and Cosemitech assumes no obligation for future manufacture of this product. Contact Cosemitech for the latest status.

Preliminary Datasheet 1.4

9. Application Information

9.1 Typical Application

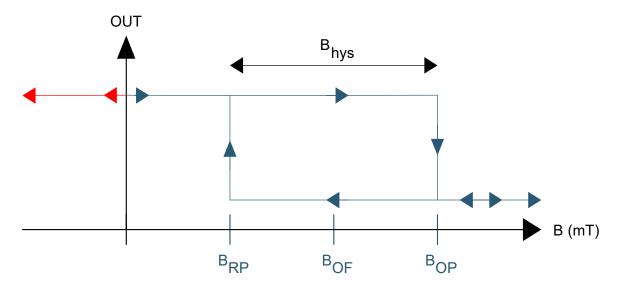
It is recommended that an external capacitor C1 is connected to the supply. This can reduce the noise injected into the device. Normal 0.1uF is suggested.



Typical Application Circuit

9.2 Device Output

If the device is powered on with a magnetic field strength between BRP and BOP, then the device output is indeterminate and can either be Hi-Z or Low. If the field strength is greater than BOP, then the output is pulled low. If the field strength is less than BRP, then the output is released.



9.3 Output Stage

The CHA92X/CHI92X output stage uses an open-drain NMOS, and it is rated to sink up to 30 mA of current. For proper operation, calculate the value of the pullup resistor R1 using Equation 1.

$$\frac{V_{ref} max}{30 mA} \le R1 \le \frac{V_{ref} min}{100 \mu A}$$
 (1)

The size of R1 is a tradeoff between the OUT rise time and the current when OUT is pulled low. A lower current is generally better, however faster transitions and bandwidth require a smaller resistor for faster switching. In addition, ensure that the value of R1 > 500 Ω to ensure the output driver can pull the OUT pin close to GND.

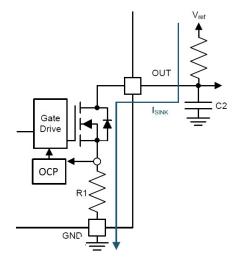


CHA92X/CHI92X

Automotive Product Group

. This is advanced information on a new product now in development or undergoing evaluation. Details are subject to change without notice and Cosemitech assumes no obligation for future manufacture of this product. Contact Cosemitech for the latest status.

Preliminary Datasheet 1.4



Select a value for C2 based on the system bandwidth specifications as shown in Equation 2.

$$2 \times f_{\text{BW}} \text{ (Hz)} < \frac{1}{2\pi \times \text{R1} \times \text{C2}}$$
 (2)

Most applications do not require this C2 filtering capacitor.

9.4 Protection Circuits

The CHA92X/CHI92X device is fully protected against overcurrent and reverse-supply conditions.

9.5 Overcurrent Protection (OCP)

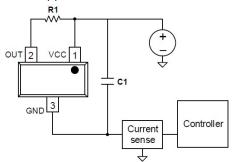
An analog current-limit circuit limits the current through the FET. The driver current is clamped to IOCP. During this clamping, the rDS(on) of the output FET is increased from the nominal value.

9.6 Reverse Supply Protection

The CHA92X/CHI92X device is protected in the event that the VCC pin and the GND pin are reversed (up to –22 V).

9.7 Alternative Two-Wire Application

For systems that require minimal wire count, the device output can be connected to VCC through a resistor, and the total supplied current can be sensed near the controller.



2-Wire Application

Current can be sensed using a shunt resistor or other circuitry.



CHA92X/CHI92X

Automotive Product Group

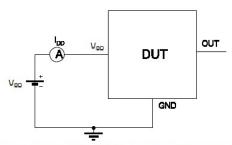
This is advanced information on a new product now in development or undergoing evaluation. Details are subject to change without notice and Cosemitech assumes no obligation for future manufacture of this product. Contact Cosemitech for the latest status.

Preliminary Datasheet 1.4

10. Test Conditions

Note: DUT=Device Under Test

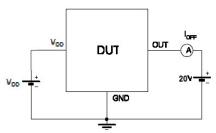
Supply Current



Note 1 - The supply current loo represents the static supply current. OUT is left open during measurement

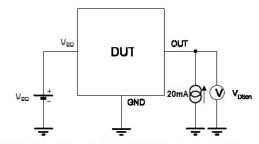
Note 2 - The device is put under magnetic field with B<BRP

Output Leakage Current



Note 1 - The device is put under magnetci field with B<BRP

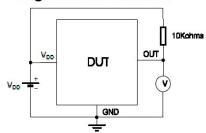
Output Saturation Voltage



Note 1 - The output saturation voltage VDSon is measured at VDD=3.3 V and VDD=20V

Note 2 - The device is put under magnetic field with B>Bop

Magenetic Thresholds



Note 1 - Bop is determined by putting the device under magnetic field swept

from BRPmin up to BoPmax until the output is switched on.

Note 2 - BRP is determined by putting the device under magnetic field swept from BoPmax down to BRPmin until the output is switched off.



CHA92X/CHI92X

Automotive Product Group

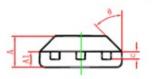
. This is advanced information on a new product now in development or undergoing evaluation. Details are subject to change without notice and Cosemitech assumes no obligation for future manufacture of this product. Contact Cosemitech for the latest status.

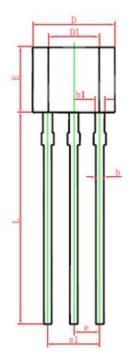
Preliminary Datasheet 1.4

11. Package Information:

PACKAGE DESIGNATOR

TO-92S







Comple ed	Dimensions	In Millimeters	Dimensions	s In Inches
Symbol	Min.	Max.	Min.	Max.
Α	1.420	1.620	0.056	0.064
A1	0.660	0.860	0.026	0.034
b	0.350	0.480	0.014	0.019
b1	0.400	0.550	0.016	0.022
С	0.360	0.510	0.014	0.020
D	3.900	4.100	0.154	0.161
D1	2.280	2.680	0.090	0.106
E	3.050	3.250	0.120	0.128
е	1.270	TYP.	0.050	TYP.
e1	2.440	2.640	0.096	0.104
L	15.100	15.500	0.594	0.610
θ	45°	TYP.	45° 7	YP.



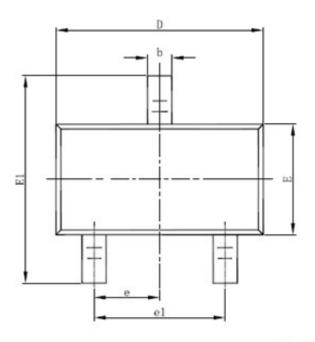
CHA92X/CHI92X

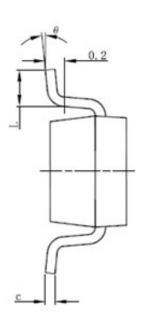
Automotive Product Group

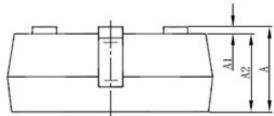
This is advanced information on a new product now in development or undergoing evaluation. Details are subject to change without notice and Cosemitech assumes no obligation for future manufacture of this product. Contact Cosemitech for the latest status.

Preliminary Datasheet 1.4

PACKAGE DESIGNATOR SOT-23-3L







Symbol	Dimensions In	Millimeters	Dimensions	In Inches
	Min	Max	Min	Max
Α	1.050	1.250	0.041	0.049
A1	0.000	0.100	0.000	0.004
A2	1.050	1.150	0.041	0.045
b	0.300	0.500	0.012	0.020
С	0.100	0.200	0.004	0.008
D	2.820	3.020	0.111	0.119
E	1.500	1.700	0.059	0.067
E1	2.650	2.950	0.104	0.116
е	0.950	(BSC)	0.037(BSC)
e1	1.800	2.000	0.071	0.079
L	0.300	0.600	0.012	0.024
θ	0°	8°	0°	8°



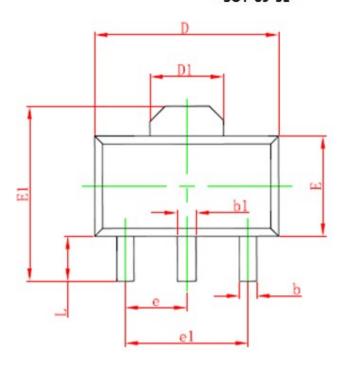
CHA92X/CHI92X

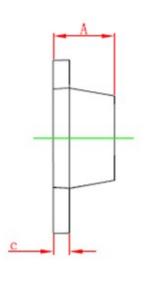
Automotive Product Group

. This is advanced information on a new product now in development or undergoing evaluation. Details are subject to change without notice and Cosemitech assumes no obligation for future manufacture of this product. Contact Cosemitech for the latest status.

Preliminary Datasheet 1.4

PACKAGE DESIGNATOR SOT-89-3L





Cumbal	Dimensions	In Millimeters	Dimension	s In Inches
Symbol	Min.	Max.	Min.	Max.
Α	1.400	1.600	0.055	0.063
b	0.320	0.520	0.013	0.020
b1	0.400	0.580	0.016	0.023
С	0.350	0.440	0.014	0.017
D	4.400	4.600	0.173	0.181
D1	1.55	0 REF.	0.061 REF.	
E	2.300	2.600	0.091	0.102
E1	3.940	4.250	0.155	0.167
е	1.500 TYP.		0.060	TYP.
e1	3.000 TYP.		0.118	TYP.
L	0.900	1.200	0.035	0.047



Automotive Product Group

CHA92X/CHI92X

This is advanced information on a new product now in development or undergoing evaluation. Details are subject to change without notice and Cosemitech assumes no obligation for future manufacture of this product. Contact Cosemitech for the latest status.

Preliminary Datasheet 1.4

Information furnished is believed to be accurate and reliable. However, Cosemitech assumes no responsibility for the consequences of use of such information nor for any infringement of patents or other rights of third parties which may result from its use. No license is granted by implication or otherwise under any patent or patent rights of Cosemitech. Specification mentioned in this publication are subject to change without notice. This publication supersedes and replaces all information previously supplied. Cosemitech products are not authorized for use as critical components in life support devices or systems without express written approval of Cosemitech.

The Cosemitech logo is a registered trademark of Cosemitech

X-ON Electronics

Largest Supplier of Electrical and Electronic Components

Click to view similar products for Board Mount Hall Effect/Magnetic Sensors category:

Click to view products by Cosemitech manufacturer:

Other Similar products are found below:

HGPRDT005A AH277AZ4-AG1 AV-10448 HMC1041Z-TR SS41C TLE4917 TLE4946-1L 50017859-003 TY-13101 TLE4976L

SS85CA BU52002GUL-E2 BU52003GUL-E2 AH277AZ4-BG1 TLE49614MXTSA1 AH3376-P-B TLE4941 AH211Z4-AG1 AH3360
FT4-7 TLE4941-1 AH374-P-A SS460P-T2 AH1913-W-7 AH3373-P-B TLE9852QXXUMA1 MA732GQ-Z MA330GQ-Z S-57K1NBL2A
M3T2U S-57P1NBL9S-M3T4U S-576ZNL2B-L3T2U S-576ZNL2B-A6T8U S-57P1NBL0S-M3T4U S-57A1NSL1A-M3T2U S
57K1RBL1A-M3T2U S-57P1NBH9S-M3T4U S-57P1NBH0S-M3T4U S-57A1NSH1A-M3T2U S-57A1NSH2A-M3T2U S-57K1NBH1A
M3T2U S-57A1NNL1A-M3T2U S-5701BC10B-L3T2U5 S-5701BC11B-L3T2U5 S-57GNNL3S-A6T8U S-57TZ1L1S-A6T8U S
57GSNL3S-A6T8U S-5716ANDH0-I4T1U S-57GSNL5S-L3T2U S-57GDNL3S-L3T2U S-57GNNL3S-L3T2U S-57RBNL8S-L3T2U