
B41 4-Channel RF Relays



Ball Grid Array 4-Channel Relays

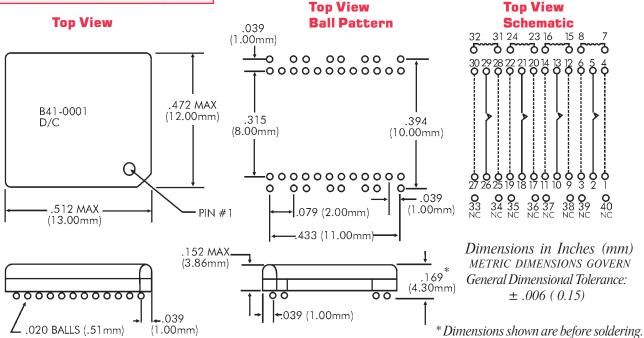
The B41 is four independent form A channels in one planar quad package. Coto's Ball Grid Array (BGA) construction offers a breakthrough in reed relay performance. This patented technology¹ allows for shorter RF paths in a controlled 50 Ω environment to minimize signal attentuation. The designer is now able to switch or pass signals with wider bandwidth and faster rise time than alternative technologies. This is particularly important in Mixed Signal IC testers. This four-inone BGA packaging allows relays to be integrated easily on boards designed for surface mount processing.

Series Features

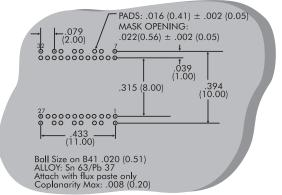
- Planar BGA Surface Mount
- Ability to pass GHz signals
- Rise time < 45 pSec
- ~50 Ω Characteristic Impedance ◆ Mixed Signal Testers
- Low Capacitance
- Patented Design¹

Applications

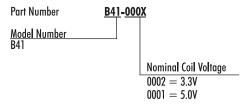
- IC Testers
- **In-Line Relay Testers**
- **Memory Testers**
- **High Bandpass Applications**



B41 RECEIVER BOARD PAD LAYOUT



Ordering Information



Notes:

¹ Protected by one or more of the following US Patents: 6025768, 6052045, 6294971, 6683518, RE38381 and other foreign patents.

B41 4-Channel RF Relays

		[B41		
Test Parameters		Conditions ^{1,2}	Min	Тур	Max	Units
Coil Resistance			49.5	55.0	60.5	Ω
Nominal Voltage		3.3V Coil		3.3	4.0	Volts DC
Must Operate Voltage					2.4	Volts DC
Must Release Voltage			0.4			Volts DC
Coil Resistance			144.0	160.0	176.0	Ω
Nominal Voltage		5V Coil		5.0	6.0	Volts DC
Must Operate Voltage					3.8	Volts DC
Must Release Voltage			0.4			Volts DC
Switching Voltage		Max DC/Peak AC			125	Volts
Switching Current					0.25	Amps
Carry Current (Continuous)		Switch and Shield			0.5	Amps
Contact Rating (Resistive Load)		Resistive Load			3.0	Watts
Life Expectancy	Signal Switching ³	1VDC / 10mA		1000		x 10 ⁹ Ops
	Resistive Load ³	12VDC / 10mA		1		$\times 10^6 \mathrm{Ops}$
	Other Load Conditions ³	Consult Factory				Î
Static Contact Resistance (initial)		0.05VDC / 10mA			0.125	Ω
Dynamic Contact Resistance (initial)		0.5V / 10mA 100 Hz, 1.5 mSec			0.150	Ω
Insulation Res	All Isolated Pins	100VDC	10^{10}	10^{12}		Ω
Capacitance	Across Contacts	Shield Guarding		0.2		pF
Capacitance	Open Contact to Coil	Shield Guarding		0.3		pF
Capacitance	Closed Contact to Coil	Shield Guarding		0.5		pF
Dielectric Strength	Across Contacts	100 μΑ		150		V (DC/Pk AC)
	Contact to Coil	$100\mu\mathrm{A}$		1000		V (DC/Pk AC)
	Contact To Shield	$100\mu\mathrm{A}$		1000		V (DC/Pk AC)
	Between Contacts of	$100 \mu\mathrm{A}$		1000		V (DC/Pk AC)
	Adjacent Channels					
Operate Time	(including bounce)	Nominal Voltage coil drive @ 30 Hz,		100	200	μSec
Release Time	(Si diode damped)	square wave		30	50	μSec
RF Insertion Loss ⁴		-3 dB roll-off frequency	8.0			GHz
RF Inter-Channel Isolation		Signal isolation between adjacent	40.0			dB
		closed channels, 1GHz test signal				
Signal Rise Time (10% - 90%)					45	pSec
Magnetic Interaction ⁵		Between adjacent channels			16	%

NOTES:

¹All parameters specified per EIA/NARM standards for dry reed relays, # RS-421 and RS-436, if a suitable parametric standard exists.

²Unless otherwise noted, all parameters are specified at 25°C and 40% RH.

³Life expectancies based on characteristic life (63.2% failure) calculated from the 2-parameter Weibull distribution. Contact resistance $>2.0\Omega$ defines end of life.

⁴Frequency at which the difference between output and input signal amplitude exceeds -3dB.

⁵Maximum increase in operate voltage for any channel when all channel coils are driven at nominal coil voltage and with the same drive polarity.

ENVIRONMENTAL RATINGS:

Storage Temperature: -35°C to +100°C. Operating Temperature: -20°C to +85°C.

Vibration: sinusoidal vibration with an amplitude of 10G over a 10Hz to 2000Hz frequency range shall neither cause a closed channel activated at the nominal coil voltage to open, nor an open channel to close. Max Soldering Temperature: 438°F(226°C) for 1 minute dwell time. Temperature measured at a relay ball termination.

Moisture sensitive component. Handle as J-STD-020B level 5a.

X-ON Electronics

Largest Supplier of Electrical and Electronic Components

Click to view similar products for Reed Relays category:

Click to view products by Coto manufacturer:

Other Similar products are found below:

M2C24AH D1A05HD-3 741A10 8000-0211 8000-0217 836C2 922A06C4C PRMA1A12C PRMA1A24B PRMA1A24C PRMA1B12C PRMA1B24C PRMA1C05F PRMA2A24C R1C5DR R2A5D 1220-0039 RA30521051 RA31232051 HGS1005 HGS1021 HGS1048 HGS1088 HGS2MT51111F00 HGS2MT51111M00 HGZM1C24 HGZM2C05 HGZM2C48 DA1A24DWD DA1A-24V DA1C05FWD DA1C12FW DA2A-6V 134MPCX-3 MRR1ADS8-24D MRR1ADS8-5D MRR1ADSK-12D 159-151-T00 MSS62A05 MSS71A05 MSS71A05B MSS71A12 MSS71A24 1804-105 191TE1C2M-5S 191TE2A1-5G 191TE2A1-6G 193RE4C3-24G HYR2001-1520 195TE1B2E-5S