

# CLM2D-GCC/BCC: PLCC4 Green & Blue SMD LEDs



#### **PRODUCT DESCRIPTION**

SMD LEDs is packaged in the industry • standard package. These LEDs have high reliability performance and are designed to • work under a wide range of environmental conditions. This high reliability feature makes them ideally suited to be used in architectural lighting application conditions

Cree LED has been certified in accordance with ISO/IATF16949.

#### FEATURES

- Size (mm): 3.2 x 2.8
- Color and Typical Dominant Wavelength: Green (520-535nm) Blue (465-475nm)
- Moisture Sensitivity Level: 5a
- Lead Free
- RoHS Compliant
- Untinted Diffused Lens

#### **APPLICATIONS**

- Channel Letter
- Architectural Lighting

Cree LED / 4400 Silicon Drive / Durham, NC 27703 USA / +1.919.313.5330 / www.cree-led.com

1

# ABSOLUTE MAXIMUM RATINGS (T<sub>A</sub> = 25°C)

Items	Symbol	Absolute Maximum Rating		Unit	
		Green	Blue		
Forward Current	l <sub>F</sub>	3	5	mA	
Peak Forward Current Note1	I <sub>FP</sub>	1(	00	mA	
Reverse Voltage	V <sub>R</sub>		5	V	
Power Dissipation	P <sub>D</sub>	140		mW	
Operation Temperature	T <sub>opr</sub>	-40 ~ +100		°C	
Storage Temperature	T <sub>stg</sub>	-40 ~ +100		С	
Junction Temperature	TJ	110		°C	
Junction/Ambient	R <sub>THJA</sub>	450 320		°C/W	
Junction/Solder Point	R <sub>THJS</sub>	220 150		°C/W	
Electrostatic Discharge Classification(MIL-STD-883E)	ESD	1000V			

#### Note:

1. Pulse width  $\leq 0.1$  msec, duty  $\leq 1/10$ .

# **TYPICAL ELECTRICAL & OPTICAL CHARACTERISTICS (T**<sub>A</sub> = 25°C)

Characteristics	Color	Symbol	Condition	Unit	Minimum	Typical	Maximum
Environd ) (alterna	Green	V <sub>F</sub>	l <sub>F</sub> = 20 mA	V		2.9	4.0
Forward Voltage	Blue	V <sub>F</sub>	l <sub>F</sub> = 20 mA	V		3.1	4.0
Reverse Current	Green/Blue	I <sub>R</sub>	V <sub>R</sub> = 5 V	μA			10
	Green	$\lambda_{D}$	I <sub>F</sub> = 20 mA	nm	520	527.5	535
Dominant Wavelength	Blue	$\lambda_{D}$	I <sub>F</sub> = 20 mA	nm	465	470	475
Lumineus Intensity	Green	l <sub>v</sub>	I <sub>F</sub> = 20 mA	mcd	7100	12000	
Luminous Intensity	Blue	I <sub>v</sub>	l <sub>F</sub> = 20 mA	mcd	1400	2300	

\* Continuous reverse voltage can cause LED damage.

## **INTENSITY BIN LIMIT**

	Green (20 mA)		Blue (20 mA)				
Bin Code	Min.(mcd)	rd) Max.(mcd) Bin Code		Min.(mcd)	Max.(mcd)		
BO	7100	9000	Wb	1400	1800		
CO	9000	11200	Ха	1800	2240		
D0	11200	14000	Xb	2240	2800		
EO	14000	18000	Ya	2800	3550		
FO	18000	22400	Yb	3550	4500		

\* Tolerance of measurement of luminous intensity is ±10%

# **COLOR BIN LIMIT**

	Green (20 mA)		Blue (20 mA)				
Bin Code	Min.(nm) Max.(nm)		Bin Code	Min.(nm)	Max.(nm)		
G7	520	525	В4	465	470		
G23	522.5	527.5	B45	467.5	472.5		
G8	525	530	B5	470	475		
G45	527.5	532.5					
G9	530	535					

\* Tolerance of measurement of dominant wavelength is ±1 nm.

### **ORDER CODE TABLE**

Color	Kit Number	Luminous Intensity (mcd)		Dominant Wavelength				Deskars
	Kit Number	Min.	Max.	Color Bin	Min.(nm)	Color Bin	Max.(nm)	Package
	CLM2D-GCC-CB0F0793	7100	22400	G7	520	G9	535	Reel
Green	CLM2D-GCC-CC0F0793	9000	22400	G7	520	G9	535	Reel
	CLM2D-GCC-CC0F0783	9000	22400	G7	520	G8	530	Reel
Blue	CLM2D-BCC-CWbYb453	1400	4500	B4	465	B5	475	Reel
Diue	CLM2D-BCC-CXaYb453	1800	4500	B4	465	В5	475	Reel

#### Notes:

• The above kit numbers represent order codes that include multiple intensity-bin and color-bin codes. Only one intensity-bin code and one color-bin code will be shipped on each bulk. Single intensity-bin code and single color-bin codes will not be orderable.

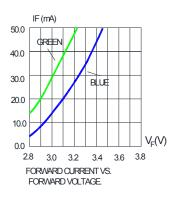
• Please refer to the HB LED Lamp Reliability Test Standards document for reliability test conditions.

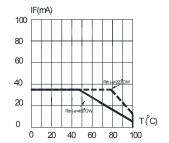
• Please refer to the HB LED Lamp Soldering & Handling document for information about how to use this LED product safely.

4

### **GRAPHS**

The data below are collected from statistical figures that do not necessarily correspond to the actual parameters of each single LED. Hence, these data will be changed without further notice.







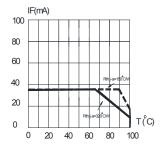
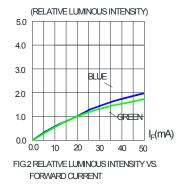


FIG.5 Blue MAXIMUM FORWARD DC CURRENT VS AMBIENT TEMPERATURE (Tjmax=110°C)



(RELATIVE LUMINOUS INTENSITY)

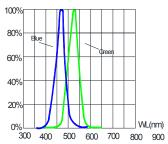
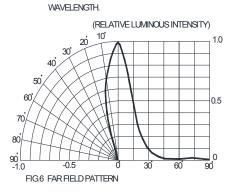
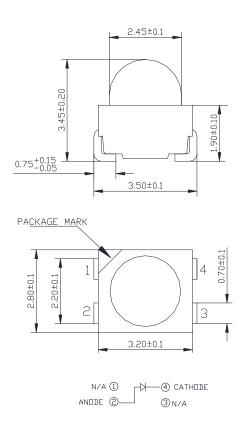


FIG.4 RELATIVE LUMINOUS INTENSITY VS.



## **MECHANICAL DIMENSIONS**

All dimensions are in mm.



## NOTES

#### **RoHS Compliance**

The levels of RoHS restricted materials in this product are below the maximum concentration values (also referred to as the threshold limits) permitted for such substances, or are used in an exempted application, in accordance with EU Directive 2011/65/EC (RoHS2), as implemented January 2, 2013. RoHS Declarations for this product can be obtained from your Cree LED representative or from the Product Ecology section of the Cree LED website.

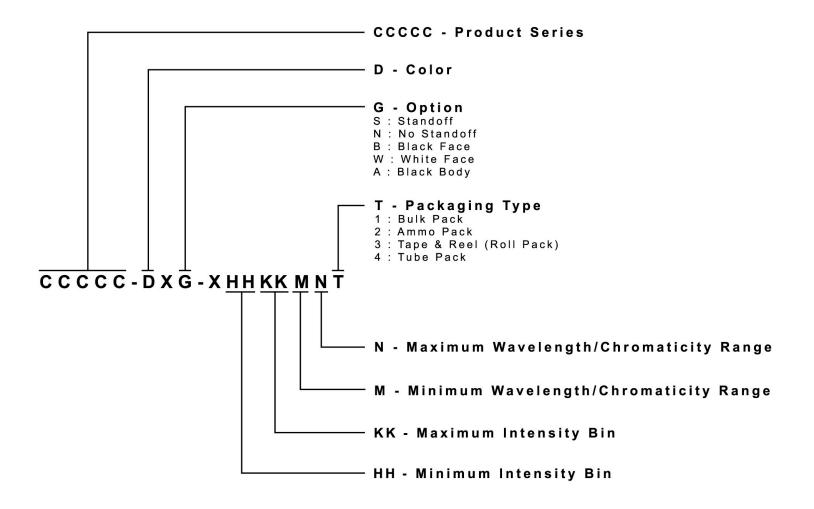
#### **Vision Advisory**

WARNING: Do not look at an exposed lamp in operation. Eye injury can result.

#### **KIT NUMBER SYSTEM**

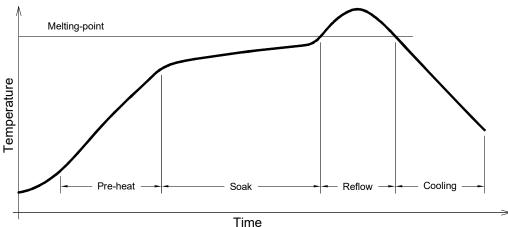
Cree LED lamps are tested and sorted into performance bins. A bin is specified by ranges of color, forward voltage, and brightness. Sorted LEDs are packaged for shipping in various convenient options.

Cree LEDs are sold by order codes in combinations of bins called kits. Order codes are configured in the following manner:



#### **REFLOW SOLDERING**

- The CLM2D-GCC/BCC is rated as a MSL 5a product. .
- The recommended floor life out of bag is 24hrs. •
- The temperature profile is as below. .

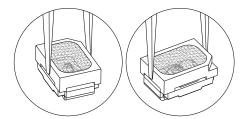




#### Use only with CLM2D-GCC/BCC

Solder
Average ramp-up rate = 4°C/s max
Preheat temperature = 150°C ~200°C
Preheat time = 120s max
Ramp-down rate = 6°C/s max
Peak temperature = 235°C max
Time within 5°C of actual Peak Temperature = 10s max
Duration above 217°C is 45s max

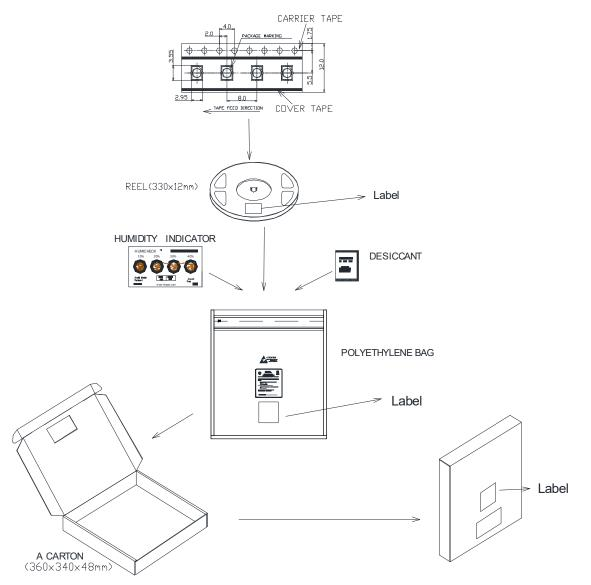
- The packaging sizes of these SMD products are very small and the resin is still soft after solidification. Users are required to handle • with care. Never touch the resin surface of SMD products.
- · To avoid damaging the product's surface and interior device, it is recommended to choose a special nozzle to pick up the SMD products during the process of SMT production. If handling is necessary, take special care when picking up these products. The following method is necessary:
- Please refer to the HB LED Lamp Soldering & Handling document for information about how to use this LED product safely. •





### PACKAGING

- · The LEDs are packed in cardboard boxes after packaging in normal or anti-electrostatic bags.
- Cardboard boxes will be used to protect the LEDs from mechanical shock during transportation.
- The boxes are not water resistant, and they must be kept away from water and moisture.
- The reel pack is applied in SMD LED.
- Max 2300 pcs per reel.



# **X-ON Electronics**

Largest Supplier of Electrical and Electronic Components

Click to view similar products for Standard LEDs - SMD category:

Click to view products by Cree manufacturer:

Other Similar products are found below :

LTST-C19GD2WT LTST-N683GBEW LTW-170ZDC LTW-M140SZS40 598-8110-100F 598-8170-100F 598-8610-202F 67-22VRVGC/TR8 AAAF5060QBFSEEZGS HLMA-QG00-S0021 HLMP-6305-L0011 ALMD-LB36-SV002 APT1608QGW 15-21UYC/S530-A3/TR8 EASV1803BA0 LG M67K-H1J2-24-0-2-R18-Z LS A676-P2S1-1 SML-512VWT86A SML-LX0606SISUGC/A SML-LXL1307SRC-TR SML-LXR851SIUPGUBC LT1ED53A FAT801-S AM27ZGC03 APB3025SGNC APFA3010SURKCGKQBDC APHK1608VGCA APT2012QGW CLX6D-FKB-CN1R1H1BB7D3D3 LTST-C250KGKT LTW-020ZDCG LTW-21TS5 LTW-220DS5 JANTXM19500/521-02 UYGT801-S 42-21UYC/S530-A3/TR8 LO T67F-V1AB-24-1 YGFR411-H SML-LX0402IC-TR CMDA20AYAA7D1S CMDA16AYDR7A1X 339-1SURSYGW/S530-A2 598-8040-100F 598-8070-100F 598-8140-100F 598-8610-200F EAPL3527GA5 SML-LXL1209SYC/ATR EASV3020YGA0 EAST16086YA5