Cree® PLCC6 3 in 1 SMD LED CLYBA-FKA

PRODUCT DESCRIPTION

This SMD LED features an IPx8 water resistant rating in a PLCC6 package. These high performance tricolor SMT LEDs are designed to work in a wide range of applications. A wide viewing angle and high brightness make these LEDs suitable for outdoor and full color video signage applications.

The encapsulation resin contains UV inhibitors to minimize the effects of long-term exposure to direct sunlight, resulting in stable light output over the life of the LED. This PLCC6 package has an increased package height to ease in the manufacturing process.

FEATURES

- Size (mm):2.8x2.8x2.5
- Dominant Wavelength: Red (619 - 624nm) Green (520 - 540nm) Blue (460 - 480nm)
- Luminous Intensity (mcd) Red (224 - 450) Green (355 - 710) Blue (45 - 112)
- Water-Resistant (IPx8)*
- Moisture Sensitivity Level: 5a
- Lead-Free
- RoHS Compliant



APPLICATIONS

- Outdoor Full-Color Video Screen
- Decorative lighting
- Amusement

*: This part is tested under the condition of assembling it on a PCB with isolating the electrical path by silicone.

ABSOLUTE MAXIMUM RATINGS ($T_A = 25^{\circ}C$)

Items	Symbol	Ab	Unit				
Items	Symbol	R	G	В	onit		
Forward Current Note 1	I _F	50	35	20	mA		
Peak Forward Current Note 2	I _{FP}	200	100	100	mA		
Reverse Voltage	V _R	5	5 5 5				
Power Dissipation	P _D	130	119	76	mW		
Operation Temperature	T _{opr}	-40 ~ +85 °			°C		
Storage Temperature	T _{stg}	-40 ~ +100 °C			°C		
Junction Temperature	T,	110 110 110			°C		
Junction/ambient	R _{THJA}	440	480	420	°C/W		
Junction/solder point	R _{THJS}	180	230	200	°C/W		
Electrostatic Discharge Classification(MIL-STD-883E)	ESD	1000 V					

Note: 1.Single-color light.

2.Pulse width ≤ 0.1 msec, duty $\leq 1/10$.

TYPICAL ELECTRICAL & OPTICAL CHARACTERISTICS (T_A = 25^{\circ}C)

Chaus stavistics	Condition	Symbol		11-24		
Characteristics			R	G	В	Unit
Dominant Wavelength	$I_{F} = 15 \text{ mA(R)}$ $I_{F} = 10 \text{ mA(G)}$ $I_{F} = 10 \text{ mA(B)}$	$\lambda_{_{ m DOM}}$	619~624	520~540	460~480	nm
Spectral bandwidth at 50% $\rm I_{\rm \tiny REL}$ max	$I_{F} = 15 \text{ mA(R)}$ $I_{F} = 10 \text{ mA(G)}$ $I_{F} = 10 \text{ mA(B)}$	Δλ	24	38	28	nm
Environd Maller and	$I_{F} = 15 \text{ mA(R)}$	$V_{F(avg)}$	2.1	2.7	3.0	V
Forward Voltage	$I_{F}^{r} = 10 \text{ mA(G)}$ $I_{F} = 10 \text{ mA(B)}$	$V_{F(max)}$	2.6	3.4	3.8	V
	$I_{F} = 15 \text{ mA(R)}$ $I_{F} = 10 \text{ mA(G)}$	I _{v(min)}	224	355	45	mcd
Luminous Intensity	$I_F = 10 \text{ mA(G)}$ $I_F = 10 \text{ mA(B)}$	$\mathbf{I}_{V(avg)}$	320	530	85	mcd
Luminous Intensity(Reference)	$I_F = 20 \text{ mA}(R/G/B)$	$I_{v(avg)}$	420	890	155	mcd
Reverse Current (max)	$V_{R} = 5 V$	I _R	10	10	10	μA

INTENSITY BIN LIMIT (RED I_F = 15 mA, GREEN I_F = 10 mA, BLUE I_F = 10 mA)

Red		
Bin Code	Min.(mcd)	Max.(mcd)
F	224	280
de	252	318
G	280	355
fg	318	403
н	355	450

Bin Code	Min.(mcd)	Max.(mcd)
н	355	450
hj	403	505
J	450	560
km	505	635
К	560	710

Blue		
Bin Code	Min.(mcd)	Max.(mcd)
L9	45	56
3e3d	51	64
L	56	71
3c3b	64	81
А	71	90
3a4	81	101
В	90	112

Tolerance of measurement of luminous intensity is $\pm 10\%$.

COLOR BIN LIMIT (RED $I_F = 15 \text{ mA}$, GREEN $I_F = 10 \text{ mA}$, BLUE $I_F = 10 \text{ mA}$)

~

Red		
Bin Code	Min.(nm)	Max.(nm)
RB	619	624

Green		
Bin Code	Min.(nm)	Max.(nm)
G7	520	525
G23	522.5	527.5
G8	525	530
G45	527.5	532.5
G9	530	535
G67	532.5	537.5
Ga	535	540

Blue		
Bin Code	Min.(nm)	Max.(nm)
B3	460	465
B23	462.5	467.5
B4	465	470
B45	467.5	472.5
B5	470	475
B67	472.5	477.5
B6	475	480

Tolerance of measurement of dominant wavelength is ± 1 nm.

CREE ≑

ORDER CODE TABLE*

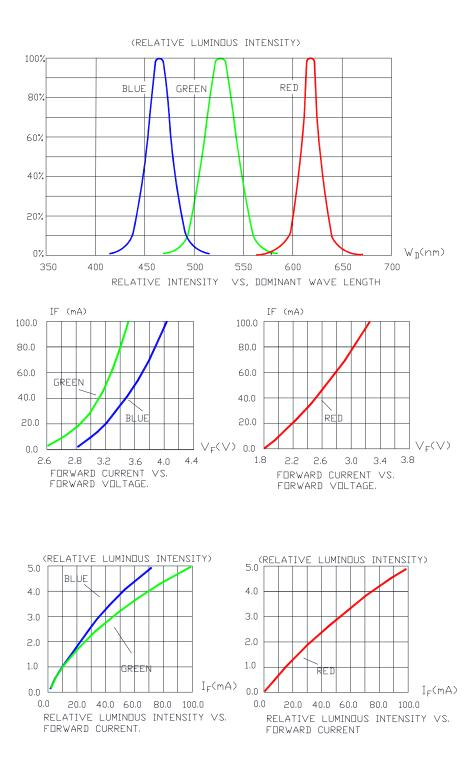
		Luminous Intensity (mcd)		Dominant Wavelength (nm)				Pack-
Kit Number	Color	Min.	Max.	Color Bin	Min. (nm)	Color Bin	Max. (nm)	age
	Red	224	450	RB	619	RB	624	Reel
CLYBA-FKA-CFHHKL9BBB7a363	Green	355	710	G7	520	Ga	540	Reel
	Blue	45	112	B3	460	B6	480	Reel
	Red	Any 1 Intensity bin fro	Any 1 Intensity bin from F(224) - H(450)		619	RB	624	Reel
CLYBA-FKA-CF1H1L91BB7D3D3	O3D3 Green Any 1 Intensity bin from H(355) - K(710)		Any 1 hue bin from G7(520) - Ga(540)				Reel	
	Blue	Any 1 Intensity bin from L9(45) - B(112)		Any 1 h	nue bin fror	n B3(460) - E	36(480)	Reel
	Red	Any 1 Intensity bin fro	m de(252) - H(450)	RB	619	RB	624	Reel
CLYBA-FKA-Cde1J1L1BB7D3D3	Green	Any 1 Intensity bin from J(450) - K(710)		Any 1 h	nue bin fror	n G7(520) - (Ga(540)	Reel
	Blue	Any 1 Intensity bin from L(56) - B(112)		Any 1 h	nue bin fror	n B3(460) - E	36(480)	Reel

Notes:

- The above kit numbers represent the order codes which include multiple intensity-bin and color-bin codes. Only one
 intensity-bin code and one color-bin code will be shipped on each reel. Single intensity-bin code and single color-bin
 code will be orderable in certain quantities. For example, any 1 intensity bin from H K means only 1 intensity bin
 (H or hj or J or km or K) will be shipped by Cree. For example, any 1 color bin from G7 Ga means only
 1 color bin (G7 or G23 or G8 or G45 or G9 or Ga) will be shipped by Cree.
- 2. Please refer to the "Cree LED Lamp Reliability Test Standards" document for reliability test conditions.
- 3. Please refer to the "Cree LED Lamp Soldering & Handling" document for information about how to use this LED product safely.



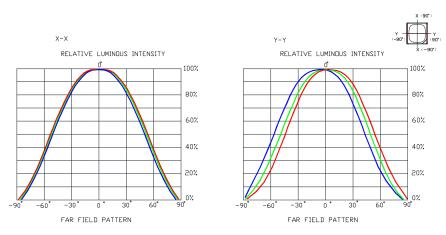
GRAPHS



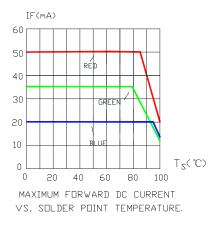
The above data are collected from statistical figures that do not necessarily correspond to the actual parameters of each single LED. Hence, these data will be changed without further notice.

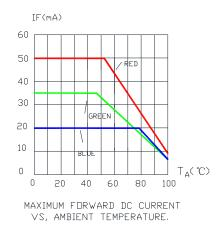


GRAPHS



FAR FIELD PATTERN



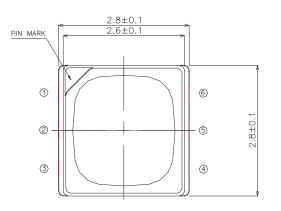


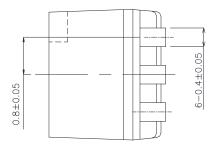
The above data are collected from statistical figures that do not necessarily correspond to the actual parameters of each single LED. Hence, these data will be changed without further notice.

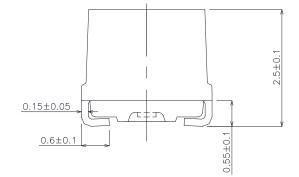


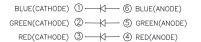
MECHANICAL DIMENSIONS

All dimensions are in mm.









NOTES

RoHS Compliance

The levels of environmentally sensitive, persistent biologically toxic (PBT), persistent organic pollutants (POP), or otherwise restricted materials in this product are below the maximum concentration values (also referred to as the threshold limits) permitted for such substances, or are used in an exempted application, in accordance with EU Directive 2002/95/ EC on the restriction of the use of certain hazardous substances in electrical and electronic equipment (RoHS), as amended through April 21, 2006.

Vision Advisory Claim

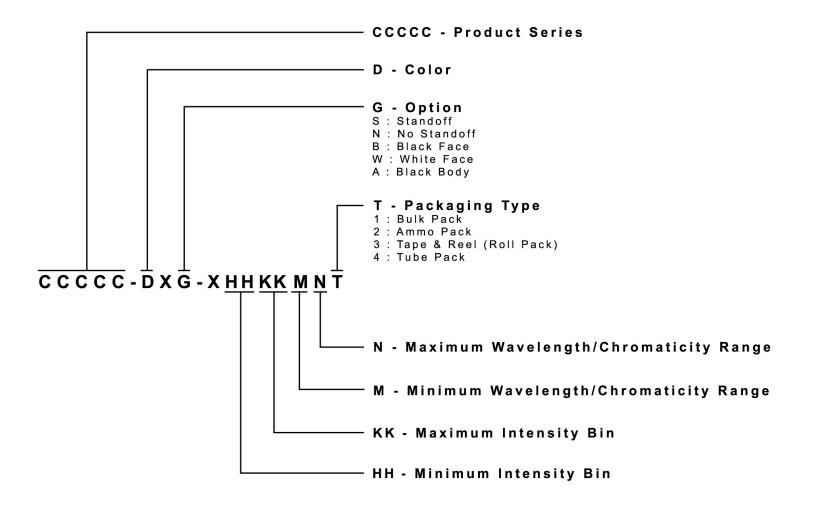
Users should be cautioned not to stare at the light of this LED product. The bright light can damage the eye.



KIT NUMBER SYSTEM

Cree LED lamps are tested and sorted into performance bins. A bin is specified by ranges of color, forward voltage, and brightness. Sorted LEDs are packaged for shipping in various convenient options. Please refer to the "Cree LED Lamp Packaging Standard" document for more information about shipping and packaging options.

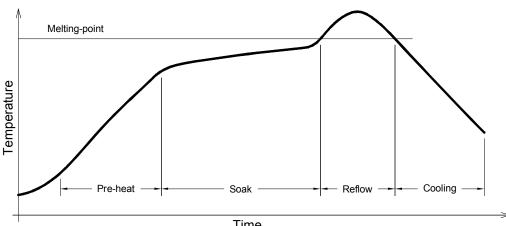
Cree LEDs are sold by order codes in combinations of bins called kits. Order codes are configured in the following manner:





REFLOW SOLDERING

- The CLYBA-FKA is rated as a MSL 5a product. •
- The recommended floor life out of bag is 24hrs. •
- The best practices suggestion is to bake 24-hour/80°C before use. •
- The temperature profile is as below. •





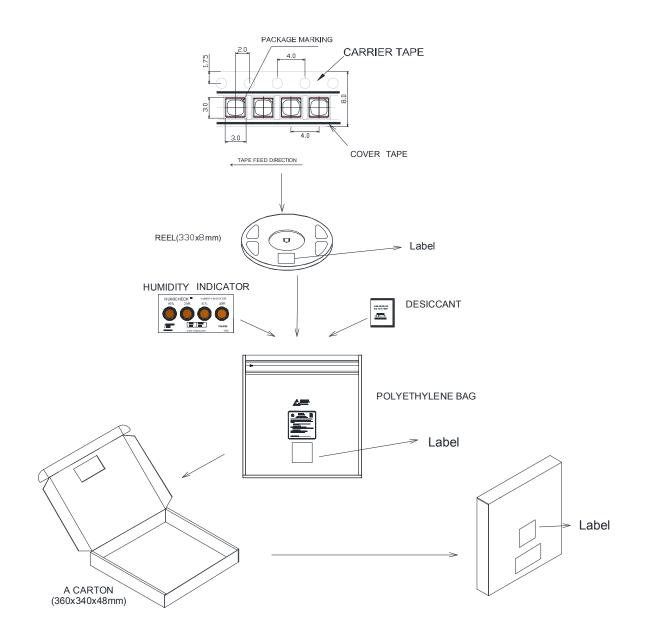
Use only with CLYBA-FKA

Solder
Average ramp-up rate = $4^{\circ}C/s$ max
Preheat temperature = 150°C ~200°C
Preheat time = 120s max
Ramp-down rate = 6°C/s max
Peak temperature = 250°C max
Time within 5°C of actual Peak Temperature = 10s max
Duration above 217°C is 60s max



PACKAGING

- The boxes are not water resistant and they must be kept away from water and moisture.
- The LEDs are packed in cardboard boxes after packaging in normal or anti-electrostatic bags.
- Cardboard boxes will be used to protect the LEDs from mechanical shocks during transportation.
- The reel pack is applied in SMD LED.
- Max 6500 pcs per reel.



X-ON Electronics

Largest Supplier of Electrical and Electronic Components

Click to view similar products for Standard LEDs - SMD category:

Click to view products by Cree manufacturer:

Other Similar products are found below :

LTST-C19GD2WT LTST-N683GBEW LTW-170ZDC LTW-M140SZS40 598-8110-100F 598-8170-100F 598-8610-202F 67-22VRVGC/TR8 AAAF5060QBFSEEZGS HLMA-QG00-S0021 HLMP-6305-L0011 ALMD-LB36-SV002 APT1608QGW 15-21UYC/S530-A3/TR8 EASV1803BA0 LG M67K-H1J2-24-0-2-R18-Z LS A676-P2S1-1 SML-512VWT86A SML-LX0606SISUGC/A SML-LXL1307SRC-TR SML-LXR851SIUPGUBC LT1ED53A FAT801-S AM27ZGC03 APB3025SGNC APFA3010SURKCGKQBDC APHK1608VGCA APT2012QGW CLX6D-FKB-CN1R1H1BB7D3D3 LTST-C250KGKT LTW-020ZDCG LTW-21TS5 LTW-220DS5 JANTXM19500/521-02 UYGT801-S 42-21UYC/S530-A3/TR8 LO T67F-V1AB-24-1 YGFR411-H SML-LX0402IC-TR CMDA20AYAA7D1S CMDA16AYDR7A1X 339-1SURSYGW/S530-A2 598-8040-100F 598-8070-100F 598-8140-100F 598-8610-200F EAPL3527GA5 SML-LXL1209SYC/ATR EASV3020YGA0 EAST16086YA5