

XLamp[®] CMA3090 LED



PRODUCT DESCRIPTION

The XLamp® High-Current LED Array family • is optimized for best-in-class lumen output, • efficacy and reliability at high drive currents. XLamp CMA LEDs share the same package design and LES sizes as Cree LED's • industry-leading CXA2 Standard Density LEDs, enabling lighting manufacturers • to address a range of performance • requirements for applications such as • track, downlight and outdoor lighting using a single easy-to-use platform. XLamp • High-Current LED Arrays are available in • 2-step, 3-step and 5-step EasyWhite® bins.

FEATURES

- 23-mm optical source
- Mechanical and optical design consistent with CXA3070 and CXB3070 LEDs
- Available in 70-, 80-, 90- and 95-minimum CRI options
- EasyWhite® 2-, 3- and 5-step binning
- Premium Color 2- and 3-step binning
- Forward voltage options: 48-V class, 72-V class
 - 85 °C binning and characterization
 - Maximum drive current: 3600 mA
 (48 V), 2400 mA (72 V)
- 115° viewing angle, uniform chromaticity profile
- Top-side solder connections
- RoHS and REACh compliant
- UL[®] recognized component (E349212)

TABLE OF CONTENTS



Cree LED / 4400 Silicon Drive / Durham, NC 27703 USA / +1.919.313.5330 / www.cree-led.com

© 2017-2021 Cree LED. The information in this document is subject to change without notice. Cree[®] and the Cree logo are registered trademarks, and the Cree LED logo is a trademark, of Wolfspeed, Inc. XLamp[®] and EasyWhite[®] are registered trademarks of Cree LED. UL[®] and the UL logo are registered trademarks of UL LLC.

CHARACTERISTICS

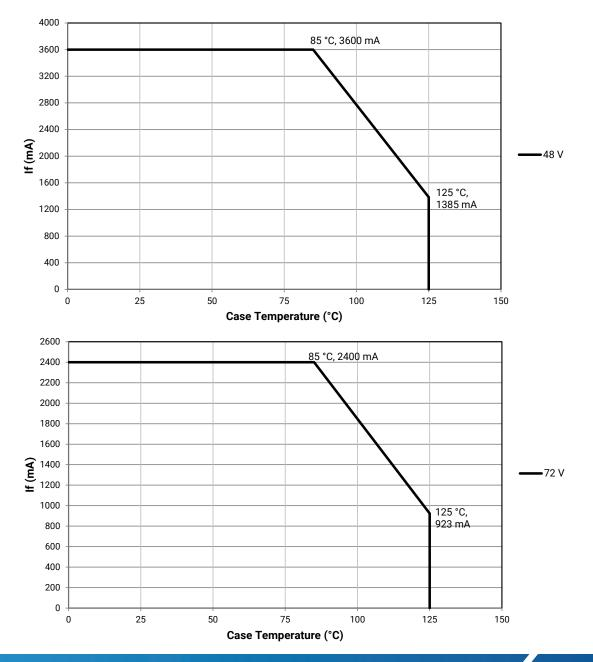
Characteristics	Unit	Minimum	Typical	Maximum
Viewing angle (FWHM)	degrees		115	
ESD withstand voltage (JEDEC JS-001-2012)	V		Class 3A	
DC forward current (48 V)	mA			3600*
DC forward current (72 V)	mA			2400*
Reverse current (48 V, 72 V)	mA			0.1
Forward voltage (48 V, @ 1800 mA, Tj = 85 °C)	V		45	50
Forward voltage (72 V, @ 1200 mA, Tj = 85 °C)	V		68	75

* Refer to the Operating Limits section.

OPERATING LIMITS

The maximum current rating of the CMA3090 depends on the case temperature (Tc) when the LED has reached thermal equilibrium under steady-state operation. The graphs shown below assume that the system design employs good thermal management (thermal interface material and heat sink) and may vary when poor thermal management is employed. Either solder pad shown in the Mechanical Dimensions section on page 20 can be used as the Tc measurement point.

Another important factor in good thermal management is the temperature of the Light Emitting Surface (LES). Cree LED recommends a maximum LES temperature of 140 °C to ensure optimal LED lifetime. Please refer to the Thermal Design section on page 21 for more information on LES temperature measurement.



© 2017-2021 Cree LED. The information in this document is subject to change without notice. Cree® and the Cree logo are registered trademarks, and the Cree LED logo is a trademark, of Wolfspeed, Inc. XLamp® and EasyWhite® are registered trademarks of Cree LED. UL® and the UL logo are registered trademarks of UL LLC.

FLUX CHARACTERISTICS, EASYWHITE® ORDER CODES AND BINS - 48 V (I_F = 1800 mA, T_J = 85 °C)

The following table provides order codes for XLamp CMA3090 LEDs. For a complete description of the order code nomenclature, please see the Bin and Order Code Formats section (page 19).

Nominal	С	RI	Minimum	Typical		2-Step		3-Step		5-Step
сст	Min.	Тур	Luminous Flux (Im)	Luminous Flux (lm)	Group	Order Code	Group	Order Code	Group	Order Code
6500 K	70	73	12,573	13,519					65E	CMA3090-0000- 000Q0B0A65E
0000 K	80	82	11,746	12,630					65E	CMA3090-0000- 000Q0H0A65E
	70	73	12,830	13,795					57E	CMA3090-0000- 000Q0B0A57E
5700 K	80	82	11,986	12,888					57E	CMA3090-0000- 000Q0H0A57E
	90	92	10,195	10,962			57G	CMA3090-0000- 000Q0U0A57G		
	70	73	12,458	13,396					50E	CMA3090-0000- 000Q0B0A50E
5000 K	80	82	11,638	12,515			50G	CMA3090-0000- 000Q0H0A50G		
	90	92	10,195	10,962			50G	CMA3090-0000- 000Q0U0A50G		
	70	73	12,364	13,295					40E	CMA3090-0000- 000Q0B0A40E
4000 K	80	82	11,506	12,372	40H	CMA3090-0000- 000Q0H0A40H	40G	CMA3090-0000- 000Q0H0A40G		
	90	92	9,907	10,652	40H	CMA3090-0000- 000Q0U0A40H	40G	CMA3090-0000- 000Q0U0A40G		
3500 K	80	82	11,225	12,070	35H	CMA3090-0000- 000Q0H0A35H	35G	CMA3090-0000- 000Q0H0A35G		
3300 K	90	92	9,635	10,360	35H	CMA3090-0000- 000Q0U0A35H	35G	CMA3090-0000- 000Q0U0A35G		
	70	73	11,506	12,372					30E	CMA3090-0000- 000Q0B0A30E
3000 K	80	82	10,900	11,720	30H	CMA3090-0000- 000Q0H0A30H	30G	CMA3090-0000- 000Q0H0A30G		
	90	92	9,215	9,909	30H	CMA3090-0000- 000Q0U0A30H	30G	CMA3090-0000- 000Q0U0A30G		
2700 K	80	82	10,459	11,246	27H	CMA3090-0000- 000Q0H0A27H	27G	CMA3090-0000- 000Q0H0A27G		
2700 K	90	92	8,799	9,461	27H	CMA3090-0000- 000Q0U0A27H	27G	CMA3090-0000- 000Q0U0A27G		
2200 K	80	82	9,215	9,909			22G	CMA3090-0000- 000Q0H0A22G		

Notes

- Cree maintains a tolerance of ±7% on flux and power measurements, ±0.005 on chromaticity (CCx, CCy) measurements and a tolerance of ±2 on CRI measurements. See the Measurements section (page 23).
- For 80 CRI minimum LEDs, CRI R9 minimum is 0 with a ±2 tolerance. For 90 CRI minimum LEDs, CRI R9 typical is 60.

FLUX CHARACTERISTICS, PREMIUM COLOR ORDER CODES AND BINS - 48 V (I_F = 1800 mA, T_J = 85 °C)

Fidelity

Nominal	CF	{ *	Minimum	Typical		2-Step
CCT	Min.	Тур	Luminous Flux (Im)	Luminous Flux (Im)	Group	Order Code
4000 K	95	98	8,873	9,541	L5A	CMA3090-0000-000Q0Z0AL5A
3500 K	95	98	8,636	9,286	35H	CMA3090-0000-000Q0Z0A35H
3000 K	95	98	8,075	8,682	30H	CMA3090-0000-000Q0Z0A30H
2700 K	95	98	7,645	8,220	27H	CMA3090-0000-000Q0Z0A27H

Specialty

Nominal	CRI		Minimum		Typical		2-Step		3-S	tep	
ССТ	Min.	Тур	Luminous Flux (Im)	Luminous Flux (Im)	Group	Order Code	Group	Order Code	Group	Order Code	
3100 K	90	92	9,215	9,909			31Q	CMA3090-0000- 000Q0U0A31Q			
	80	82	10,900	11,720	L7B	CMA3090-0000- 000Q0H0AL7B					
3000 K	90	92	9,215	9,909			30Q	CMA3090-0000- 000Q0U0A30Q	30U	CMA3090-0000- 000Q0U0A30U	
	95	98	8,075	8,682	L7C	CMA3090-0000- 000Q0Z0AL7C					

Notes

- Cree maintains a tolerance of ±7% on flux and power measurements, ±0.005 on chromaticity (CCx, CCy) measurements and a tolerance of ±2 on CRI measurements. See the Measurements section (page 23).
- For 80 CRI minimum LEDs, CRI R9 minimum is 0 with a ±2 tolerance. For 90 CRI minimum LEDs, CRI R9 typical is 60.

FLUX CHARACTERISTICS, EASYWHITE® ORDER CODES AND BINS - 72 V (I_F = 1200 mA, T_J = 85 °C)

The following table provides order codes for XLamp CMA3090 LEDs. For a complete description of the order code nomenclature, please see the Bin and Order Code Formats section (page 19).

Nominal	С	RI	Minimum	Typical		2-Step		3-Step		5-Step
сст	Min.	Тур	Luminous Flux (Im)	Luminous Flux (lm)	Group	Order Code	Group	Order Code	Group	Order Code
6500 K	70	73	12,573	13,519					65E	CMA3090-0000- 000R0B0A65E
0000 K	80	82	11,746	12,630					65E	CMA3090-0000- 000R0H0A65E
	70	73	12,830	13,795					57E	CMA3090-0000- 000R0B0A57E
5700 K	80	82	11,986	12,888					57E	CMA3090-0000- 000R0H0A57E
	90	92	10,195	10,962			57G	CMA3090-0000- 000R0U0A57G		
	70	73	12,458	13,396					50E	CMA3090-0000- 000R0B0A50E
5000 K	80	82	11,638	12,515			50G	CMA3090-0000- 000R0H0A50G		
	90	92	10,195	10,962			50G	CMA3090-0000- 000R0U0A50G		
	70	73	12,364	13,295					40E	CMA3090-0000- 000R0B0A40E
4000 K	80	82	11,506	12,372	40H	CMA3090-0000- 000R0H0A40H	40G	CMA3090-0000- 000R0H0A40G		
	90	92	9,907	10,652	40H	CMA3090-0000- 000R0U0A40H	40G	CMA3090-0000- 000R0U0A40G		
3500 K	80	82	11,225	12,070	35H	CMA3090-0000- 000R0H0A35H	35G	CMA3090-0000- 000R0H0A35G		
3300 K	90	92	9,635	10,360	35H	CMA3090-0000- 000R0U0A35H	35G	CMA3090-0000- 000R0U0A35G		
	70	73	11,506	12,372					30E	CMA3090-0000- 000R0B0A30E
3000 K	80	82	10,900	11,720	30H	CMA3090-0000- 000R0H0A30H	30G	CMA3090-0000- 000R0H0A30G		
	90	92	9,215	9,909	30H	CMA3090-0000- 000R0U0A30H	30G	CMA3090-0000- 000R0U0A30G		
2700 K	80	82	10,459	11,246	27H	CMA3090-0000- 000R0H0A27H	27G	CMA3090-0000- 000R0H0A27G		
2700 K	90	92	8,799	9,461	27H	CMA3090-0000- 000R0U0A27H	27G	CMA3090-0000- 000R0U0A27G		
2200 K	80	82	9,215	9,909			22G	CMA3090-0000- 000R0H0A22G		

Notes

- Cree maintains a tolerance of ±7% on flux and power measurements, ±0.005 on chromaticity (CCx, CCy) measurements and a tolerance of ±2 on CRI measurements. See the Measurements section (page 23).
- For 80 CRI minimum LEDs, CRI R9 minimum is 0 with a ±2 tolerance. For 90 CRI minimum LEDs, CRI R9 typical is 60.

FLUX CHARACTERISTICS, PREMIUM COLOR ORDER CODES AND BINS- 72 V (I_F = 1200 mA, T_J = 85 °C)

Fidelity

Nominal	CF	XI *	Minimum	Typical		2-Step
CCT	Min.	Тур	Luminous Flux (Im)	Luminous Flux (Im)	Group	Order Code
4000 K	95	98	8,873	9,541	L5A	CMA3090-0000-000R0Z0AL5A
3500 K	95	98	8,636	9,286	35H	CMA3090-0000-000R0Z0A35H
3000 K	95	98	8,075	8,682	30H	CMA3090-0000-000R0Z0A30H
2700 K	95	98	7,645	8,220	27H	CMA3090-0000-000R0Z0A27H

Specialty

Nominal	CRI		Minimum	Typical		2-Step		3-S	tep	
ССТ	Min.	Тур	Luminous Flux (Im)			Order Code	Group	Order Code	Group	Order Code
3100 K	90	92	9,215	9,909			31Q	CMA3090-0000- 000R0U0A31Q		
	80	82	10,900	11,720	L7B	CMA3090-0000- 000R0H0AL7B				
3000 K	90	92	9,215	9,909			30Q	CMA3090-0000- 000R0U0A30Q	30U	CMA3090-0000- 000R0U0A30U
	95	98	8,075	8,682	L7C	CMA3090-0000- 000R0Z0AL7C				

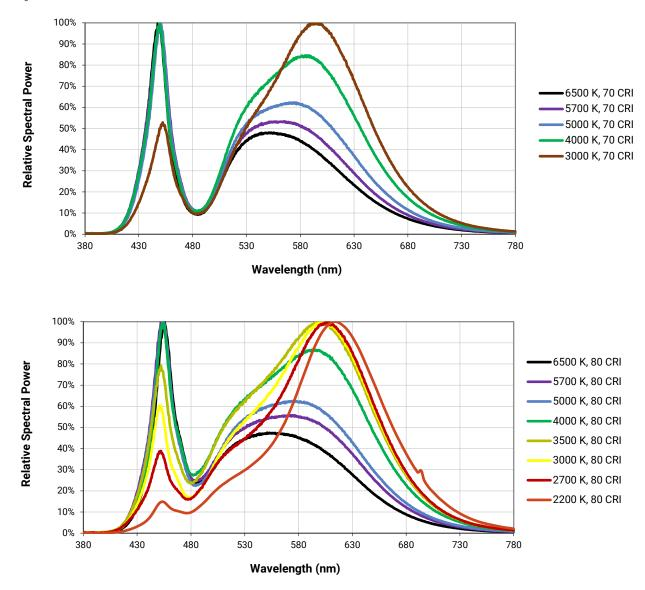
Notes

- Cree maintains a tolerance of ±7% on flux and power measurements, ±0.005 on chromaticity (CCx, CCy) measurements and a tolerance of ±2 on CRI measurements. See the Measurements section (page 23).
- For 80 CRI minimum LEDs, CRI R9 minimum is 0 with a ±2 tolerance. For 90 CRI minimum LEDs, CRI R9 typical is 60.

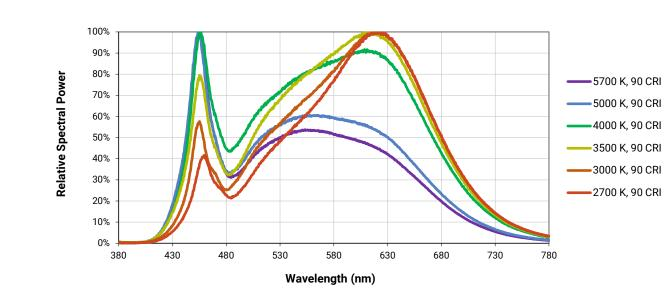


RELATIVE SPECTRAL POWER DISTRIBUTION, EASYWHITE® LEDS

The following graphs are the result of a series of pulsed measurements at 1800 mA for the 48-V CMA3090, 1200 mA for the 72-V CMA3090 and $T_1 = 85$ °C.





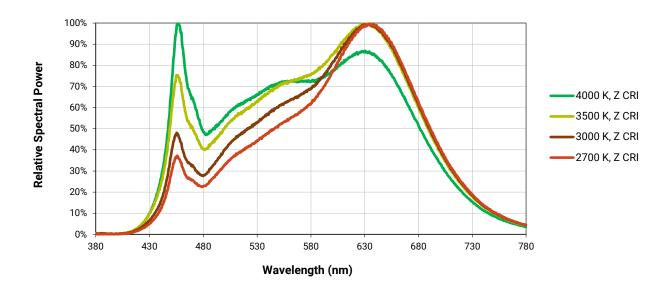


RELATIVE SPECTRAL POWER DISTRIBUTION, EASYWHITE® LEDS - CONTINUED

RELATIVE SPECTRAL POWER DISTRIBUTION, PREMIUM COLOR LEDS

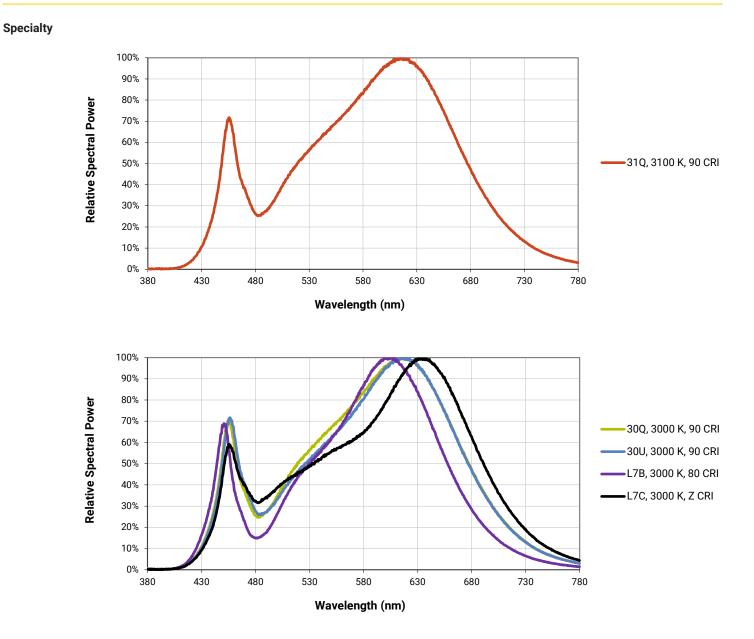
The following graphs are the result of a series of pulsed measurements at 1800 mA for the 48-V CMA3090, 1200 mA for the 72-V CMA3090 and T, = $85 \degree$ C.

Fidelity





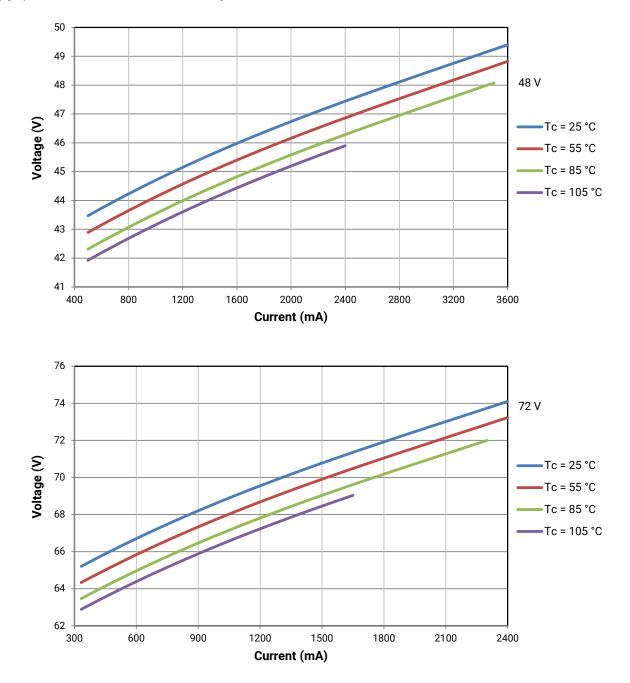
RELATIVE SPECTRAL POWER DISTRIBUTION, PREMIUM COLOR LEDS - CONTINUED





ELECTRICAL CHARACTERISTICS

The following graphs are the result of a series of steady-state measurements.



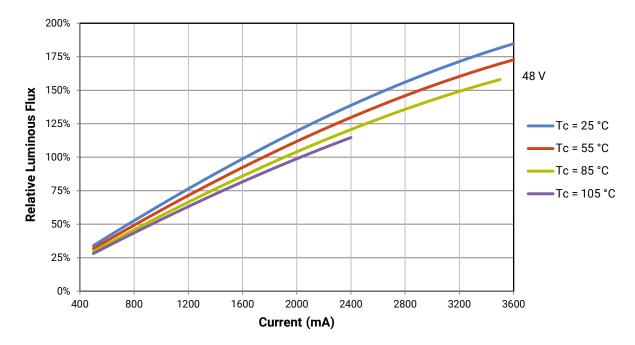


RELATIVE LUMINOUS FLUX

The relative luminous flux values provided below are the ratio of:

- · Measurements of CMA3090 at steady-state operation at the given conditions, divided by
- Flux measured during binning, which is a pulsed measurement at 1800 mA at T₁ = 85 °C for the 48-V CMA3090.

Using the 48-V CMA3090 LED as an example,, at steady-state operation of Tc = 25 °C, I_F = 1200 mA, the relative luminous flux ratio is 75% in the chart below. A 48-V CMA3090 LED that measures 9909 lm during binning will deliver 7432 lm (9909 * .75) at steady-state operation of Tc = 25 °C, I_F = 1200 mA.



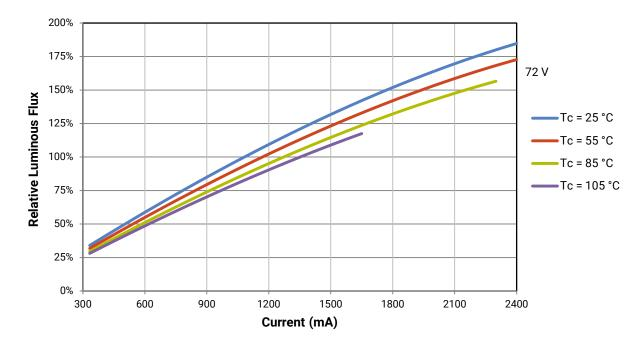


RELATIVE LUMINOUS FLUX - CONTINUED

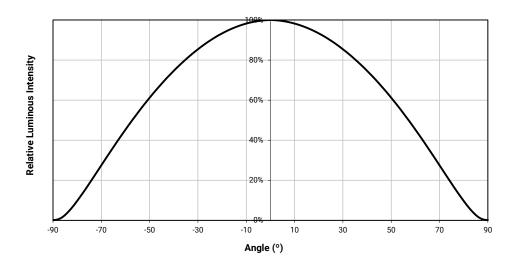
The relative luminous flux values provided below are the ratio of:

- · Measurements of CMA3090 at steady-state operation at the given conditions, divided by
- Flux measured during binning, which is a pulsed measurement at 1200 mA at T₁ = 85 °C for the 72-V CMA3090.

Using the 72-V CMA3090 LED as an example,, at steady-state operation of Tc = 55 °C, $I_F = 1500$ mA, the relative luminous flux ratio is 125% in the chart below. A 72-V CMA3090 LED that measures 9,909 lm during binning will deliver 12,386 lm (9,909 * 1.25) at steady-state operation of Tc = 55 °C, $I_F = 1500$ mA.



TYPICAL SPATIAL DISTRIBUTION







PERFORMANCE GROUPS - CHROMATICITY (T_J = 85 °C)

XLamp CMA3090 LEDs are tested for chromaticity and placed into one of the regions defined by the following bounding coordinates.

Easy	White Color Ter	nperatures – :	2-Step
Code	сст	x	у
		0.3777	0.3739
40H	4000 K	0.3797	0.3816
40⊓	4000 K	0.3861	0.3855
		0.3838	0.3777
		0.4022	0.3858
35H	3500 K	0.4053	0.3942
30H	3300 K	0.4125	0.3977
		0.4091	0.3891
		0.4287	0.3975
30H	3000 K	0.4328	0.4064
300	3000 K	0.4390	0.4086
		0.4347	0.3996
		0.4524	0.4048
27H	2700 K	0.4574	0.4140
2/П	2700 K	0.4633	0.4154
		0.4581	0.4062

	EasyWhite Color Temperatures – 3-Step Ellipse										
Bin Code	сст	Center	Point	Major Axis	Minor Axis	Rotation Angle					
Bill Coue		x	у	а	b	(°)					
57G	5700 K	0.3287	0.3417	0.00738	0.00360	72.0					
50G	5000 K	0.3447	0.3553	0.00840	0.00312	65.0					
40G	4000 K	0.3818	0.3797	0.00939	0.00402	53.7					
35G	3500 K	0.4073	0.3917	0.00927	0.00414	54.0					
30G	3000 K	0.4338	0.4030	0.00834	0.00408	53.2					
27G	2700 K	0.4577	0.4099	0.00834	0.00420	48.5					
22G	2200 K	0.5066	0.4158	0.00980	0.00480	45.5					

	EasyWhite Color Temperatures – 5-Step Ellipse									
Bin Code	сст	Center	Point	Major Axis	Minor Axis	Rotation Angle (°)				
Diff Code		x	у	а	b					
65E	6500 K	0.3123	0.3282	0.01110	0.00550	61.0				
57E	5700 K	0.3287	0.3417	0.01230	0.00600	72.0				
50E	5000 K	0.3447	0.3553	0.01400	0.00520	65.0				
40E	4000 K	0.3818	0.3797	0.01565	0.00670	53.7				
30E	3000 K	0.4338	0.4030	0.01390	0.00680	53.2				

© 2017-2021 Cree LED. The information in this document is subject to change without notice. Cree® and the Cree logo are registered trademarks, and the Cree LED logo is a trademark, of Wolfspeed, Inc. XLamp® and EasyWhite® are registered trademarks of Cree LED. UL® and the UL logo are registered trademarks of UL LLC.

PREMIUM COLOR PERFORMANCE GROUPS - CHROMATICITY (T_J = 85 °C)

XLamp CMA3090 LEDs are tested for chromaticity and placed into one of the regions defined by the following bounding coordinates.

Fidelity

Easy	Vhite Color Ter	nperatures – :	2-Step
Code	сст	x	у
		0.3764	0.3711
L5A	1000.1/	0.3784	0.3787
LJA	4000 K	0.3847	0.3826
		0.3825	0.3748
		0.4022	0.3858
35H	3500 K	0.4053	0.3942
300	3000 K	0.4125	0.3977
		0.4091	0.3891
		0.4287	0.3975
30H	3000 K	0.4328	0.4064
300	3000 K	0.4390	0.4086
		0.4347	0.3996
		0.4524	0.4048
27H	2700 K	0.4574	0.4140
27H	2700 K	0.4633	0.4154
		0.4581	0.4062

EasyWhite Color Temperatures – 2-Step							
Code	сст	x	У				
L7B	3000 K	0.4263	0.3848				
		0.4296	0.3916				
		0.4361	0.3938				
		0.4326	0.3868				
L7C	3000 K	0.4192	0.3754				
		0.4224	0.3823				
		0.4291	0.3847				
		0.4257	0.3777				

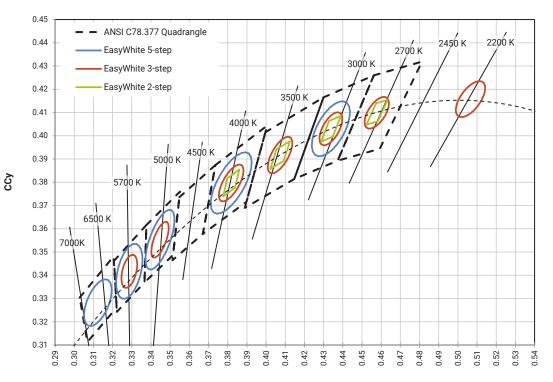
EasyWhite Color Temperatures – 3-Step Ellipse								
Bin Code	сст	Center Point		Major Axis	Minor Axis	Rotation Angle		
		x	у	а	b	(°)		
31Q	3100 K	0.4236	0.3888	0.00848	0.00455	50.3		
30Q	3000 K	0.4305	0.3935	0.00834	0.00408	53.2		
30U	3000 K	0.4274	0.3837	0.00834	0.00408	53.2		

Specialty

© 2017-2021 Cree LED. The information in this document is subject to change without notice. Cree® and the Cree logo are registered trademarks, and the Cree LED logo is a trademark, of Wolfspeed, Inc. XLamp® and EasyWhite® are registered trademarks of Cree LED. UL® and the UL logo are registered trademarks of UL LLC.



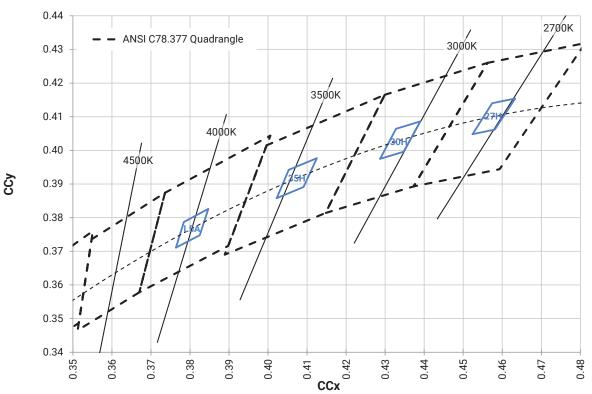
EASYWHITE® BINS PLOTTED ON THE 1931 CIE COLOR SPACE (T_J = 85 °C)



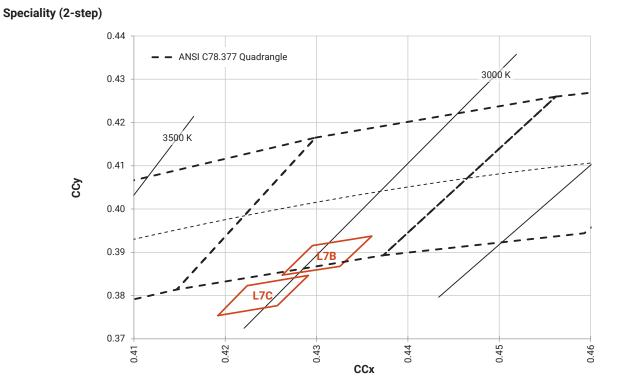
CCx

PREMIUM COLOR BINS PLOTTED ON THE 1931 CIE COLOR SPACE (T₁ = 85 °C)

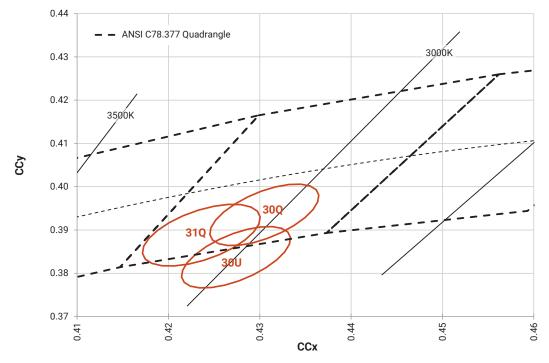




PREMIUM COLOR BINS PLOTTED ON THE 1931 CIE COLOR SPACE (T_J = 85 °C) - CONTINUED



Speciality (3-step)

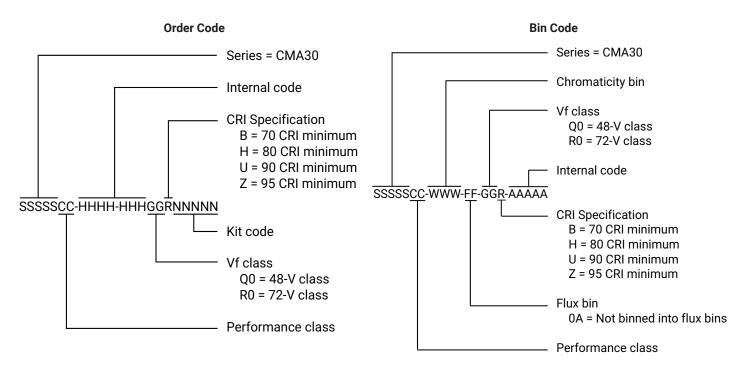


© 2017-2021 Cree LED. The information in this document is subject to change without notice. Cree® and the Cree logo are registered trademarks, and the Cree LED logo is a trademark, of Wolfspeed, Inc. XLamp® and EasyWhite® are registered trademarks of Cree LED. UL® and the UL logo are registered trademarks of UL LLC.



BIN AND ORDER CODE FORMATS

Bin codes and order codes are configured as follows:



MECHANICAL DIMENSIONS

Dimensions are in mm. Tolerances unless otherwise specified: \pm .13 x° \pm 1°

Meaning of LED Marking

M3090Q = 48-V CMA3090 M3090R = 72-V CMA3090

 $X_{1} X_{2} X_{3} X_{4} X_{5}$

X1 CCT

- 1 = 6500 K 2 = 5700 K 3 = 5000 K
- 5 = 4000 K
- 6 = 3500 K
- 7 = 3000 K
- 8 = 2700 K
- A = 2200 K

Х2

M = EasyWhite or

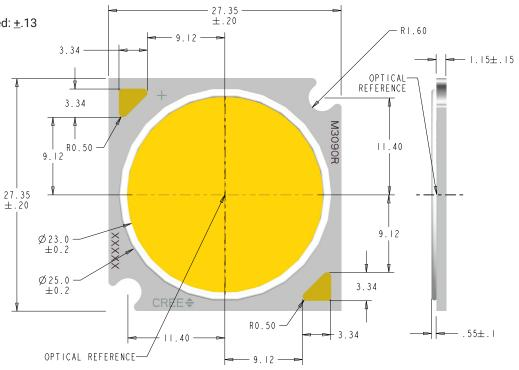
Fidelity LED on the black-body line

- Q = Specialty LED below the black-body line
- U = Specialty LED below the black-body line
- X3 X4 Flux bin

0A = Not binned into flux

- bins
- X5 CRI
 - B = 70 CRI min
 - H = 80 CRI min
 - U = 90 CRI min
 - Z = 95 CRI min

Tc measurement point: either the anode or cathode solder pad

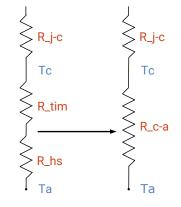


THERMAL DESIGN

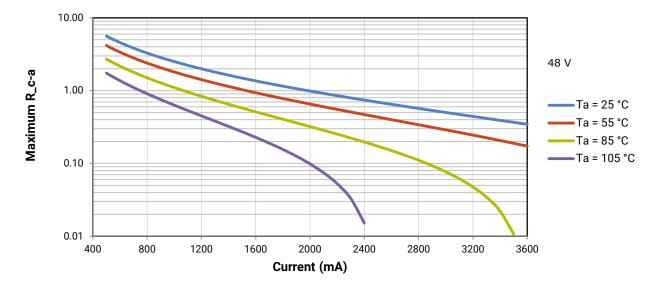
The CMA family of LED arrays can include over a hundred different LED die inside one package, and thus over a hundred different junction temperatures (T_j). Cree LED has intentionally removed junction-temperature-based operating limits and replaced the commonplace maximum T_j calculations with maximum ratings based on forward current (I_F) and case temperature (Tc). No additional calculations are required to ensure that the CMA LED is being operated within its designed limits. LES temperature measurement provides additional verification of good thermal design. Please refer to page 2 for the Operating Limit specification.

There is no need to calculate for T_J inside the package, as the thermal management design process, specifically from solder point (T_{sp}) to ambient (T_a), remains identical to any other LED component. For more information on thermal management of XLamp LEDs, please refer to the Thermal Management application note. For CMU soldering recommendations and more information on thermal interface materials (TIM), LES temperature measurement, and connection methods, please refer to the XLamp CM Family LEDs soldering and handling document.

To keep the CMA3090 LED at or below the maximum rated Tc, the case to ambient temperature thermal resistance (R_c-a) must be at or below the maximum R_c-a value shown on the following graphs, depending on the operating environment. The y-axis in the graphs is a base 10 logarithmic scale.

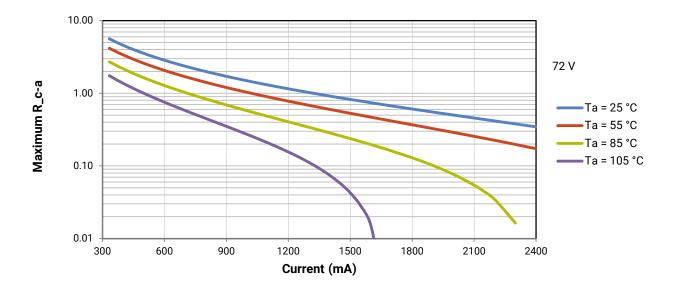


As the figure at right shows, the R_c-a value is the sum of the thermal resistance of the TIM (R_tim) plus the thermal resistance of the heat sink (R_hs).





THERMAL DESIGN - CONTINUED



NOTES

Measurements

The luminous flux, radiant power, chromaticity, forward voltage and CRI measurements in this document are binning specifications only and solely represent product measurements as of the date of shipment. These measurements will change over time based on a number of factors that are not within Cree LED's control and are not intended or provided as operational specifications for the products. Calculated values are provided for informational purposes only and are not intended or provided as specifications.

Pre-Release Qualification Testing

Please read the LED Reliability Overview for details of the qualification process Cree LED applies to ensure long-term reliability for XLamp LEDs and details of Cree LED's pre-release qualification testing for XLamp LEDs. Cree LED did not perform Room Temperature Operating Life (RTOL) testing on the CMA3090 LED.

Lumen Maintenance

Cree LED now uses standardized IES LM-80-08 and TM-21-11 methods for collecting long-term data and extrapolating LED lumen maintenance. For information on the specific LM-80 data sets available for this LED, refer to the public LM-80 results document.

Please read the Long-Term Lumen Maintenance application note for more details on Cree LED's lumen maintenance testing and forecasting. Please read the Thermal Management application note for details on how thermal design, ambient temperature, and drive current affect the LED junction temperature.

RoHS Compliance

The levels of RoHS restricted materials in this product are below the maximum concentration values (also referred to as the threshold limits) permitted for such substances, or are used in an exempted application, in accordance with EU Directive 2011/65/EC (RoHS2), as implemented January 2, 2013. RoHS Declarations for this product can be obtained from your Cree LED representative or from the Product Ecology section of the Cree LED website.

REACh Compliance

REACh substances of very high concern (SVHCs) information is available for this product. Since the European Chemical Agency (ECHA) has published notice of their intent to frequently revise the SVHC listing for the foreseeable future, please contact a Cree LED representative to insure you get the most up-to-date REACh SVHC Declaration. REACh banned substance information (REACh Article 67) is also available upon request.

UL® Recognized Component

This product meets the requirements to be considered a UL Recognized Component with Level 4 enclosure consideration. The LED package or a portion thereof has been investigated as a fire and electrical enclosure per ANSI/UL 8750.

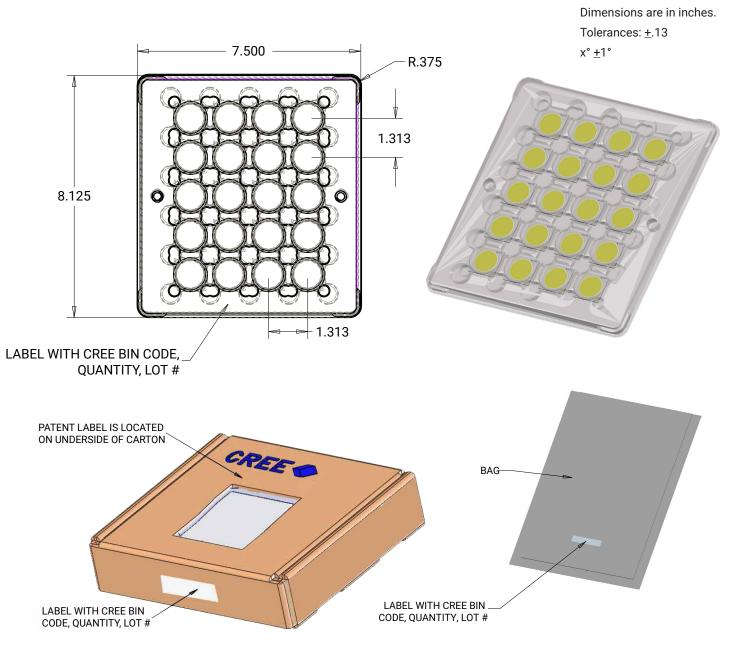
Vision Advisory

WARNING: Do not look at an exposed lamp in operation. Eye injury can result. For more information about LEDs and eye safety, please refer to the LED Eye Safety application note.



PACKAGING

Cree LED CMA3090 LEDs are packaged in trays of 20. Five trays are sealed in an anti-static bag and placed inside a carton, for a total of 100 LEDs per carton. Each carton contains 100 LEDs from the same performance bin.



CLD-DS163 REV 6A 24

X-ON Electronics

Largest Supplier of Electrical and Electronic Components

Click to view similar products for High Power LEDs - White category:

Click to view products by Cree manufacturer:

Other Similar products are found below :

LTW-K140SZR40_B42180-08_STW8Q2PA-R5-HA_LTPL-P00DWS57_LTW-K140SZR30_LZP-D0WW00-0000_SZ5-M1-WW-C8-V1/V3-FA_LTW-K140SZR57_LTW-K140SZR27_BXRE-50C2001-C-74_MP-5050-8100-27-80_MP-5050-6100-65-80_MP-5050-6100-40-80_MP-5050-6100-30-80_KW DPLS32.SB-6H6J-E5P7-EG-Z264_L1V1-507003V500000_KW DMLS33.SG-Z6M7-EBVFFCBB46-8E8G-700-S ASMT-MW05-NMNS1_KW DPLS33.KD-HIJG-D30D144-HN-22C2-120-S_KW DDLM31.EH-5J6K-A737-W4A4-140-R18_GW_ JTLRS1.CM-K1LW-XX57-1-100-Q-R33_KW DDLM31.EH-5J6K-A636-W4A4-140-R18_KW DDLM31.EH-5J6K-A131-W4A4-140-R18_ SML-LXL8047MWCTR/3_L2C5-40HG1203E0900_JB3030AWT-P-U27EA0000-N0000001_JK3030AWT-P-U30EA0000-N0000001_JK3030AWT-P-U27EA0000-N0000001_JK3030AWT-P-U30EA0000-N0000001_JK3030AWT-P-U27EB0000-N0000001_JK3030AWT-P-H30EB0000-N0000001_XPGBWT-HE-0000-00JE5_GW JCLPS2.EM-H3H8-A131-1-65-2-R33_GW PUSTA1.PM-PAPC-XX53-1-1050-R18_BXRE-30E4000-C-83_BXRE-50C6501-D-84_BXRE-27E1000-B-83_BXRE-30G0800-D-83_BXRE-50C4001-B-84_BXRH-40E4000-F-83_BXRH-27G4000-F-83_BXRE-27E4000-B-83_BXRE-27E4000-C-83_BXRE-27G30H0-D-82_BXRE-27G4000-B-83_BXRE-40E1000-B-83_BXRE-40E6500-D-83_BXRH-27E1000-B-83_BXRH-27E4000-F-83_BXRE-27E1000-B-83_BXRE-27E4000-F-83_BXRE-27E1000-B-83_BXRE-27E4000-F-83_BXRE-27E1000-B-83_BXRE-27E4000-F-83_BXRE-27E1000-B-83_BXRE-27E4000-F-83_BXRE-27E1000-B-83_BXRE-27E4000-F-83_BXRE-27E1000-B-83_BXRE-27E4000-F-83_BXRE-27E1000-B-83_BXRE-27E4000-F-83_BXRE