XLamp[®] CMU2236 LED



PRODUCT DESCRIPTION

The XLamp[®] CMU LED family delivers • industry-leading performance in commonlyavailable package and LES sizes. The CMU family delivers up to 10% higher LPW . than the previous generation CMT family . while retaining mechanical and optical . compatibility with CMT. XLamp CMU LEDs • are optimized for premium indoor lighting . applications, including track, spot and • downlight, as well as outdoor lighting.

FEATURES

- 22-mm optical source
- Available in 70-, 80-, 90-, and 95-minimum CRI options
- EasyWhite® 2-, 3- and 5-step binning
- Premium Color 2- and 3-step binning
- Forward voltage option: 36-V class
- 85 °C binning and characterization
- Maximum drive current: 2640 mA
- 115° viewing angle, uniform chromaticity profile
- Top-side solder connections •
- RoHS and REACh compliant •
- UL[®] recognized component (E349212)

TABLE OF CONTENTS

Characteristics 2
Operating Limits2
Flux Characteristics, EasyWhite® Order
Codes and Bins 3
Flux Characteristics, Premium Color Order
Codes and Bins 4
Relative Spectral Power Distribution,
EasyWhite® LEDs5
Relative Spectral Power Distribution,
Premium Color LEDs 6
Electrical Characteristics 8
Relative Luminous Flux9
Typical Spatial Distribution9
Performance Groups - Chromaticity 10
Premium Color Performance Groups -
Chromaticity 11
EasyWhite [®] Bins Plotted on the 1931 CIE
Color Space 12
Premium Color Bins Plotted on the 1931
CIE Color Space 13
Bin and Order Code Formats14
Mechanical Dimensions15
Thermal Design 16
Notes 17
Packaging18

(F

Cree LED / 4400 Silicon Drive / Durham, NC 27703 USA / +1.919.313.5330 / www.cree-led.com

CHARACTERISTICS

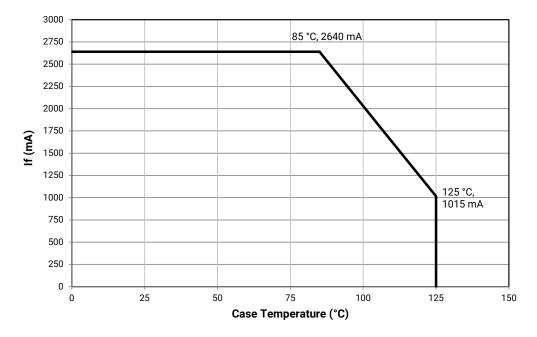
Characteristics	Unit	Minimum	Typical	Maximum
Viewing angle (FWHM)	degrees		115	
ESD withstand voltage (JEDEC JS-001-2012)	V		Class 3A	
DC forward current	mA			2640*
Reverse current	mA			0.1
Forward voltage (@ 990 mA, 85 °C)	V		33.7	37.5
Forward voltage (@ 990 mA, 25 °C)	V		34.4	38.2

* Refer to the Operating Limits section.

OPERATING LIMITS

The maximum current rating of the CMU2236 depends on the case temperature (Tc) when the LED has reached thermal equilibrium under steady-state operation. The graphs shown below assume that the system design employs good thermal management (thermal interface material and heat sink) and may vary when poor thermal management is employed. Either solder pad shown in the Mechanical Dimensions section on page 15 can be used as the Tc measurement point.

Another important factor in good thermal management is the temperature of the Light Emitting Surface (LES). Cree LED recommends a maximum LES temperature of 140 °C to ensure optimal LED lifetime. Please refer to the Thermal Design section on page 16 for more information on LES temperature measurement.



FLUX CHARACTERISTICS, EASYWHITE[®] ORDER CODES AND BINS ($I_F = 990 \text{ mA}, T_J = 85 \text{ °C}$)

The following table provides order codes for XLamp CMU2236 LEDs. For a complete description of the order code nomenclature, please see the Bin and Order Code Formats section (page 14).

Nominal	С	RI	Minimum Luminous	Typical Luminous		2-Step		3-Step		5-Step
ССТ	Min.	Тур	Flux (lm)	Flux (lm)	Group	Order Code	Group	Order Code	Group	Order Code
6500 K	70	73	5932	6244					65E	CMU2236-0000- 000N0B0A65E
0300 K	80	82	5383	5666			65G	CMU2236-0000- 000N0H0A65G		
	70	73	5884	6194					57E	CMU2236-0000- 000N0B0A57E
5700 K	80	82	5340	5621			57G	CMU2236-0000- 000N0H0A57G		CMU2236-0000- 000N0H0A57E
	90	92	4698	4945			57G	CMU2236-0000- 000N0U0A57G		
	70	73	5884	6194					50E	CMU2236-0000- 000N0B0A50E
5000 K	80	82	5340	5621			50G	CMU2236-0000- 000N0H0A50G		
	90	92	4567	4808			50G	CMU2236-0000- 000N0U0A50G		
	70	73	5818	6124					40E	CMU2236-0000- 000N0B0A40E
4000 K	80	82	5279	5557	40H	CMU2236-0000- 000N0H0A40H	40G	CMU2236-0000- 000N0H0A40G		
	90	92	4543	4782	40H	CMU2236-0000- 000N0U0A40H	40G	CMU2236-0000- 000N0U0A40G		
3500 K	80	82	5236	5512	35H	CMU2236-0000- 000N0H0A35H	35G	CMU2236-0000- 000N0H0A35G		
3300 K	90	92	4538	4777	35H	CMU2236-0000- 000N0U0A35H	35G	CMU2236-0000- 000N0U0A35G		
	70	73	5673	5971					30E	CMU2236-0000- 000N0B0A30E
3000 K	80	82	5148	5419	30H	CMU2236-0000- 000N0H0A30H	30G	CMU2236-0000- 000N0H0A30G		
	90	92	4476	4712	30H	CMU2236-0000- 000N0U0A30H	30G	CMU2236-0000- 000N0U0A30G		
2700 K	80	82	4937	5196	27H	CMU2236-0000- 000N0H0A27H	27G	CMU2236-0000- 000N0H0A27G		
2700 K	90	92	4303	4530	27H	CMU2236-0000- 000N0U0A27H	27G	CMU2236-0000- 000N0U0A27G		
2200 K	80	82	4347	4575			22G	CMU2236-0000- 000N0H0A22G		

Notes

- Cree LED maintains a tolerance of ±7% on flux and power measurements, ±0.005 on chromaticity (CCx, CCy) measurements and a tolerance of ±2 on CRI measurements. See the Measurements section (page 17).
- For 80 CRI minimum LEDs, CRI R9 minimum is 0 with a ±2 tolerance. For 90 CRI minimum LEDs, CRI R9 typical is 60.

FLUX CHARACTERISTICS, PREMIUM COLOR ORDER CODES AND BINS (I_F = 990 mA, T_J = 85 °C)

Fidelity

Nominal	CF	RI*	Minimum	Typical		2-Step		
CCT	Min.	Тур	Luminous Flux (Im)	Luminous Flux (Im)	Group	Order Code		
4000 K	95	98	4103	4319	40H	CMU2236-0000-000N0Z0A40H		
3500 K	95	98	4083	4298	35H	CMU2236-0000-000N0Z0A35H		
3000 K	95	98	3964	4173	30H	CMU2236-0000-000N0Z0A30H		
2700 K	95	98	3774	3972	27H	CMU2236-0000-000N0Z0A27H		

Specialty

Nominal	С	RI	Minimum Typical		2-Step		3-Si	tep		
CCT	Min.	Тур	Luminous Flux (Im)	Luminous Flux (Im)	Group	Order Code	Group	Order Code	Group	Order Code
3100 K	90	92	4275	4500			31Q	CMU2236-0000- 000N0U0A31Q		
3000 K	90	92	4386	4618			30Q	CMU2236-0000- 000N0U0A30Q		
3000 K	90	92	4207	4429					30U	CMU2236-0000- 000N0U0A30U

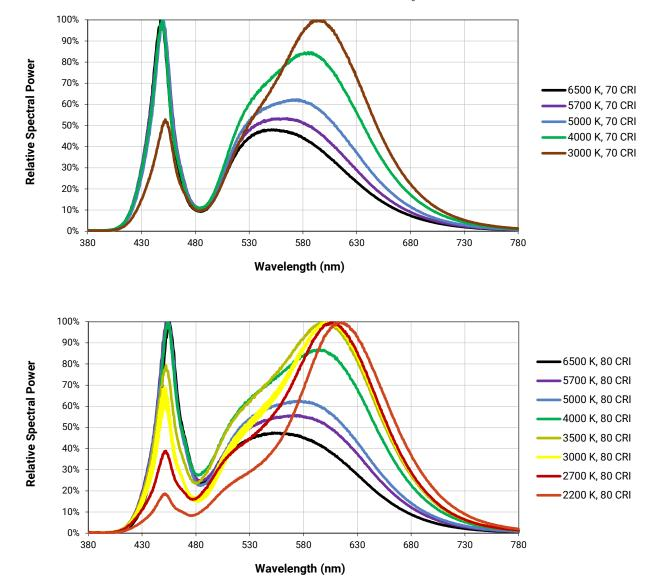
Notes

For 80 CRI minimum LEDs, CRI R9 minimum is 0 with a ±2 tolerance. For 90 CRI minimum LEDs, CRI R9 typical is 60.

[•] Cree LED maintains a tolerance of ±7% on flux and power measurements, ±0.005 on chromaticity (CCx, CCy) measurements and a tolerance of ±2 on CRI measurements. See the Measurements section (page 17).

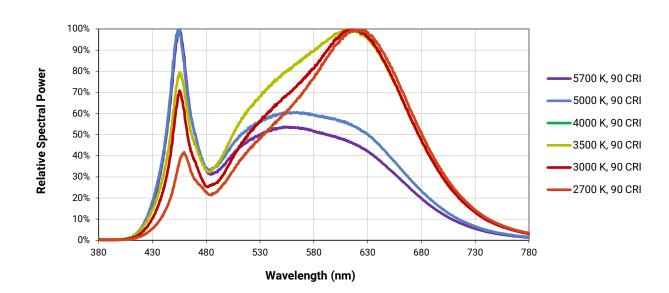


RELATIVE SPECTRAL POWER DISTRIBUTION, EASYWHITE® LEDS



The following graphs are the result of a series of pulsed measurements at 990 mA and T₁ = 85 °C.



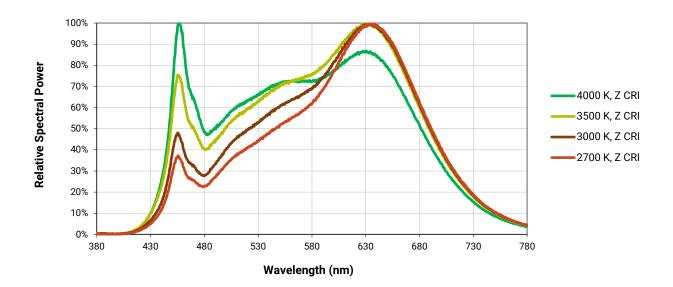


RELATIVE SPECTRAL POWER DISTRIBUTION, EASYWHITE® LEDS - CONTINUED

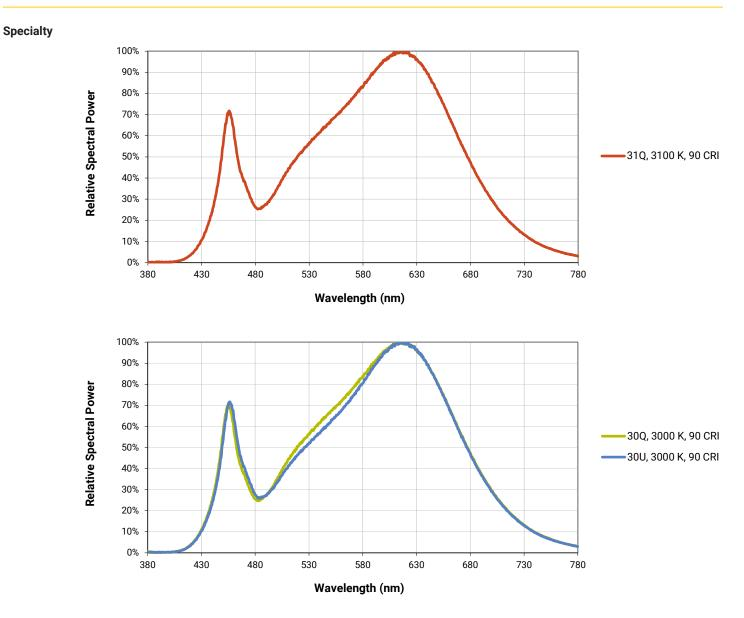
RELATIVE SPECTRAL POWER DISTRIBUTION, PREMIUM COLOR LEDS

The following graphs are the result of a series of pulsed measurements at 990 mA and T₁ = 85 °C.

Fidelity



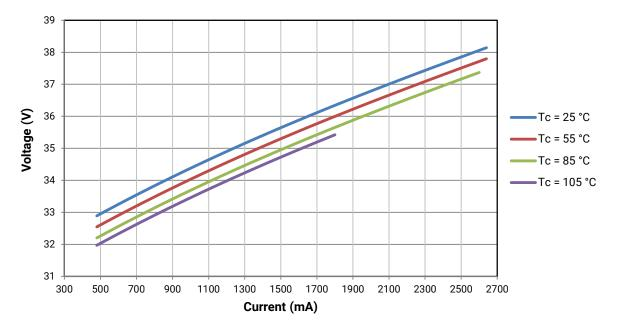
RELATIVE SPECTRAL POWER DISTRIBUTION, PREMIUM COLOR LEDS - CONTINUED





ELECTRICAL CHARACTERISTICS

The following graph is the result of a series of steady-state measurements.



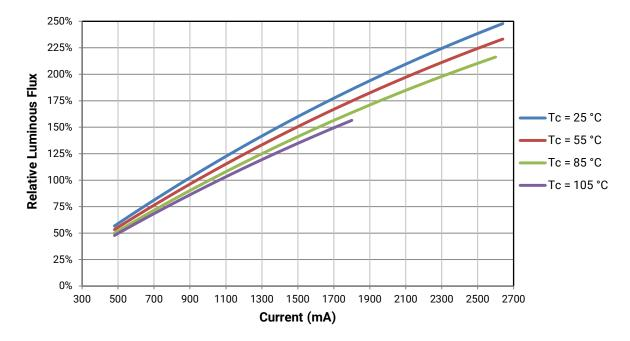


RELATIVE LUMINOUS FLUX

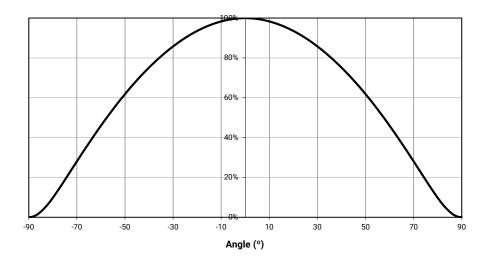
The relative luminous flux values provided below are the ratio of:

- · Measurements of CMU2236 at steady-state operation at the given conditions, divided by
- Flux measured during binning, which is a pulsed measurement at 990 mA at T_J = 85 °C.

For example, at steady-state operation of Tc = 55 °C, $I_F = 1500$ mA, the relative luminous flux ratio is 150% in the chart below. A CMU2236 LED that measures 5196 Im during binning will deliver 7794 Im (5196 * 1.50) at steady-state operation of Tc = 55 °C, $I_F = 1500$ mA.



TYPICAL SPATIAL DISTRIBUTION



© 2020-2021 Cree LED. The information in this document is subject to change without notice. Cree[®] and the Cree logo are registered trademarks, and the Cree LED logo is a trademark, of Wolfspeed, Inc. XLamp[®] and EasyWhite[®] are registered trademarks of Cree LED. UL[®] and the UL logo are registered trademarks of UL LLC.



PERFORMANCE GROUPS - CHROMATICITY (T_J = 85 °C)

XLamp CMU2236 LEDs are tested for chromaticity and placed into one of the regions defined by the following bounding coordinates.

Easy	EasyWhite Color Temperatures – 2-Step								
Code	сст	x	у						
		0.3777	0.3739						
40H	4000 K	0.3797	0.3816						
40H	4000 K	0.3861	0.3855						
		0.3838	0.3777						
		0.4022	0.3858						
35H	3500 K	0.4053	0.3942						
301	3200 K	0.4125	0.3977						
		0.4091	0.3891						
		0.4287	0.3975						
30H	3000 K	0.4328	0.4064						
30H	3000 K	0.4390	0.4086						
		0.4347	0.3996						
		0.4524	0.4048						
27H	2700 K	0.4574	0.4140						
2/П	2700 K	0.4633	0.4154						
		0.4581	0.4062						

	EasyWhite Color Temperatures – 3-Step Ellipse									
Bin Code	сст	Center	Point	Major Axis	Minor Axis	Rotation Angle				
Bin Code	CCI	x	у	а	b	(°)				
65G	6500 K	0.3123	0.3282	0.00666	0.00330	61.0				
57G	5700 K	0.3287	0.3417	0.00738	0.00360	72.0				
50G	5000 K	0.3447	0.3553	0.00840	0.00312	65.0				
40G	4000 K	0.3818	0.3797	0.00939	0.00402	53.7				
35G	3500 K	0.4073	0.3917	0.00927	0.00414	54.0				
31Q	3100 K	0.4236	0.3888	0.00848	0.00455	50.3				
30G	3000 K	0.4338	0.4030	0.00834	0.00408	53.2				
30Q	3000 K	0.4305	0.3935	0.00834	0.00408	53.2				
30U	3000 K	0.4274	0.3837	0.00834	0.00408	53.2				
27G	2700 K	0.4577	0.4099	0.00834	0.00420	48.5				
22G	2200 K	0.5066	0.4158	0.00980	0.00480	45.5				



PERFORMANCE GROUPS - CHROMATICITY (T_J = 85 °C) - CONTINUED

	EasyWhite Color Temperatures – 5-Step Ellipse									
Bin Code CCT	сст	Center	r Point	Major Axis	Minor Axis	Rotation Angle				
Bill Coue		x	у	а	b	(°)				
65E	6500 K	0.3123	0.3282	0.01110	0.00550	61.0				
57E	5700 K	0.3287	0.3417	0.01230	0.00600	72.0				
50E	5000 K	0.3447	0.3553	0.01400	0.00520	65.0				
40E	4000 K	0.3818	0.3797	0.01565	0.00670	53.7				
30E	3000 K	0.4338	0.4030	0.01390	0.00680	53.2				

PREMIUM COLOR PERFORMANCE GROUPS - CHROMATICITY (T_J = 85 °C)

XLamp CMU2236 LEDs are tested for chromaticity and placed into one of the regions defined by the following bounding coordinates.

Fidelity

EasyWhite Color Temperatures – 2-Step								
Code	сст	x	у					
		0.3777	0.3739					
40H	4000 K	0.3797	0.3816					
40日	4000 K	0.3861	0.3855					
		0.3838	0.3777					
		0.4022	0.3858					
35H	3500 K	0.4053	0.3942					
300		0.4125	0.3977					
		0.4091	0.3891					
		0.4287	0.3975					
30H	00001/	0.4328	0.4064					
300	3000 K	0.4390	0.4086					
		0.4347	0.3996					
		0.4524	0.4048					
27H	2700 K	0.4574	0.4140					
2/11	2700 K	0.4633	0.4154					
		0.4581	0.4062					

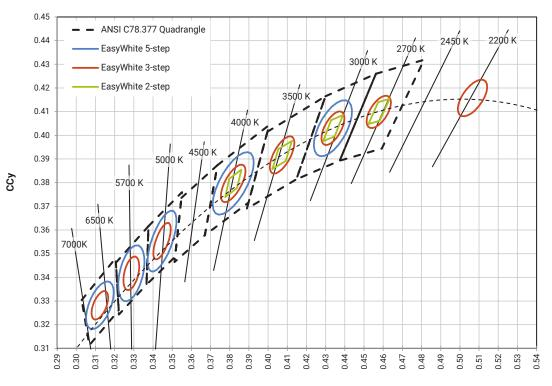
Specialty

EasyWhite Color Temperatures – 3-Step Ellipse								
Bin Code	сст	Cente	r Point	Major Axis	Minor Axis	Rotation Angle		
Bill Code	661	x	у	а	b	(°)		
31Q	3100 K	0.4236	0.3888	0.00848	0.00455	50.3		
30Q	3000 K	0.4305	0.3935	0.00834	0.00408	53.2		
30U	3000 K	0.4274	0.3837	0.00834	0.00408	53.2		

© 2020-2021 Cree LED. The information in this document is subject to change without notice. Cree® and the Cree logo are registered trademarks, and the Cree LED logo is a trademark, of Wolfspeed, Inc. XLamp® and EasyWhite® are registered trademarks of Cree LED. UL® and the UL logo are registered trademarks of UL LLC.

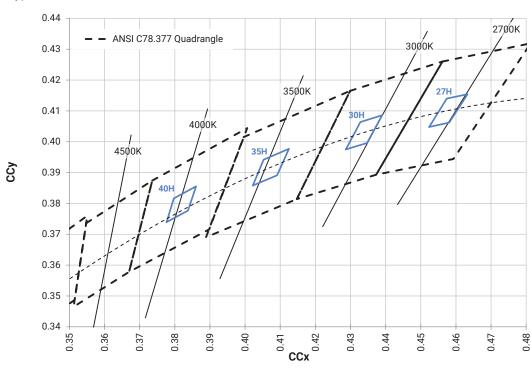


EASYWHITE® BINS PLOTTED ON THE 1931 CIE COLOR SPACE (T₁ = 85 °C)

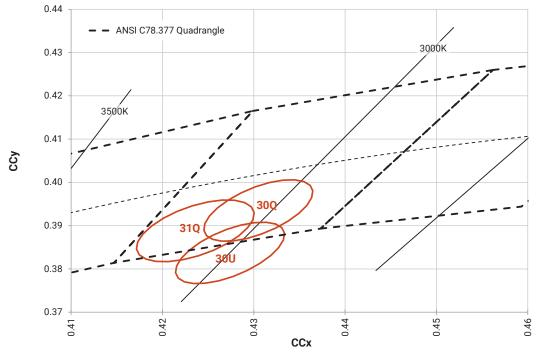


CCx

PREMIUM COLOR BINS PLOTTED ON THE 1931 CIE COLOR SPACE ($T_1 = 85 \text{ °C}$)



Speciality (3-step)



© 2020-2021 Cree LED. The information in this document is subject to change without notice. Cree® and the Cree logo are registered trademarks, and the Cree LED logo is a trademark, of Wolfspeed, Inc. XLamp® and EasyWhite® are registered trademarks of Cree LED. UL® and the UL logo are registered trademarks of UL LLC.

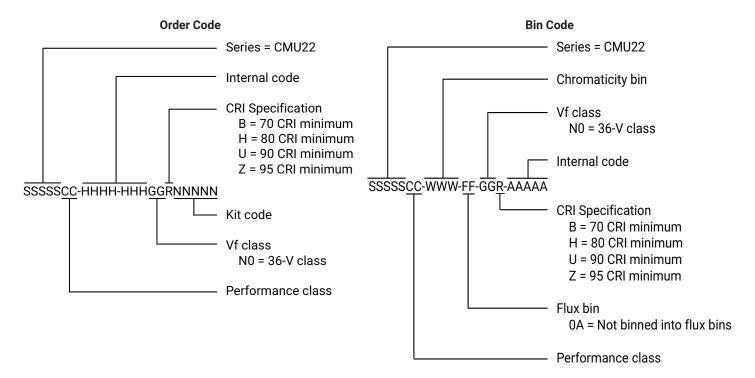


Fidelity (2-step)



BIN AND ORDER CODE FORMATS

Bin codes and order codes are configured as follows:



MECHANICAL DIMENSIONS

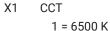
Dimensions are in mm. Tolerances unless otherwise specified: ±.13

x° ± 1°

Meaning of LED marking

U2236N = 36-V CMU2236

 $X_1 X_2 X_3 X_4 X_5$



- 2 = 5700 K
- 3 = 5000 K
- 5 = 4000 K
- 6 = 3500 K
- 7 = 3000 K
- 8 = 2700 K
- A = 2200 K
- Х2
- M = EasyWhite LED on the black-body line
- Q = Specialty LED below the black-body line
- U = Specialty LED below the black-body line

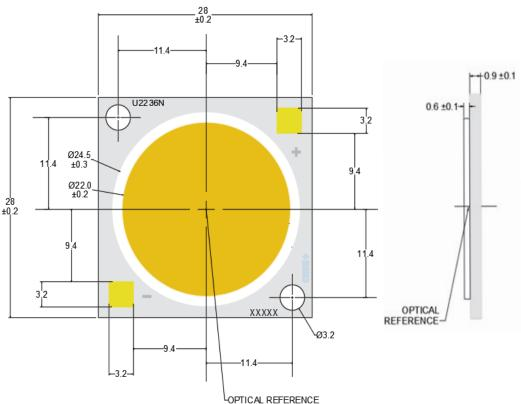
```
X3 Flux bin
```

```
Χ4
```

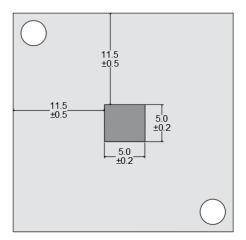
```
0A = Not binned into flux
bins
```

- X5 CRI
 - B = 70 CRI min
 - H = 80 CRI min
 - U = 90 CRI min
 - Z = 95 CRI min

Tc measurement point: either the anode or cathode solder pad



To assist in identifying the LED, CMU2236 LEDs provide a 2D barcode, positioned on the back of the LED, as shown in the following diagram. For a complete description of the bar code format, please refer to the XLamp CM Family LEDs soldering and handling document.

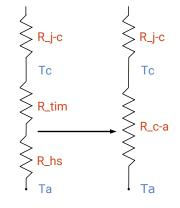


THERMAL DESIGN

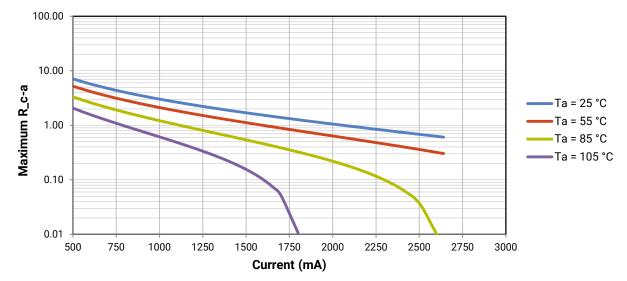
The CMU family of LED arrays can include over a hundred different LED die inside one package, and thus over a hundred different junction temperatures (T_j). Cree LED has intentionally removed junction-temperature-based operating limits and replaced the commonplace maximum T_j calculations with maximum ratings based on forward current (I_F) and case temperature (Tc). No additional calculations are required to ensure the CMU LED is being operated within its designed limits. LES temperature measurement provides additional verification of good thermal design. Please refer to page 2 for the Operating Limit specification.

There is no need to calculate for T_J inside the package, as the thermal management design process, specifically from solder point (T_{sp}) to ambient (T_a), remains identical to any other LED component. For more information on thermal management of XLamp LEDs, please refer to the Thermal Management application note. For CMU soldering recommendations and more information on thermal interface materials (TIM), LES temperature measurement, and connection methods, please refer to the XLamp CM Family LEDs soldering and handling document.

To keep the CMU2236 LED at or below the maximum rated Tc, the case to ambient temperature thermal resistance (R_c-a) must be at or below the maximum R_c-a value shown on the following graph, depending on the operating environment. The y-axis in the graph is a base 10 logarithmic scale.



As the figure at right shows, the R_c-a value is the sum of the thermal resistance of the TIM (R_tim) plus the thermal resistance of the heat sink (R_hs).



NOTES

Measurements

The luminous flux, radiant power, chromaticity, forward voltage and CRI measurements in this document are binning specifications only and solely represent product measurements as of the date of shipment. These measurements will change over time based on a number of factors that are not within Cree LED's control and are not intended or provided as operational specifications for the products. Calculated values are provided for informational purposes only and are not intended or provided as specifications.

Pre-Release Qualification Testing

Please read the LED Reliability Overview for details of the qualification process Cree LED applies to ensure long-term reliability for XLamp LEDs and details of Cree LED's pre-release qualification testing for XLamp LEDs. Cree LED did not perform Room Temperature Operating Life (RTOL) testing on the CMU2236 LED.

Lumen Maintenance

Cree LED now uses standardized IES LM-80-08 and TM-21-11 methods for collecting long-term data and extrapolating LED lumen maintenance. For information on the specific LM-80 data sets available for this LED, refer to the public LM-80 results document.

Please read the Long-Term Lumen Maintenance application note for more details on Cree LED's lumen maintenance testing and forecasting. Please read the Thermal Management application note for details on how thermal design, ambient temperature, and drive current affect the LED junction temperature.

RoHS Compliance

The levels of RoHS restricted materials in this product are below the maximum concentration values (also referred to as the threshold limits) permitted for such substances, or are used in an exempted application, in accordance with EU Directive 2011/65/EC (RoHS2), as implemented January 2, 2013. RoHS Declarations for this product can be obtained from your Cree LED representative or from the Product Ecology section of the Cree LED website.

REACh Compliance

REACh substances of very high concern (SVHCs) information is available for this product. Since the European Chemical Agency (ECHA) has published notice of their intent to frequently revise the SVHC listing for the foreseeable future, please contact a Cree LED representative to insure you get the most up-to-date REACh SVHC Declaration. REACh banned substance information (REACh Article 67) is also available upon request.

UL® Recognized Component

This product meets the requirements to be considered a UL Recognized Component with Level 4 enclosure consideration. The LED package or a portion thereof has been investigated as a fire and electrical enclosure per ANSI/UL 8750.

Vision Advisory

WARNING: Do not look at an exposed lamp in operation. Eye injury can result. For more information about LEDs and eye safety, please refer to the LED Eye Safety application note.

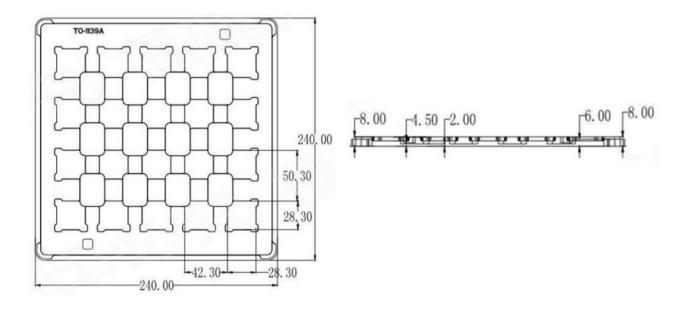


PACKAGING

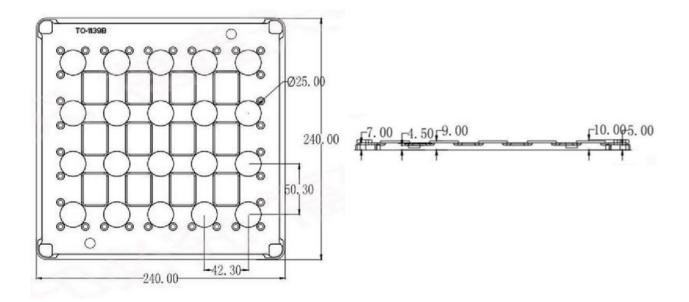
CMU2236 LEDs are packaged in trays of 20. Five trays are sealed in an anti-static bag and placed inside an inner box, for a total of 100 LEDs per box. Each box contains LEDs from the same performance bin. Eight boxes are placed inside a carton, for a total of 800 LEDs per carton.

Dimensions are in mm. Tolerances: ± 0.5 mm

Load Tray

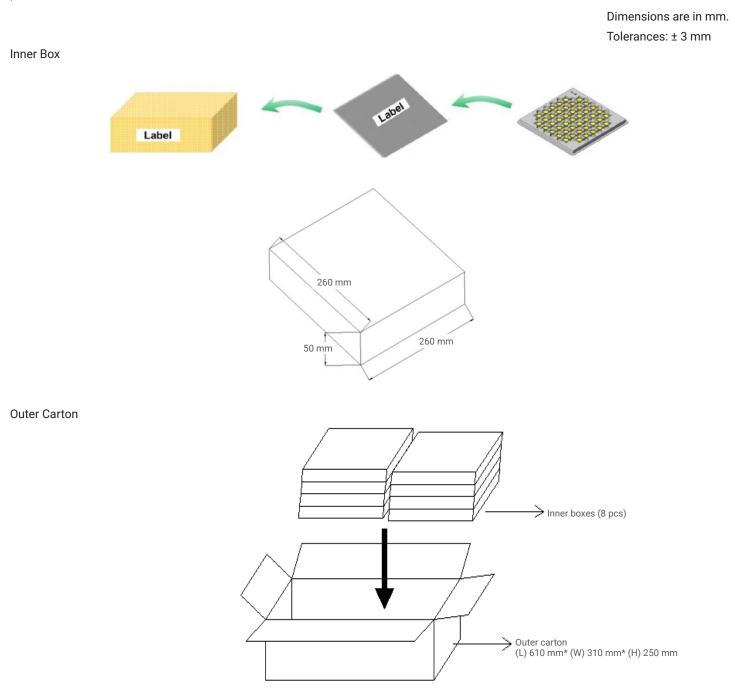


Upper Tray



PACKAGING - CONTINUED

CMU2236 LEDs are packaged in trays of 20. Five trays are sealed in an anti-static bag and placed inside an inner box, for a total of 100 LEDs per box. Each box contains LEDs from the same performance bin. Eight boxes are placed inside a carton, for a total of 800 LEDs per carton.



X-ON Electronics

Largest Supplier of Electrical and Electronic Components

Click to view similar products for High Power LEDs - White category:

Click to view products by Cree manufacturer:

Other Similar products are found below :

LTW-K140SZR40 B42180-08 STW8Q2PA-R5-HA LTPL-P00DWS57 LTW-K140SZR30 LZP-D0WW00-0000 SZ5-M1-WW-C8-V1/V3-FA LTW-K140SZR57 LTW-K140SZR27 BXRE-50C2001-C-74 MP-5050-8100-27-80 MP-5050-6100-65-80 MP-5050-6100-50-80 MP-5050-6100-40-80 MP-5050-6100-30-80 KW DPLS32.SB-6H6J-E5P7-EG-Z264 L1V1-507003V500000 KW DMLS33.SG-Z6M7-EBVFFCBB46-8E8G-700-S GW PSLT33.PM-LYL3-XX56-1-G3 ASMT-MW05-NMNS1 KW DPLS33.KD-HIJG-D30D144-HN-22C2-120-S KW DDLM31.EH-5J6K-A737-W4A4-140-R18 GW JTLRS1.CM-K1LW-XX57-1-100-Q-R33 KW DDLM31.EH-5J6K-A636-W4A4-140-R18 KW DDLM31.EH-5J6K-A131-W4A4-140-R18 GW PSLT33.PM-LYL3-XX57-1-G3 SML-LXL8047MWCTR/3 L2C5-40HG1203E0900 JB3030AWT-P-U27EA0000-N0000001 JK3030AWT-P-U30EA0000-N0000001 JK3030AWT-P-B40EB0000-N0000001 JK3030AWT-P-H30EB0000-N0000001 JK3030AWT-P-U30EA0000-N0000001 JK3030AWT-P-U30EB0000-N0000001 XPGBWT-HE-0000-00JE5 GW JCLPS2.EM-H3H8-A131-1-65-2-R33 GW PUSTA1.PM-PAPC-XX53-1-1050-R18 GW CSSRM2.PM-N3N5-XX53-1 GW P9LMS1.EM-NRNU-30S7-0-200-R18 GW PSLPS1.EC-KSKU-5R8T-1 LTPL-M03614ZS50-F1 LTW-2835SZK65 LTW-3030AQL40 LTW-3030AZL40-EU LTW-3030BSL42 LTW-3030DZL30 LTW-3030SZK40 LTW-3030SZK65 LTW-5630AQL27