# Cree<sup>®</sup> P4 LED CP41B-RDS/ADS CP41B-RFS/AFS CP41B-RHS/AHS

CREE 🔶

#### **PRODUCT DESCRIPTION**

This revolutionary package design allows the lighting designer to reduce the number of LEDs required and provide a more uniform and unique illuminated appearance than with other LED solutions.

This is possible through the efficient optical-package design and highcurrent capabilities. The low-profile package can be easily coupled with reflectors or lenses to efficiently distribute light and provide the desired lit appearance. This product family employs green and blue LED materials, which allows designers to match the color of many lighting applications such as vehicle signal lamps and amusement lighting.

## FEATURES

- Size (mm): 7.6 x 7.6
- Color and Typical Dominant Wavelength: Red (628nm) Amber(591nm)
- Luminous Flux (mlm)

CP41B-RDS:(4400-11000) CP41B-RFS:(4400-11000) CP41B-RHS:(4400-13200) CP41B-ADS:(4400-11000) CP41B-AFS:(5500-13200) CP41B-AHS:(5500-13200)

- Lead Free
- RoHS Compliant

#### **APPLICATIONS**

- Channel Letter
- Amusement

# ABSOLUTE MAXIMUM RATINGS ( $T_A = 25^{\circ}C$ )

Items	Symbol	Absolute Maximum Rating	Unit		
		Red/Amber			
Forward Current	I <sub>F</sub>	70 Note1	mA		
Peak Forward Current Note2	I <sub>FP</sub>	200	mA		
Reverse Voltage	V <sub>R</sub>	5	V		
Power Dissipation	P <sub>D</sub>	210	mW		
Operation Temperature	T <sub>opr</sub>	-40 ~ +100	°C		
Storage Temperature	T <sub>stg</sub>	-40 ~ +100	°C		
Lead Soldering Temperature	T <sub>sol</sub>	Max. 260°C for 5 sec. max. (3 mm from the base of the epoxy bulb)			
Electrostatic Discharge Classification (MIL-STD-883E)	ESD	Class 2			

#### Note:

1. A heat sink is recommended if the device is operated at ambient temperatures higher than 25°C.

2. Pulse width  $\leq 0.1$  msec, duty  $\leq 1/10$ .

# **TYPICAL ELECTRICAL & OPTICAL CHARACTERISTICS (T<sub>A</sub> = 25^{\circ}C)**

Characteristics		Color	Symbol	Condition	Unit	Minimum	Typical	Maximum
Forward Voltage	Red/Amber		V <sub>F</sub>	$I_{F} = 70 \text{ mA}$	V		2.5	3.0
Reverse Current		Red/Amber		$V_{R} = 5 V$	μA			100
Deminent Wayslength		Red	$\lambda_{_{D}}$	$I_{F} = 70 \text{ mA}$	nm	620	628	637
Dominant Wavelength		Amber	$\lambda_{\rm D}$	$I_{F} = 70 \text{ mA}$	nm	584	591	599
		CP41B-RDS (40 degree)	Φ <sub>v</sub>	$I_{F} = 70 \text{ mA}$	mlm	4400	7000	
	Red	CP41B-RFS (70 degree)	Φ <sub>v</sub>	$I_{F} = 70 \text{ mA}$	mlm	4400	7500	
Luminous Flux		CP41B-RHS (100 degree)	Φ <sub>v</sub>	$I_{F} = 70 \text{ mA}$	mlm	4400	8000	
Lummous Flux		CP41B-ADS (40 degree)	Φ <sub>v</sub>	$I_{_F} = 70 \text{ mA}$	mlm	4400	6500	
	Amber	CP41B-AFS (70 degree)	Φ <sub>v</sub>	$I_{F} = 70 \text{ mA}$	mlm	5500	7500	
		CP41B-AHS (100 degree)	Φ <sub>v</sub>	$I_{F} = 70 \text{ mA}$	mlm	5500	8000	
		CP41B-RDS/ADS	201/2	$I_{F} = 70 \text{ mA}$	deg		40	
50% Power Angle		CP41B-RFS/AFS	201/2	$I_{F} = 70 \text{ mA}$	deg		70	
		CP41B-RHS/AHS	201/2	$I_{F} = 70 \text{ mA}$	deg		100	

# FLUX BIN LIMIT ( $I_F = 70 \text{ mA}$ )

Red

#### CP41B-RDS/RFS (40/70 degree)

Bin Code	Min.(mlm)	Max.(mlm)
LO	4400	5500
M0	5500	6600
NO	6600	8730
PO	8730	11000

#### CP41B-RHS (100 degree)

Bin Code	Min.(mlm)	Max.(mlm)
LO	4400	5500
MO	5500	6600
NO	6600	8730
PO	8730	11000
Q0	11000	13200

#### Amber

#### CP41B-ADS (40 degree)

Bin Code	Min.(mlm)	Max.(mlm)
L0	4400	5500
MO	5500	6600
NO	6600	8730
P0	8730	11000

#### CP41B-AFS/AHS (70/100 degree)

Bin Code	Min.(mlm)	Max.(mlm)
MO	5500	6600
NO	6600	8730
PO	8730	11000
Q0	11000	13200

 $\bullet$  Tolerance of measurement of luminous flux is  $\pm 15\%$ 

# COLOR BIN LIMIT ( $I_F = 70 \text{ mA}$ )

Red		
Bin Code	Min.(nm)	Max.(nm)
RE	620	637

Amber							
Bin Code	Min.(nm)	Max.(nm)					
A2	584	587					
A3	587	590					
A4	590	593					
A5	593	596					
A6	596	599					

• Tolerance of measurement of dominant wavelength is  $\pm 1$  nm

# VF BIN LIMIT ( $I_F = 70 \text{ mA}$ )

Red		
Bin Code	Min.(V)	Max.(V)
23	2.0	2.2
24	2.2	2.4
25	2.4	2.6
26	2.6	2.8
27	2.8	3.0

• Tolerance of measurement of VF is  $\pm 0.05$ V.

#### Amber

Bin Code	Min.(V)	Max.(V)
23	2.0	2.2
24	2.2	2.4
25	2.4	2.6
26	2.6	2.8
27	2.8	3.0

# **ORDER CODE TABLE\***

	Viewier	Luminous Flux (mlm)		Dominant Wavelength				
Color	Kit Number	Viewing Angle	Min.	Max.	Color Bin	Min. (nm)	Color Bin	Max. (nm)
Red	CP41B-RDS-CL0P0EE4	40	4400	11000	RE	620	RE	637
Red	CP41B-RDS-CM0P0EE4	40	5500	11000	RE	620	RE	637

	Viewing	Luminous Flux (mlm)		Dominant Wavelength				
Color	Kit Number	Viewing Angle	Min.	Max.	Color Bin	Min. (nm)	Color Bin	Max. (nm)
Red	CP41B-RFS-CL0P0EE4	70	4400	11000	RE	620	RE	637
Red	CP41B-RFS-CM0P0EE4	70	5500	11000	RE	620	RE	637
Red	CP41B-RFS-CN0P0EE4	70	6600	11000	RE	620	RE	637

Color	Kit Number	Viewing Angle	Luminous Flux (mlm)		Dominant Wavelength			
			Min.	Max.	Color Bin	Min. (nm)	Color Bin	Max. (nm)
Red	CP41B-RHS-CL0Q0EE4	100	4400	13200	RE	620	RE	637
Red	CP41B-RHS-CM0Q0EE4	100	5500	13200	RE	620	RE	637
Red	CP41B-RHS-CN0Q0EE4	100	6600	13200	RE	620	RE	637

Color	Kit Number	Viewing Angle	Luminous Flux (mlm)		Dominant Wavelength			
			Min.	Max.	Color Bin	Min. (nm)	Color Bin	Max. (nm)
Amber	CP41B-ADS-CL0P0264	40	4400	11000	A2	584	A6	599
Amber	CP41B-ADS-CM0P0354	40	5500	11000	A3	587	A5	596
Amber	CP41B-ADS-CM0P0454	40	5500	11000	A4	590	A5	596

Color	Kit Number	Viewing Angle	Luminous Flux (mlm)		Dominant Wavelength			
			Min.	Max.	Color Bin	Min. (nm)	Color Bin	Max. (nm)
Amber	CP41B-AFS-CM0Q0264	70	5500	13200	A2	584	A6	599
Amber	CP41B-AFS-CN0Q0354	70	6600	13200	A3	587	A5	596
Amber	CP41B-AFS-CN0Q0454	70	6600	13200	A4	590	A5	596

Color	Kit Number	Viewing Angle	Luminous Flux (mlm)		Dominant Wavelength			
			Min.	Max.	Color Bin	Min. (nm)	Color Bin	Max. (nm)
Amber	CP41B-AHS-CM0Q0264	100	5500	13200	A2	584	A6	599
Amber	CP41B-AHS-CN0Q0354	100	6600	13200	A3	587	A5	596
Amber	CP41B-AHS-CN0Q0454	100	6600	13200	A4	590	A5	596

Notes:

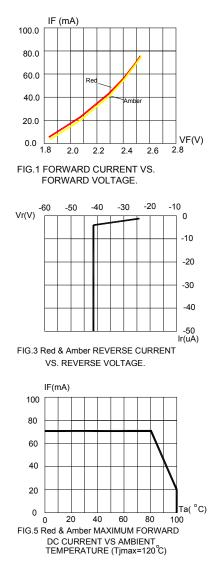
1. The above kit numbers represent order codes which include multiple flux-bin and color-bin codes. Only one flux-bin code and one color-bin code will be shipped on each reel. And single flux-bin code, single color bin-codes will not be orderable.

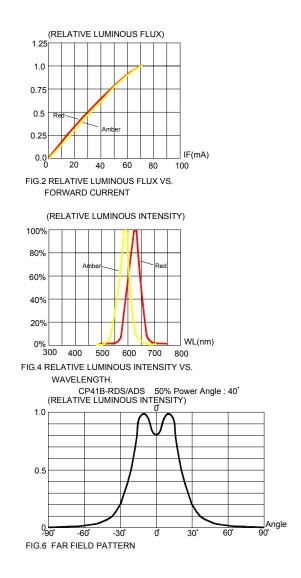
2. Please refer to the "Cree LED Lamp Reliability Test Standards" document for reliability test conditions.

3. Please refer to the "Cree LED Lamp Soldering & Handling" document for information about how to use this LED product safely.



#### GRAPHS



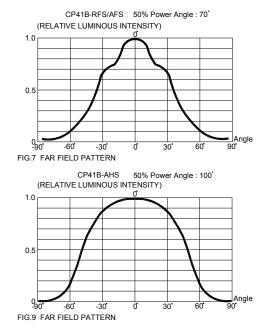


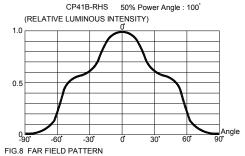
The above data are collected from statistical figures that do not necessarily correspond to the actual parameters of each single LED. Hence, these data will be changed without further notice.



Cree P4 LED CP41B-RDS/ADS CP41B-RFS/RFS CP41B-RHS/AHS

#### **GRAPHS**





The above data are collected from statistical figures that do not necessarily correspond to the actual parameters of each single LED. Hence, these data will be changed without further notice.



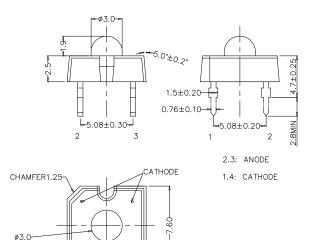
#### **MECHANICAL DIMENSIONS**

All dimensions are in mm. Tolerance is  $\pm 0.25$  mm unless otherwise noted.

An epoxy meniscus extend about 1.5 mm down the leads.

All metal burr dimension is 0.2 mm max.

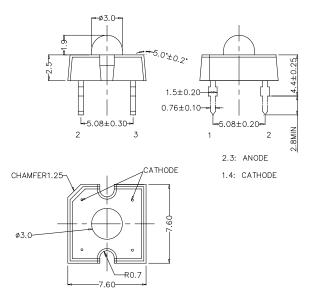
#### CP41B-RDS/ADS:



-R0.7

7.60

CP41B-RFS/AFS:



#### NOTES

#### **RoHS** Compliance

The levels of environmentally sensitive, persistent biologically toxic (PBT), persistent organic pollutants (POP), or otherwise restricted materials in this product are below the maximum concentration values (also referred to as the threshold limits) permitted for such substances, or are used in an exempted application, in accordance with EU Directive 2002/95/ EC on the restriction of the use of certain hazardous substances in electrical and electronic equipment (RoHS), as amended through April 21, 2006.

#### Vision Advisory Claim

Users should be cautioned not to stare at the light of this LED product. The bright light can damage the eye.



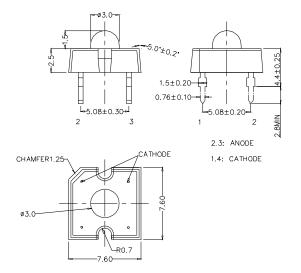
#### **MECHANICAL DIMENSIONS**

All dimensions are in mm. Tolerance is  $\pm 0.25$  mm unless otherwise noted.

An epoxy meniscus extend about 1.5 mm down the leads.

All metal burr dimension is 0.2 mm max.

CP41B-RHS/AHS:



#### **NOTES**

#### RoHS Compliance

The levels of environmentally sensitive, persistent biologically toxic (PBT), persistent organic pollutants (POP), or otherwise restricted materials in this product are below the maximum concentration values (also referred to as the threshold limits) permitted for such substances, or are used in an exempted application, in accordance with EU Directive 2002/95/ EC on the restriction of the use of certain hazardous substances in electrical and electronic equipment (RoHS), as amended through April 21, 2006.

#### Vision Advisory Claim

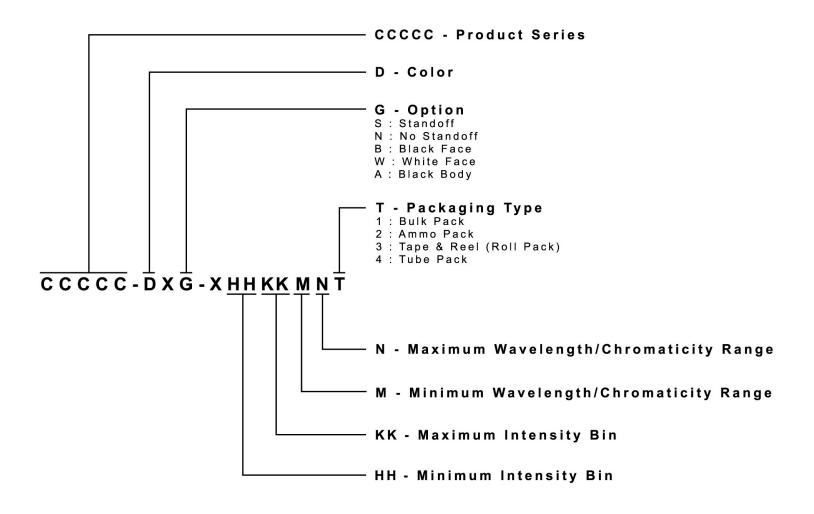
Users should be cautioned not to stare at the light of this LED product. The bright light can damage the eye.



## KIT NUMBER SYSTEM

All dimensions in mm.Cree LED lamps are tested and sorted into performance bins. A bin is specified by ranges of color, forward voltage, and brightness. Sorted LEDs are packaged for shipping in various convenient options. Please refer to the "Cree LED Lamp Packaging Standard" document for more information about shipping and packaging options.

Cree LEDs are sold by order codes in combinations of bins called kits. Order codes are configured in the following manner:

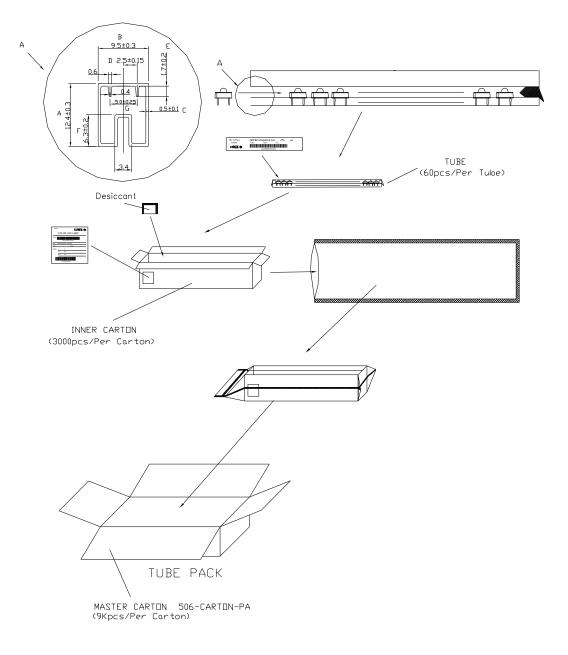




## PACKAGING

#### **Features:**

- The LEDs are packed in cardboard boxes after packaging in normal or anti-electrostatic bags.
- Cardboard boxes will be used to protect the LEDs from mechanical shock during transportation.
- The boxes are not water resistant, and they must be kept away from water and moisture.
- The Tube Pack type of packaging.
- Max 60 pcs per tube.



# **X-ON Electronics**

Largest Supplier of Electrical and Electronic Components

Click to view similar products for Standard LEDs - Through Hole category:

Click to view products by Cree manufacturer:

Other Similar products are found below :

LTL-10234W LTL-10254W LTL-1214A LTL-2231AT LTL2H3HRKL13 LTL-3251A LTL-4262N LTL-433P LTL-5234 LTL87HTBK LTW-87HD4B 7383/V7C3-BSTA-L/PR3/MS 1254-10SDRDS530-A3 HLMP-3507-D00B1 1L0532V23G0TD001 LO566UHR3-70G-A3 LP379PPG1C0G0300001 SLR-342MC3F SLX-LX3044GD SLX-LX3044ID SLX-LX3044YD 1.90690.3330000 SSS-LX4673ID-410B 1L0532Y24I0TD001 264-7SYGD/S530-E2 HLMP1385 LTL-10224W LTL-1224A LTL-1BEHJ-012 LTL-2251AT LTL-403HR LTL-4222 LU7-E-B 4380H1 TLHY44K1L2 HLMP-3451-D0000 HLMP-EL08-XYK00 L53SRC/E-Z L-7679C1ZGC 4302T1-5V 4306D23 4363D1/5 WP1503SRC/J4 WP153GDT WP153YDT WP1543SGC WP1543SRC/D WP1543SURC WP53MGD WP7113HD