


UHD1110-FKA: RGB SMD LED



PRODUCT DESCRIPTION

The UHD1110 full-color RGB LED offers • a high-intensity light output and a wide • viewing angle. The compact 1.0mm x 1.0mm package allows for a very high resolution screen and is designed to work in a wide array of environmental conditions. Cree LED PLCC full-color RGB LEDs are suited for indoor video screen, decorative lighting and amusement applications.

FEATURES

- Size (mm): 1.0 x 1.0
- Dominant Wavelength
 Red (619 624nm)
 Green (523 536nm)
 Blue (465 472nm)
- Luminous Intensity (mcd) Red (56-101)@ 5mA Green (71-140)@ 5mA Blue (16-32)@ 5mA
- Moisture Sensitivity Level: 5a
- Lead-Free
- · RoHS Compliant
- Matte Surface
- No crosstalk
- · High contrast

APPLICATIONS

- Full-Color Video Screen
- Decorative Lighting
- Amusement

Cree LED / 4400 Silicon Drive / Durham, NC 27703 USA / +1.919.313.5330 / www.cree-led.com

ABSOLUTE MAXIMUM RATINGS (T_A = 25°C)

la sur s	Oursel of		11-34		
Items	Symbol	R	G	В	Unit
Forward Current Note 1	I _F	10	10	10	mA
Peak Forward Current Note 2	I _{FP}	60	48	48	mA
Reverse Voltage	V _R	5	5	5	V
Power Dissipation	P _D	25	36	36	mW
Operation Temperature	T _{opr}		°C		
Storage Temperature	T _{stg}		°C		
Junction Temperature	T,	110	110	110	°C
Junction/ambient	R _{THJA}	310	340	290	°C/W
Junction/solder point	R _{THJS}	210	240	200	°C/W

Note:

1. Single-color light

2. Pulse width ≤ 0.1 msec, duty $\leq 1/10$.

TYPICAL ELECTRICAL & OPTICAL CHARACTERISTICS ($T_A = 25^{\circ}C$)

Characteristics	Condition	Symbol		Unit			
Characteristics	Condition		R	G	В	onit	
Dominant Wavelength	I _F = 5mA	$\lambda_{_{DOM}}$	619~624	523~536	465~472	nm	
Spectral bandwidth at 50% I _{REL} max	I _F = 5mA	Δλ	24	38	28	nm	
Forward Voltage	I _F = 5 mA	V _{F(avg)}	1.9	2.9	2.9	V	
		V _{F(max)}	2.5	3.6	3.6	V	
Luminous Intensity	I ₌ = 5 mA	I _{V(min)}	56	71	16	mcd	
	i _F – STIIA	I _{V(avg)}	78	106	24	mcd	
Reverse Current (max)	V _R = 5 V	I _R	10	10	10	μΑ	

* Continuous reverse voltage can cause LED damage.

INTENSITY BIN LIMIT

	Red (5 mA)		Green (5 mA) Blue (5 m/			Blue (5 mA))		
Bin Code	Min.(mcd)	Max.(mcd)	Bin Code Min.(mcd) M		Max.(mcd)	Bin Code	Min.(mcd)	Max.(mcd)	
L	56	71	А	71	90	3r3q	16	20	
3c3b	64	81	3a4	81	101	L5	18	22	
А	71	90	В	90	112	3p3n	20	25	
3a4	81	101	56	101	126	L6	22	28	
			С	112	140	3m3k	25	32	

* Tolerance of measurement of luminous intensity is ±10%.

COLOR BIN LIMIT

	Red (5 mA)			Green (5 mA)			Blue (5 mA)		
Bin Code	Min.(nm)	Max.(nm)	Bin Code	Min.(nm)	Max.(nm)	Bin Code	Min.(nm)	Max.(nm)	
RB	619	624	GQ	523	526	BM	465	468	
			g2e	525	528	b1p	467	470	
			GT	527	530	BQ	469	472	
			g3e	529	532				
			gt	531	534				
			g4t	533	536				

* Tolerance of measurement of dominant wavelength is ±1 nm.

ORDER CODE TABLE

	Color	Luminous Int	Dominant Wavelength (nm)					
Kit Number		Min.	Max.	Color Bin	Min.(nm)	Color Bin	Max. (nm)	Package
	Red	Any 1 Intensity bin from L(56) - 3a4(101)		RB	619	RB	624	Reel
UHD1110-FKA-CL1A13r3q1BBQFMF3	Green	Any 1 Intensity bin from A(71) - C(140)		Any conse	ecutive 3nm v	vithin GQ(52	3)-g4t(536)	Reel
	Blue	Any 1 Intensity bin from 3r3q(16) - 3m3k(32)		Any conse	ecutive 3nm v	vithin BM(46	5)-BQ(472)	Reel

Notes:

.

.

The above kit numbers represent order codes that include multiple intensity-bin and color-bin codes. Only one intensity-bin code and one color-bin code will be shipped on each bulk. Single intensity-bin code and single color-bin codes will not be orderable.

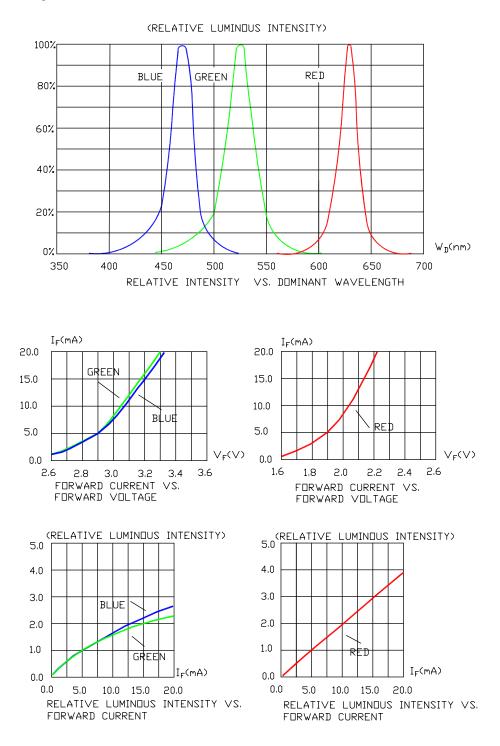
Please refer to the HB LED Lamp Reliability Test Standards document for reliability test conditions.

• Please refer to the HB LED Lamp Soldering & Handling document for information about how to use this LED product safely.



GRAPHS

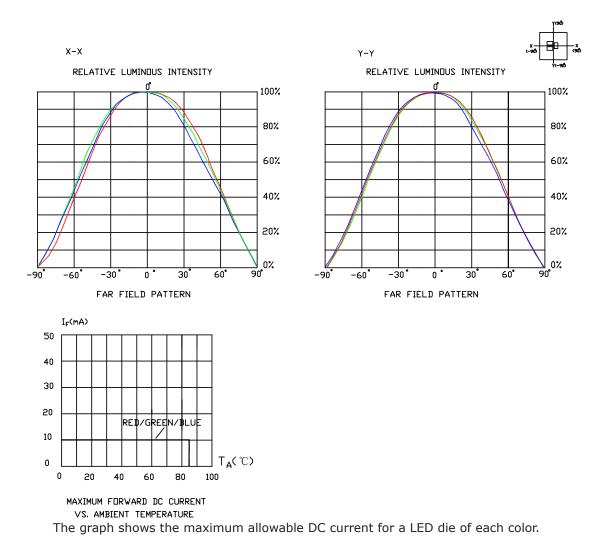
The data below are collected from statistical figures that do not necessarily correspond to the actual parameters of each single LED. Hence, these data will be changed without further notice.





GRAPHS

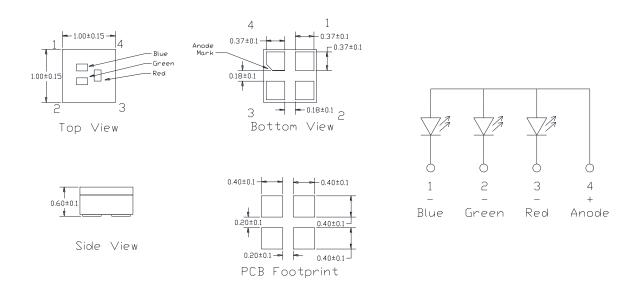
The data below are collected from statistical figures that do not necessarily correspond to the actual parameters of each single LED. Hence, these data will be changed without further notice.



MECHANICAL DIMENSIONS

All dimensions are in mm.

Tolerance of measurement of the dimension is ±0.1.



NOTES

RoHS Compliance

The levels of RoHS restricted materials in this product are below the maximum concentration values (also referred to as the threshold limits) permitted for such substances, or are used in an exempted application, in accordance with EU Directive 2011/65/EC (RoHS2), as implemented January 2, 2013. RoHS Declarations for this product can be obtained from your Cree LED representative or from the Product Ecology section of the Cree LED website.

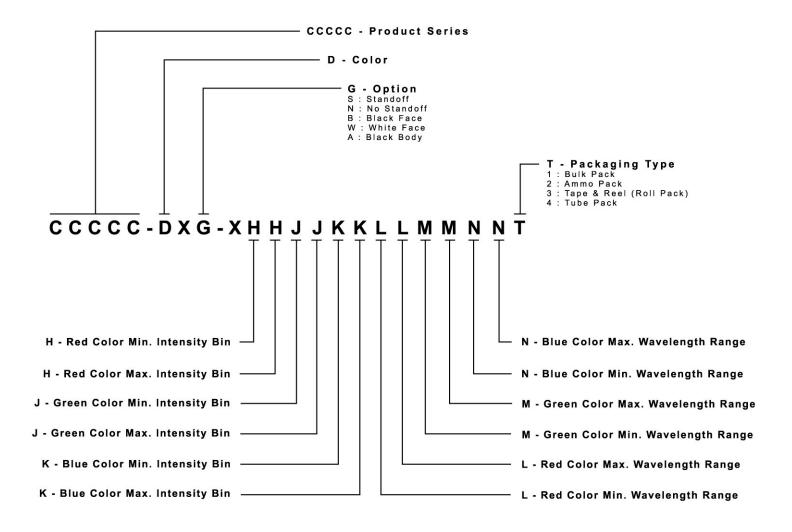
Vision Advisory

WARNING: Do not look at an exposed lamp in operation. Eye injury can result.

KIT NUMBER SYSTEM

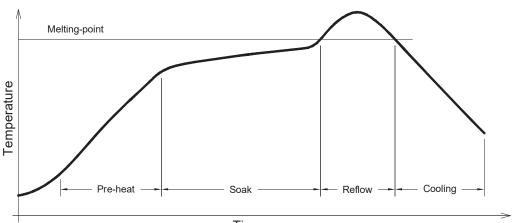
Cree LED lamps are tested and sorted into performance bins. A bin is specified by ranges of color, forward voltage, and brightness.

Cree LEDs are sold by order codes in combinations of bins called kits. Order codes are configured in the following manner:



REFLOW SOLDERING

- The UHD1110-FKA is rated as a MSL 5a product.
- After opening the sealed bag, the SMD LED must be stored under the condition<30°C and<60%RH. Under these conditions, the SMD LEDs must be used (subject to reflow) within 24 hours after bag opening, and baking 24-hour/80°C is required when exceeding 24 hours. Note that baking must only be done once.
- The temperature profile is as below.



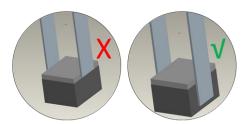
Time

Use only with UHD1110-FKA

Solder
Average ramp-up rate = 4°C/s max
Preheat time = 120s max
Soak temperature = 155-175°C
Soak time = 60-100s max
Peak temperature = 235-245°C max
Duration above 217°C is 60s max
Ramp-down rate = 6°C/s max

NOTES

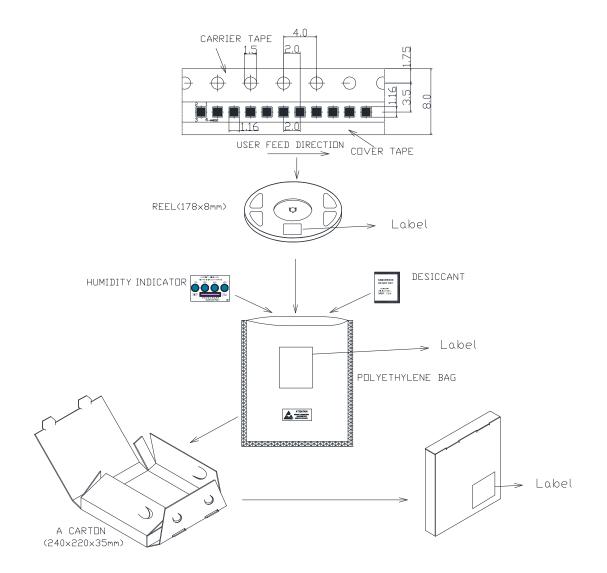
- The packaging sizes of this model is very small and the resin is still soft after solidification. Users are required to handle with care. Never touch the resin surface of SMD products.
- To avoid damaging the product's surface and interior device, it is recommended to choose a special nozzle to pick up the SMD products during the process of SMT production.touch the package by hand is not suggested and avoid scratch on device surface. The following method is necessary:





PACKAGING

- The UHD1110-FKA is rated as a MSL 5a product.
- The boxes are not water resistant and they must be kept away from water and moisture.
- The LEDs are packed in cardboard boxes after packaging in normal or anti-electrostatic bags.
- Cardboard boxes will be used to protect the LEDs from mechanical shocks during transportation.
- The reel pack is applied in SMD LED.
- Max 10000 pcs per reel.



X-ON Electronics

Largest Supplier of Electrical and Electronic Components

Click to view similar products for Standard LEDs - SMD category:

Click to view products by Cree manufacturer:

Other Similar products are found below :

LTST-C19GD2WT LTST-N683GBEW LTW-170ZDC LTW-M140SZS40 598-8110-100F 598-8170-100F 598-8610-202F 67-22VRVGC/TR8 AAAF5060QBFSEEZGS HLMP-6305-L0011 ALMD-LB36-SV002 APT1608QGW 15-21UYC/S530-A3/TR8 EASV1803BA0 LG M67K-H1J2-24-0-2-R18-Z LS A676-P2S1-1 SML-512VWT86A SML-LX0606SISUGC/A SML-LXL1307SRC-TR SML-LXR851SIUPGUBC LT1ED53A FAT801-S AM27ZGC03 APB3025SGNC APFA3010SURKCGKQBDC APHK1608VGCA APT2012QGW CLX6D-FKB-CN1R1H1BB7D3D3 LTST-C250KGKT LTW-020ZDCG LTW-21TS5 LTW-220DS5 JANTXM19500/521-02 UYGT801-S 42-21UYC/S530-A3/TR8 LO T67F-V1AB-24-1 YGFR411-H SML-LX0402IC-TR CMDA20AYAA7D1S CMDA16AYDR7A1X 339-1SURSYGW/S530-A2 598-8040-100F 598-8070-100F 598-8140-100F 598-8610-200F EAPL3527GA5 67-11/BHC-M1N2B8Y/2A0 SML-LXL1209SYC/ATR EASV3020YGA0 EAST16086YA5