

DIN Rail Mount 17.5 mm MUS/MUSF 80 AC/DC Part number 84872151



- Control relays monitoring their own power supply
 MUS: Over/undervoltage control

Selectable latching (memory) function

- MUSF : Over/undervoltage control
 Adjustable time delays
- Control in 50 Hz, 60 Hz or DC
- True RMS measurement
- LED status indication

Туре	Functions	Controlled ranges
84872151 MUS/MUSF 80 AC/DC	Under/Overvoltage control in window mode	20 →80 V AC/DC
MOO/MOO! GO / NO/DO	onder/overvollage control in window mode	20 700 7 70720

Specifications		
Supply		
Polarity with DC voltage	•	
Galvanic isolation of power supply/measurement	No No	
Immunity from micro power cuts	10 ms	
Inputs and measuring circuit		
Frequency of measured signal	0 Hz, 50 60 Hz	
Max. measuring cycle time	250 ms/True RMS measurement	

Max. measuring cycle time	250 ms/True RMS measurement
Display precision	±10 % of full scale
Repetition accuracy with constant parameters	± 0,5 %
Measuring error with voltage drift	< 1 % across the whole range
Measuring error with temperature drift	± 0,05 % / °C

Timing

Delay on thresold crossing Tt	0,1 →10 sec (0, +10 %)
Repetition accuracy with constant parameters	± 0,5 %
Reset time	1,5 s
Delay on pick-up	500 ms in AC / 1 s in DC

Output

Type of output	1 single pole changeover relay	
Type of contacts	No cadmium	
Maximum breaking voltage	250 V AC/DC	
Max. breaking current	5 A AC/DC	
Min. breaking current	10 mA / 5 V DC	
Electrical life (number of operations)	ectrical life (number of operations) 1 x 10 ⁵	
Breaking capacity (resistive)	1250 VA AC	
Maximum rate	360 operations/hour at full load	
Operating categories acc. to IEC/EN 60947-5-1	AC 12, AC 13, AC 14, AC 15, DC 12, DC 13, DC 14	
Mechanical life (operations) 30 x 10 ⁶		

Insulation

Nominal insulation voltage IEC/EN 60664-1	250 V
Insulation coordination (IEC/EN 60664-1)	Overvoltage category III: degree of pollution 3
Rated impulse withstand voltage (IEC/EN 60664-1)	4 KV (1,2 / 50 µs)
Dielectric strength (IEC/EN 60664-1)	2 KV AC 50 Hz 1 min
Insulation resistance (IEC/EN 60664-1)	> 500 MΩ / 500 V DC

General characteristics		
Display power supply	Green LED	
Display relay	Yellow LED	
Casing	17,5 mm	
Mounting	On 35 mm symmetrical DIN rail, IEC/EN 60715	
Mounting position All positions		
Material : enclosure plastic type VO to UL94 standard	terial : enclosure plastic type VO to UL94 standard Incandescent wire test according to IEC 60695-2-11 & NF EN 60695-2-11	
Protection (IEC/EN 60529)	Terminal block : IP 20 Casing : IP 30	
Connecting capacity IEC/EN 60947-1	Rigid: $1 \times 4^2 - 2 \times 2.5^2 \text{ mm}^2$ 1 x 11 AWG - 2 x 14 AWG Flexible with ferrules: $1 \times 2.5^2 - 2 \times 1.5^2 \text{ mm}^2$	

02/11/2015 www.crouzet.com

	1 x 14 AWG - 2 x 16 AWG
Max. tightening torques IEC/EN 60947-1	0,6 →1 Nm / 5,3 →8,8 Lbf.In
Operating temperature IEC/EN 60068-2	-20 →+50 °C
Storage temperature IEC/EN 60068-2	-40 →70 °C
Humidity IEC/EN 60068-2-30	2 x 24 hr cycle 95 % RH max. without condensation 55 °C
Vibrations according to IEC/EN60068-2-6	10 →150 Hz, A = 0.035 mm
Shocks IEC/EN 60068-2-6	5 g

Standards

Product standard	IEC/EN 6025561
Electromagnetic compatibility (EMC)	IEC/EN 61000-6-1, IEC/EN 61000-6-2, IEC/EN 61000-6-3, IEC/EN 61000-6-4
Certifications	UL, CSA, GL
Marking CE (LVD) 73/23/EEC - EMC 89/336/EEC	
Conformity with environmental directives RoHS, WEEE	

Supply

Supply voltage Un	24 →48 V AC/DC
Operating range	15 →100 V AC/DC
AC supply voltage frequency	50 / 60 Hz ± 10 %
Power consumption at Un	3.9 VA in AC/1.6 W in DC

Inputs and measuring circuit

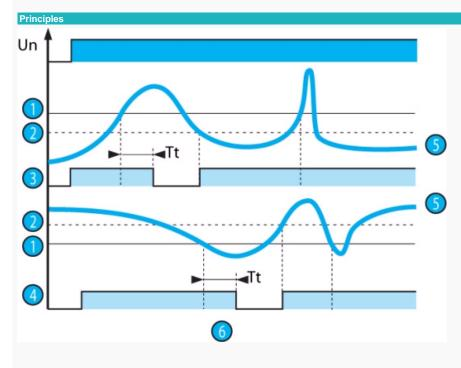
Threshold adjustment	20 →80 V AC/DC
Hysteresis	5 →20 % of threshold (MUS)
	3 % (fixed) of threshold (MUSF)
	1 ()

General characteristics

Weight	80 q
	5

Accessories

Description	Code
Removable sealable cover for 17.5 mm casing	84800000



The under or overvoltage threshold value is set by a graduated potentiometer by reading the Un scale to be monitored directly.

The hysteresis is set by a graduated potentiometer from 5 to 20 % of the preset threshold. The hysteresis value cannot be higher than the extremes of the measurement range.

In overvoltage mode, if the controlled voltage exceeds the preset threshold for longer than the time set on the front face (0.1 to 10 s), the output relay opens and LED R is extinguished. During the time delay, this LED flashes.

Once the voltage falls below the threshold value minus the hysteresis, the relay closes instantaneously.

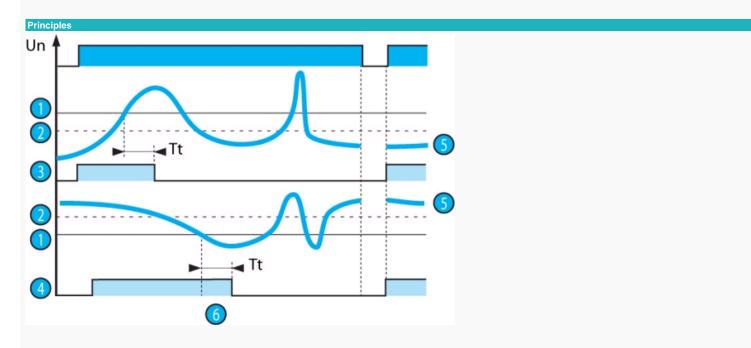
In undervoltage mode, if the controlled voltage falls below the preset threshold for longer than the time set on the front face (0.1 to 10 s), the output relay opens and LED R is extinguished. During the time delay, this LED flashes.

Once the voltage rises above the threshold value plus the hysteresis, the relay closes instantaneously.

Nº	Legend
1	Threshold
②	Hysteresis
③	Overvoltage function relay
-	

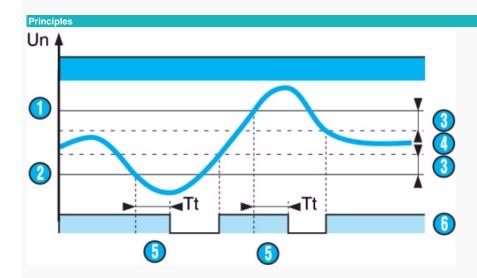
02/11/2015 www.crouzet.com

0	Undervoltage underload function relay
6	Controlled signal
6	Delay on threshold crossing (Tt)



If "with memory" mode has been selected, the relay opens and stays in this position when threshold crossing is detected. The power supply must be disconnected to reset the product.

Nº	Legend
0	Threshold
2	Hysteresis
3	Overvoltage function relay
()	Undervoltage function relay
6	Controlled signal
	Delay on threshold crossing (Tt)



MUSF relays operate in window mode: they check that the controlled voltage stays between a minimum and maximum threshold.

The under and overvoltage threshold values are set by two graduated potentiometers by reading the Un scale to be monitored directly.

The hysteresis is fixed, value: 3 % of the preset thresholds.

If the controlled voltage exceeds the preset upper threshold, or falls below the preset lower threshold for longer than the time set on the front face (0.1 to 10 s), the output relay opens and LED R is extinguished. During the time delay, this LED flashes.

Once the voltage returns to below the upper threshold value minus the hysteresis, or above the lower threshold value plus the hysteresis, the relay closes instantaneously.

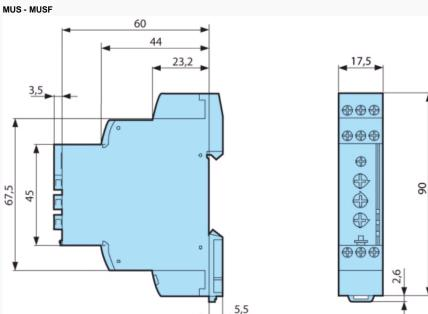
When the unit is powered up with a measured fault, the relay stays open.

N°	Legend

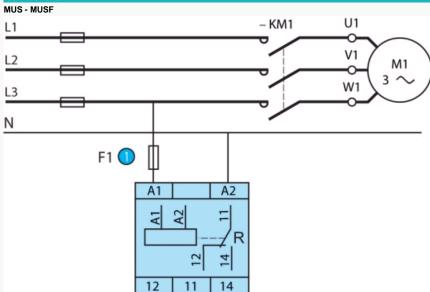
02/11/2015 www.crouzet.com

1	High threshold
②	Low threshold
③	Hysteresis
•	Controlled signal
6	Delay on threshold crossing (Tt)
6	Relay

Dimensions (mm)







N°	Legend
0	1 A fast-blow fuse or cut-out

Connections

CA 84872141



02/11/2015 www.crouzet.com

Product adaptations • Cu



- Customisable colours and labels

 Fixed threshold in the generic measurement range

 Fixed or adjustable time delay

 Adjustable hysteresis

 Adaptations dedicated to MUS 12 DC, MUS 80 AC, MUS 260 AC:

 Possible to delete settings

 Adjustable fixed hysteresis

X-ON Electronics

Largest Supplier of Electrical and Electronic Components

Click to view similar products for Controllers category:

Click to view products by Crouzet manufacturer:

Other Similar products are found below:

61FGPN8DAC120 CV500SLK21 70177-1011 F03-03 HAS C F03-31 81550401 FT1A-C12RA-W 88981106 H2CAC24A H2CRSAC110B R88A-CRGB003CR-E R88ARR080100S R88A-TK01K DCN1-1 AFP0RT32CT DRT2ID08C DTB4896VRE DTB9696CVE DTB9696LVE E53-AZ01 E53E01 E53E8C E5C4Q40J999FAC120 E5CWLQ1TCAC100240 E5GNQ03PFLKACDC24 B300LKL21 NSCXDC1V3 NSH5-232CW-3M NT20SST122BV1 NV-CN001 OAS-160-N C40PEDRA K31S6 K33-L1B K3MA-F 100-240VAC K3TX-AD31A 89750101 L595020 SRM1-C02 SRS2-1 G32X-V2K 26546803 26546805 PWRA440A CPM1AETL03CH CV500SLK11 3G2A5B1081 3G2A5IA122 3G2A5LK010E 3G2A5OA223