

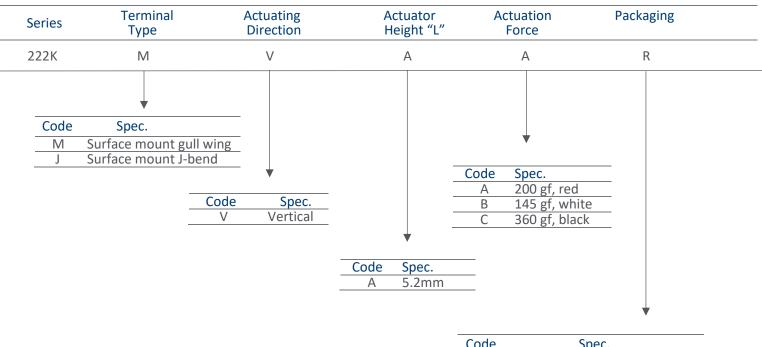
RoHS Compliant

Series 222K 6.2 x 6.2mm IP67 Rated Tactile Switch

- Surface mount gull wing and J-bend terminal configurations
- Compatible with IR reflow, and manual soldering
- Variety of operating force & actuator height options
- IP67 protection
- Silicone rubber actuator
- Long life
- Excellent tactile feel



Ordering Information





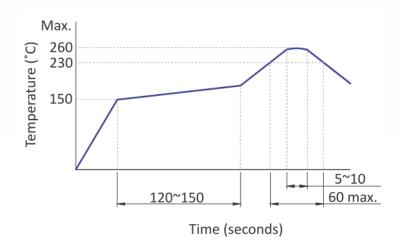
Electrical Specifications

Parameter	Conditions & Remarks	Min	Max	Unit
Contact Resistance			100	milliohms
Insulation Resistance	Between insulated terminals	1000		megohms
Dielectric Strength	250 VAC between adjacent switches		1	minute
			50	mA
Nonswitching Rating			or 32	or VDC

Mechanical and Environmental

Soldering	Maximum reflow temperature, 260°C for 5 seconds Maximum manual temperature, 350°C for 3 seconds		
RoHS	Lead-Free. Fully compliant to RoHS Directive 2011/65/EU		
	145±50 gf		
Operating Force	200±50 gf		
	360±90 gf		
	145 gf: 5,000,000 cycles		
Actuation Life	200 gf: 500,000 cycles		
	360 gf: 300,000 cycles		
Actuator Strength	3 Kgf maximum		
Travel	0.5±0.25mm (145 gf)		
	0.6±0.25mm (200 gf)		
	0.7±0.25mm (360 gf)		
Packaging	Standard tape and reel packaging		
Operating Temperature Range	-40°C to +85°C		
Storage Temperature Range	-40°C to +85°C		
Waterproof Grade	IP67		

Soldering Profile





Mechanical Specifications

Figure 1 – 222KMA, Surface Mount Gull Wing, Actuator Height 5.2mm

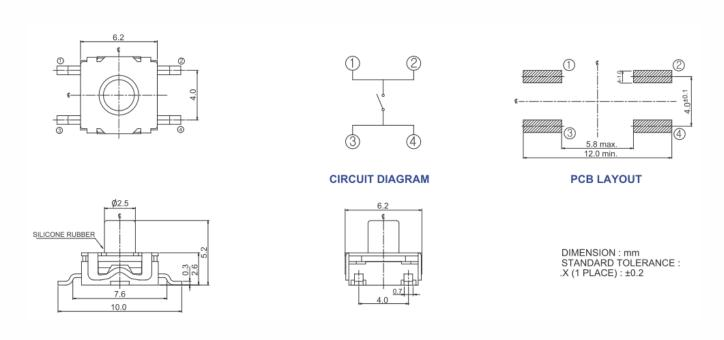
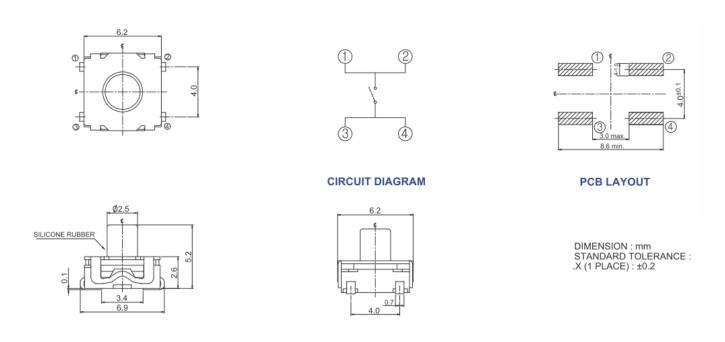


Figure 2 – 222KJA, Surface Mount J-Bend Terminal, Actuator Height 5.2mm



2020-2-7 Rev. C WWW.ctscorp.com Page 3 of 5

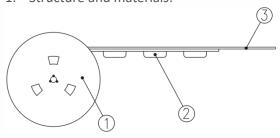


Packing: Tape and Reel

Surface Mount Gull Wing/J-Bend, Actuator Height 5.2mm

The packing specifications:

1. Structure and materials:



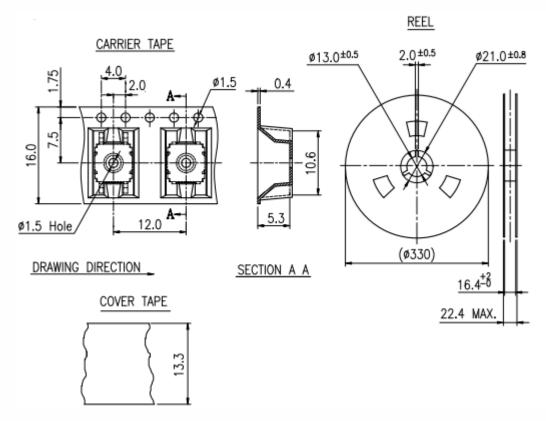
No	PART NAME	MATERIAL
1	REEL	POLYSTYRENE
2	CARRIER TAPE	POLYSTYRENE
3	COVER TAPE	POLYESTER

- 2. Packing quantity: 1,000 pcs/reel
- 3. More than 10 empty pockets should remain at each end of the carrier tape for each reel.
- 4. Shortage of less than 10 pcs a reel is acceptable but no more than 3 consecutive empty pockets are allowed.
- 5. Stripping strength of cover tape is between 10 gf to 130 gf and stripping angle should be within 165° ~ 180° .
- 6. The product in the pocket of carrier tape should be placed in a specified correct position.
- 7. Tape and reel per EIA-481.
- 8. Dimensions:





Tactile Switch



X-ON Electronics

Largest Supplier of Electrical and Electronic Components

Click to view similar products for Tactile Switches category:

Click to view products by CTS manufacturer:

Other Similar products are found below:

5GTH92001 1-1977120-4 ADTSA62NV ADTSA62RV ADTSA63KV ADTSA644NV ADTSMW66NV ADTSMW67RV B3F-3123 B3F-6055A B3F-B32-01-KIT 1977177-8 1977266-1 ADTS644KV ADTSA61RV ADTSA62KV ADTSA63NV ADTSA63RV ADTSM21NSVTR ADTSM32NVTR ADTSM63SVTR ADTSM644KVTR ADTSMW64RV ADTSMW69NV FSMRA4JHA04 GS4.70F300QP 3ESH9R 506E00201 MJTP1164TR 3FTL600RAS 3FTL640RAS Y96K132V0FPLFS 101-TS5022T1601-EV 5GSH92001 KSJ0A231 80SH LFG ADTSM31NVTR EVQ-P1D05K MJTP1162TR ADTSM63KV 2-1977120-7 TSJW-5.2-260-TR KMT011MNGJLHS B3WN6002S ADTSA648RV 70-201.0 ADTSG648NV ADTSM62KSVTR ATA600VTR ADTSG66RV ADTSG1NV