


MODEL 402



SURFACE MOUNT QUARTZ CRYSTAL

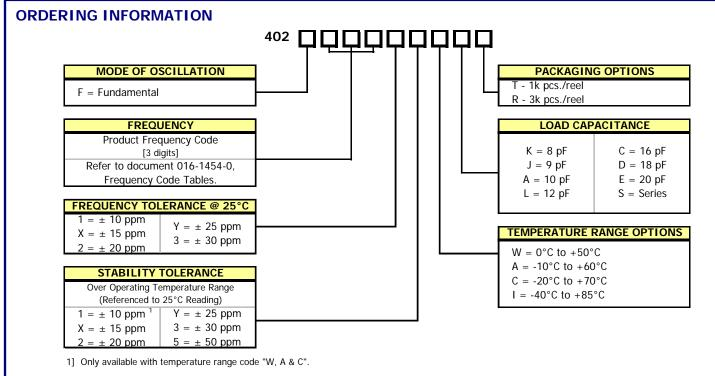
FEATURES

- Standard 2.0mm x 1.6mm Seam Weld Package
- Fundamental Crystal Design
- Frequency Range 16 60 MHz
- Frequency Tolerance, ±20 ppm Standard [other tolerances available]
- Frequency Stability, ±30 ppm Standard [other stabilities available]
- Operating Temperature to -40°C to +85°C
- Tape & Reel Packaging Standard, EIA-481
- RoHS/Green Compliant [6/6]

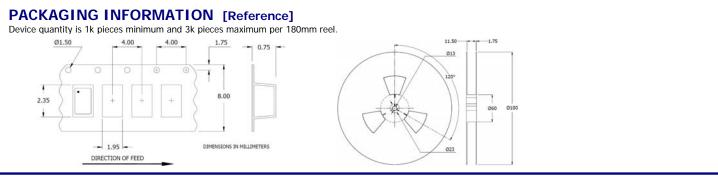


APPLICATIONS

Model 402 is a low cost device used in a wide range of commercial applications including notebooks, computer peripherals, audio visual, Bluetooth and USB interfaces, PDAs, and automotive electronics.



Not all performance combinations and frequencies may be available. Contact your local CTS Representative or CTS Customer Service for availability.



DOCUMENT NO. 008-0330-0

PAGE 1-2

REV. B

WWW.CTSCORP.COM

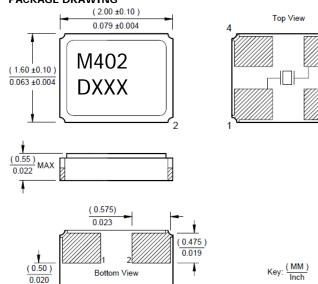


ELECTRICAL CHARACTERISTICS

	PARAMETER	VALUE					
	Frequency Range	16 MHz to 60 MHz					
	Operating Mode	Fundamental					
S	Crystal Cut	AT-Cut					
Ř	Frequency Tolerance @ +25°C	±20 ppm, Standard					
1ETE	Frequency Stability Tolerance (Operating Temperature Range, Referenced to 25°C Reading)	± 30 ppm, Standard					
ARAME	Operating Temperature Ranges	0°C to +50°C -20°C to +70°C	-10°C to +60°C -40°C to +85°C				
CAL P		16 MHz - < 20 MHz	300 Ohms				
	Equivalent Series Resistance [Maximum]	20 MHz - < 30 MHz	200 Ohms				
		30 MHz - < 40 MHz	100 Ohms				
		40 MHz - 60 MHz	60 Ohms				
CTRI	Load Capacitance	See Ordering Information					
С. Ш	Shunt Capacitance (C ₀)	3.0 pF Typical, 7.0 pF Maximum					
E	Drive Level	10 μW Typ., 100 μW Max.					
ш	Aging @ +25°C	±3 ppm/yr Typical					
	Insulation Resistance	500M Ohms @ DC 100V					
	Storage Temperature Range	-40°C to +85°C					

MECHANICAL SPECIFICATIONS





MARKING INFORMATION

- 1. M402 CTS Model Series.
- 2. D Date code. See Table I for codes.
- 3. XXX Frequency code. Reference CTS document 016-1454-01.

NOTES

3

- 1. Complete CTS part number, frequency value, date code and manufacturing site code information must appear on reel and carton labels.
- 2. Terminations #2, #4 and the metal lid are connected internally. End user may connect these pins to circuit ground.
- 3. Termination pads (e4); barrier plating is nickel [Ni] with gold [Au] flash plate.
- 4. Reflow conditions per JEDEC J-STD-020; 260°C maximum, 10 seconds.
- 5. MSL = 1.

SUGGESTED SOLDER PAD GEOMETRY




TABLE I – DATE CODE

ł

\sim	MONTH				JAN	FEB	MAR	APR	MAY	JUN	JUL	AUG	SEP	ост	NOV	DEC
	YEAR		JAN	FLB		AFK	IVIAT	3014	301	AUG	JLF	001	NOV	DEC		
2001	2005	2009	2013	2017	Α	В	С	D	E	F	G	Н	J	K	L	М
2002	2006	2010	2014	2018	Ν	Р	Q	R	S	Т	U	V	W	Х	Y	Z
2003	2007	2011	2015	2019	а	b	С	d	е	f	g	h	j	k	Ι	m
2004	2008	2012	2016	2020	n	р	q	r	s	t	u	v	w	х	у	Z

► (0.70) 0.028

X-ON Electronics

Largest Supplier of Electrical and Electronic Components

Click to view similar products for Crystals category:

Click to view products by CTS manufacturer:

Other Similar products are found below :

MC405 32.0000K-R3:PURE SN 7A-40.000MAAE-T MP1-8.0 99-BU 9B-15.360MBBK-B PTX-A2JM-10.000M 9C-7.680MBBK-T H10S-12.000-18-EXT-TR R38-32.768-12.5-5PPM-NPB BTD1062E05A-513 21U15A-21.4MHZ RTX-781DF1-S-20.950 LFXTAL066198Cutt 9C-14.31818MBBK-T A-11.000MHZ-27 SPT2A-.032768B SPT2A.032768G SSPT7F-9PF20-R FX325BS-38.88EEM1201 MP-1-25.000MHZ-3L MP-1-6.000MHZ LFXTAL065253Cutt LFXTAL066431Cutt XT9S20ANA14M7456 XT9SNLANA16M 646G-24-2 7A-24.576MBBK-T 7B-30.000MBBK-T 7A-14.31818MBBK-T 6526-202-1501 BTJ120E02C SG636PCE-20.000MC 3404 CM315D32768EZFT C1E-24.000-7-2020-R C1E-19.200-12-1530-X-R C1E-16.000-12-1530-X-R ABM11-16.000MHZ-9-B1U-T FL5000014 EUCA18-3.1872M 425F35E027M0000 17196 ABM3-13.52313MHZ-10-B4Y-T MS3V-T1R-32.768kHz-7pF-20PPM-TA-QC-Au VXM7-1C1-16M000 MS1V-T1K-32.768kHz-10pF-20PPM-TA-QC-Au MS3V-T1R-32.768kHz-9pF-20PPM-TA-QC-Au ECS-80-18-30-JGN-TR 17000 17301