

# **Model 407**




## **Surface Mount Quartz Crystal**

#### **FEATURES**

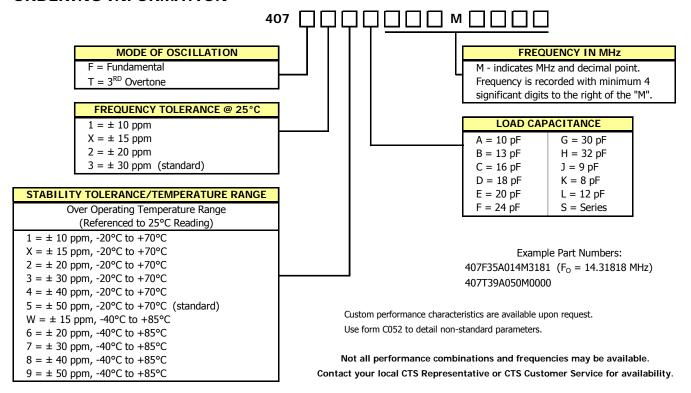
- Standard 7.0x5.0mm Surface Mount Footprint
- Stable Frequency Over Temperature and Drive Level
- Frequency Range 6 156.25 MHz
- Frequency Tolerance, ±30 ppm Standard (±10 ppm, ±15 ppm and ±20 ppm available)
- Frequency Stability, ±50 ppm Standard (±10,±15,±20,±30 and ±40 ppm available)
- Operating Temperature to -40°C to +85°C
- Tape & Reel Packaging, EIA-481-2 Compliant
- RoHS/Green Compliant (6/6)



The Model 407 is a ceramic packaged Crystal offering reduced size, ideal for high-density circuit board applications. The Model 407 offers reliable precision and excellent shock performance in wireless telecommunication devices.



#### ORDERING INFORMATION



<u>Document No. 008-0261-0</u> Page 1 - 3 Rev. G



### **ELECTRICAL CHARACTERISTICS**

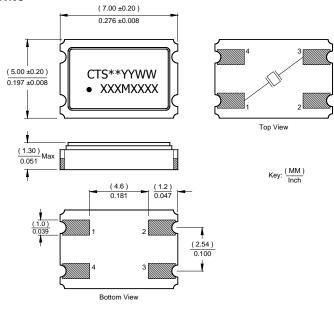
	PARAMETER	VALUE	
Electrical Parameters	Operating Mode (Note 1)	Fundamental or 3 <sup>RD</sup> Overtone	
	Crystal Cut	AT-Cut	
	Frequency Range	6.0 MHz to 156.25 MHz	
	Frequency Tolerance @ 25°C	± 30 ppm Standard	
		( $\pm$ 10 ppm, $\pm$ 15 ppm and $\pm$ 20 ppm Available)	
	Frequency Stability Tolerance	± 50 ppm Standard	
	(Operating Temperature Range, Referenced to 25°C Reading)	( $\pm$ 10 ppm, $\pm$ 15 ppm, $\pm$ 20 ppm, $\pm$ 30 ppm and $\pm$ 40 ppm Available)	
	Operating Temperature Range	-20°C to +70°C Standard	
		(-40°C to +85°C Available)	
	Storage Temperature Range	-55°C to +125°C	
	Equivalent Series Resistance	See ESR Table	
	Load Capacitance or Resonance Mode	See Ordering Information	
	Shunt Capacitance (C <sub>0</sub> )	7.0 pF Maximum	
	Drive Level	25 μW Typical, 100 μW Maximum	
	Aging @ 25°C	± 3 ppm/year maximum	
	Reflow Condition, per JEDEC J-STD-020	+255°C ± 5°C, 10 Seconds Maximum	

#### **EQUIVALENT SERIES RESISTANCE TABLE**

FREQUENCY RANGE	MODE of OSCILLATION	<b>ESR Maximum</b>
6.000 MHz - 7.999 MHz	Fundamental	80 Ohms
8.000 MHz - 15.999 MHz	Fundamental	60 Ohms
16.000 MHz - 50.000 MHz	Fundamental	40 Ohms
30.001 MHz - 60.000 MHz	3 <sup>RD</sup> Overtone	100 Ohms
60.001 MHz - 156.25.000 MHz	3 <sup>RD</sup> Overtone	80 Ohms

#### MECHANICAL SPECIFICATIONS

#### PACKAGE DRAWING



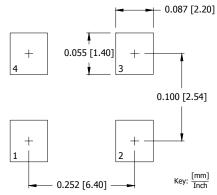
#### Notes:

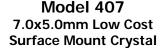
- 1. Termination pads (e4), barrier-plating is nickel (Ni) with gold (Au) flash plate.
- 2. Terminations #2, #4 and the metal lid are connected internally. End user may connect these pins to circuit ground.

#### MARKING INFORMATION

- 1. \*\* Manufacturing Site Code.
- 2. YYWW Date Code, YY Year, WW Week.
- 3. XXXMXXXX Frequency marked with 4 significant digits after the 'M'.
- Complete CTS part number, frequency value and date code information must appear on reel and box labels.

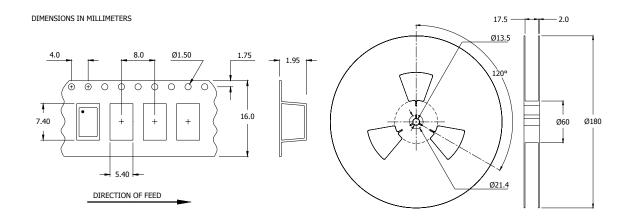
#### SUGGESTED SOLDER PAD GEOMETRY







#### TAPE AND REEL INFORMATION



Device quantity is 1,000 pieces per 180mm reel.

#### **ENVIRONMENTAL SPECIFICATIONS**

Temperature Cycle: 400 cycles from -55°C to +125°C, 10 minute dwell at each temperature, 1

minute transfer time between temperatures.

Mechanical Shock: 1,500g's, 0.5mS duration, ½ sinewave, 3 shocks each direction along 3

mutually perpendicular planes (18 total shocks).

Sinusoidal Vibration: 0.06 inches double amplitude, 10 to 55 Hz and 20g's, 55 to 2,000 Hz, 3 cycles

each in 3 mutually perpendicular planes (9 times total).

Gross Leak: No leak shall appear while immersed in an FC40 or equivalent liquid at

+125°C for 20 seconds.

Fine Leak: Mass spectrometer leak rates less than 2x10<sup>-8</sup> ATM cc/sec air equivalent.

Resistance to Solder Heat: Product must survive 3 reflows of +260°C peak, 10 seconds maximum.

High Temperature Operating Bias: 2,000 hours at +125°C, disregarding frequency shift.

Frequency Aging: 1,000 hours at +85°C, maximum ±5 ppm shift.

Insulation Resistance: 500M Ohms @  $100V_{DC} \pm 15V_{DC}$ .

Moisture Sensitivity Level: Level 1 per JEDEC J-STD-020.

# **X-ON Electronics**

Largest Supplier of Electrical and Electronic Components

Click to view similar products for Crystals category:

Click to view products by CTS manufacturer:

Other Similar products are found below:

MC405 32.0000K-R3:PURE SN 7A-40.000MAAE-T 7B-27.000MBBK-T MP1-8.0 99-BU 9B-15.360MBBK-B PTX-A2JM-10.000M 9C-7.680MBBK-T H10S-12.000-18-EXT-TR R38-32.768-12.5-5PPM-NPB BTD1062E05A-513 21U15A-21.4MHZ RTX-781DF1-S-20.950 LFXTAL066198Cutt 9C-14.31818MBBK-T A-11.000MHZ-27 SPT2A-.032768B SPT2A.032768G SSPT7F-9PF20-R FX325BS-38.88EEM1201 MP-1-25.000MHZ-3L MP-1-6.000MHZ LFXTAL065253Cutt LFXTAL066431Cutt XT9S20ANA14M7456 XT9SNLANA16M 646G-24-2 7A-24.576MBBK-T 7B-30.000MBBK-T 7A-14.31818MBBK-T 6526-202-1501 BTJ120E02C SG636PCE-20.000MC 3404 CM315D32768EZFT C1E-24.000-7-2020-R C1E-19.200-12-1530-X-R C1E-16.000-12-1530-X-R ABM11-16.000MHZ-9-B1U-T FL5000014 EUCA18-3.1872M 425F35E027M0000 17196 ABM3-13.52313MHZ-10-B4Y-T MS3V-T1R-32.768kHz-7pF-20PPM-TA-QC-Au VXM7-1C1-16M000 MS1V-T1K-32.768kHz-10pF-20PPM-TA-QC-Au MS3V-T1R-32.768kHz-9pF-20PPM-TA-QC-Au ECS-80-18-30-JGN-TR 17000