

# Model 425




# **Surface Mount Quartz Crystal**

#### **FEATURES**

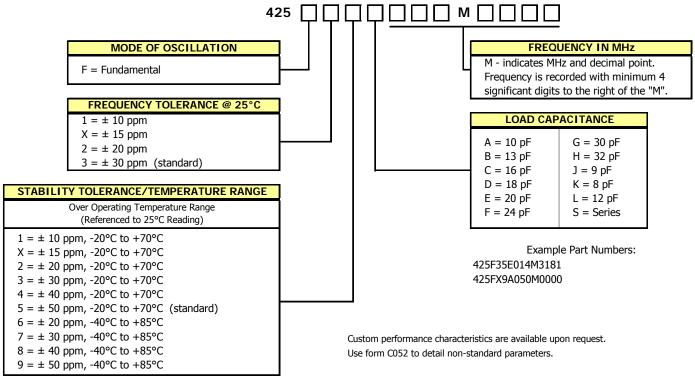
- Standard 2.5x2.0mm Surface Mount Footprint
- Stable Frequency Over Temperature and Drive Level
- Fundamental Crystal Design
- Frequency Range 16 54 MHz
- Frequency Tolerance, ±30 ppm Standard (±10 ppm, ±15 ppm and ±20 ppm available)
- Frequency Stability, ±50 ppm Standard (±10,±15,±20,±30 and ±40 ppm available)
- Operating Temperature to -40°C to +85°C
- Tape & Reel Packaging, EIA-481-2 Compliant
- RoHS/Green Compliant (6/6)

# **DESCRIPTION**

The Model 425 is a ceramic packaged Crystal offering reduced size, ideal for high-density circuit board applications. The Model 425 offers reliable precision and excellent shock performance in wireless telecommunication devices.



#### ORDERING INFORMATION



Not all performance combinations and frequencies may be available. Contact your local CTS Representative or CTS Customer Service for availability.



## **ELECTRICAL CHARACTERISTICS**

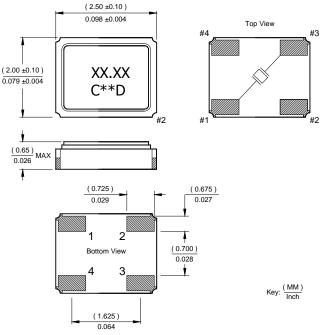
	PARAMETER	VALUE							
lers	Operating Mode	Fundamental							
	Crystal Cut	AT-Cut							
	Frequency Range	16.0 MHz to 54.0 MHz							
	Frequency Tolerance @ 25°C	± 30 ppm Standard							
	Trequency Tolerance @ 25 C	( $\pm$ 10 ppm, $\pm$ 15 ppm and $\pm$ 20 ppm Available)							
	Frequency Stability Tolerance	± 50 ppm Standard							
arameters	(Operating Temperature Range, Referenced to 25°C Reading)	( $\pm$ 10 ppm, $\pm$ 15 ppm, $\pm$ 20 ppm, $\pm$ 30 ppm and $\pm$ 40 ppm Available)							
ara	Operating Temperature Range	-20°C to +70°C Standard							
Electrical P	Operating Temperature Range	(-40°C to +85°C Available)							
	Storage Temperature Range	-40°C to +85°C							
	Equivalent Series Resistance	See ESR Table							
	Load Capacitance or Resonance Mode	See Ordering Information							
	Shunt Capacitance $(C_0)$	5.0 pF Maximum							
	Drive Level	10 μW Typical, 100 μW Maximum							
	Aging @ 25°C	± 3 ppm/year maximum							
	Reflow Condition, per JEDEC J-STD-020	+255°C ± 5°C, 10 Seconds Maximum							

#### **EQUIVALENT SERIES RESISTANCE TABLE**

FREQUENCY RANGE	MODE of OSCILLATION	<b>ESR Maximum</b>			
16.00 MHz - 19.999 MHz	Fundamental	100 Ohms			
20.00 MHz - 29.999 MHz	Fundamental	80 Ohms			
30.00 MHz - 39.999 MHz	Fundamental	80 Ohms			
40.00 MHz - 54.000 MHz	Fundamental	60 Ohms			

# **MECHANICAL SPECIFICATIONS**

#### PACKAGE DRAWING



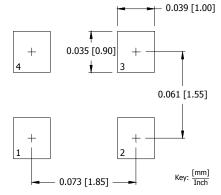
#### Notes:

- 1. Termination pads (e4), barrier-plating is nickel (Ni) with gold (Au) flash plate.
- 2. Terminations #2, #4 and the metal lid are connected internally. End user may connect these pins to circuit ground.

## MARKING INFORMATION

- 1. XX.XX Frequency in MHz.
- 2. C CTS and Pin 1 identifier.
- 3. \*\* Manufacturing Site Code.
- D Manufactured Date Code. See Table I for codes.
- Complete CTS part number, frequency value and date code information must appear on reel and box labels.

#### SUGGESTED SOLDER PAD GEOMETRY



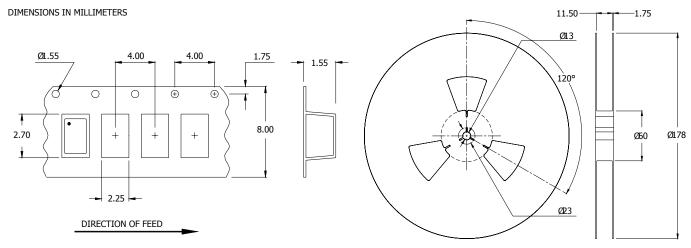


Model 425 2.5x2.0mm Low Cost Surface Mount Crystal

#### TABLE I

	MONTH				JAN	FEB	MAR	APR	MAY	JUN	JUL	AUG	SEP	ост	NOV	DEC
	YEAR			JAN	125	WAK	AFK	IVIA	3014	JUL	AUG	JLF	001	NOV	DEC	
2001	2005	2009	2013	2017	Α	В	С	D	E	F	G	Н	J	K	L	М
2002	2006	2010	2014	2018	N	Р	Q	R	S	Т	U	٧	W	Х	Υ	Z
2003	2007	2011	2015	2019	а	b	С	d	е	f	g	h	j	k	-	m
2004	2008	2012	2016	2020	n	р	q	r	s	t	u	٧	w	х	У	Z

#### TAPE AND REEL INFORMATION



Device quantity is 3,000 pieces mimimum per 178mm reel.

#### **ENVIRONMENTAL SPECIFICATIONS**

Temperature Cycle: 400 cycles from -55°C to +125°C, 10 minute dwell at each temperature, 1 minute transfer time

between temperatures.

Mechanical Shock: 1,500g's, 0.5mS duration, ½ sinewave, 3 shocks each direction along 3 mutually perpendicular

planes (18 total shocks).

Sinusoidal Vibration: 0.06 inches double amplitude, 10 to 55 Hz and 20g's, 55 to 2,000 Hz, 3 cycles each in 3 mutually

perpendicular planes (9 times total).

Gross Leak: No leak shall appear while immersed in an FC40 or equivalent liquid at +125°C for 20 seconds.

Fine Leak: Mass spectrometer leak rates less than 2x10<sup>-8</sup> ATM cc/sec air equivalent.

Resistance to Solder Heat: Product must survive 3 reflows of +260°C peak, 10 seconds maximum.

High Temperature Operating Bias: 2,000 hours at +125°C, disregarding frequency shift.

Frequency Aging: 1,000 hours at  $+85^{\circ}$ C, maximum  $\pm 5$  ppm shift.

Insulation Resistance: 500M Ohms @  $100V_{DC} \pm 15V_{DC}$ .

Moisture Sensitivity Level: Level 1 per JEDEC J-STD-020.

# **X-ON Electronics**

Largest Supplier of Electrical and Electronic Components

Click to view similar products for Crystals category:

Click to view products by CTS manufacturer:

Other Similar products are found below:

MC405 32.0000K-R3:PURE SN 7A-40.000MAAE-T MP1-8.0 99-BU 9B-15.360MBBK-B PTX-A2JM-10.000M 9C-7.680MBBK-T H10S-12.000-18-EXT-TR AB-11.0592MHZ R38-32.768-12.5-5PPM-NPB BTD1062E05A-513 C711980XFAS30XX 21U15A-21.4MHZ RTX-781DF1-S-20.950 LFXTAL066198Cutt 9C-14.31818MBBK-T A-11.000MHZ-27 SPT2A-.032768B SPT2A.032768G SSPT7F-9PF20-R FX325BS-38.88EEM1201 MP-1-25.000MHZ-3L MP-1-6.000MHZ LFXTAL065253Cutt LFXTAL066431Cutt XT9S20ANA14M7456 XT9SNLANA16M 646G-24-2 7A-24.576MBBK-T 7B-30.000MBBK-T 7A-14.31818MBBK-T 6526-202-1501 BTJ120E02C SG636PCE-20.000MC ABM3B-10.000MHZ-K-T 3404 CM315D32768EZFT C1E-24.000-7-2020-R C1E-19.200-12-1530-X-R C1E-16.000-12-1530-X-R ABM11-16.000MHZ-9-B1U-T FL5000014 EUCA18-3.1872M 425F35E027M0000 17196 MS3V-T1R-32.768kHz-7pF-20PPM-TA-QC-Au VXM7-1C1-16M000 MS1V-T1K-32.768kHz-10pF-20PPM-TA-QC-Au MS3V-T1R-32.768kHz-9pF-20PPM-TA-QC-Au ECS-80-18-30-JGN-TR