CUI DEVICES

date 10/05/2021

page 1 of 7

SERIES: CFM-40B **DESCRIPTION:** DC AXIAL FAN

FEATURES

- dual ball bearing
- 40 x 40 mm frame
- multiple speed options
- tachometer signal available





MODEL		put Itage	input current¹	input power¹	rated speed ¹	airflow ²	static pressure³	noise ⁴
	rated (Vdc)	range (Vdc)	max (A)	max (W)	typ (RPM±15%)	(CFM)	(inch H ₂ O)	typ (dBA)
CFM-4010B-050-195	5	4.5~5.5	0.08	0.40	5,000⁵	4.22	0.07	19.5
CFM-4010B-065-251	5	4.5~5.5	0.17	0.85	6,500	5.49	0.11	25.1
CFM-4010B-080-296	5	4.5~5.5	0.24	1.20	8,000	6.76	0.17	29.6
CFM-4010B-150-195	12	10.8~13.2	0.05	0.60	5,000⁵	4.22	0.07	19.5
CFM-4010B-165-251	12	10.8~13.2	0.06	0.72	6,500	5.49	0.11	25.1
CFM-4010B-180-296	12	10.8~13.2	0.09	1.08	8,000	6.76	0.17	29.6
CFM-4010B-250-195	24	21.6~26.4	0.05	1.20	5,000⁵	4.22	0.07	19.5
CFM-4010B-265-251	24	21.6~26.4	0.06	1.44	6,500	5.49	0.11	25.1
CFM-4010B-280-296	24	21.6~26.4	0.08	1.92	8,000	6.76	0.17	29.6

Notes:

- 1. At rated voltage, after 3 minutes.
- 2. At rated voltage, room temperature, 65% humidity, 0 inch H₂0 static pressure.
- 3. At rated voltage, 0 CFM airflow.
- 4. Measured in an anechoic chamber as per ISO3745/GB4214-84 at rated voltage, with background noise 20±2 dBA at 1 m from the fan intake.

 5. Typical rated speed is measured as RPM±18% at rated voltage.

 6. All specifications are measured at 25°C, 65% relative humidity unless otherwise specified.

PART NUMBER KEY

CFM-4010B-050-195 - XX - CXX Fan Signals Base Number Reserved for Custom "blank" = no signals Configurations 20 = tachometer signal

CUI Devices | SERIES: CFM-40B | DESCRIPTION: DC AXIAL FAN date 10/05/2021 | page 2 of 7

INPUT

parameter	conditions/description	min	typ	max	units
	5 Vdc input models	4.5	5	5.5	Vdc
operating input voltage ⁷	12 Vdc input models	10.8	12	13.2	Vdc
	24 Vdc input models	21.6	24	26.4	Vdc
	5 Vdc input models		3.5		Vdc
starting voltage	12 Vdc input models		7.0		Vdc
	24 Vdc input models		14.0		Vdc

Note: 7. See Model section on page 1 for specific input voltage ranges.

PERFORMANCE⁸

parameter conditions/description		min	typ	max	units
rated speed	at rated voltage, 25°C, after 3 minutes	5,000		8,000	RPM
air flow	at 0 inch H ₂ O, see performance curves	4.22		6.76	CFM
static pressure	at 0 CFM, see performance curves	0.07		0.17	inch H ₂ O
noise	at 1 m, rated speed	19.5		29.6	dBA

Note: 8. See Model section on page 1 for specific values.

PROTECTIONS / FEATURES⁹

parameter	conditions/description	min	typ	max	units
polarity protection	on all models				
tachometer signal	available on "20" models				

Notes: 9. See Application Notes for details.

SAFETY & COMPLIANCE

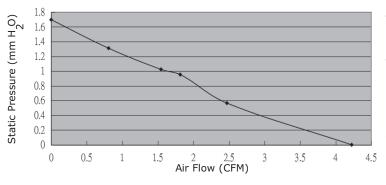
parameter	conditions/description	min	typ	max	units
insulation resistance	at 500 Vdc between frame and positive terminal	10			MΩ
dielectric strength at 500 Vac, 60 Hz, 1 minute between housing and positive terminal				5	mA
safety approvals	UL/cUL 507, TUV (EN/IEC 62368-1:2020+A11)				
EMI/EMC	EN 55032:2015, EN 55035:2017				
life expectancy	at 40°C, 65% RH, 90% confidence level		70,000		hours
RoHS	yes				

ENVIRONMENTAL

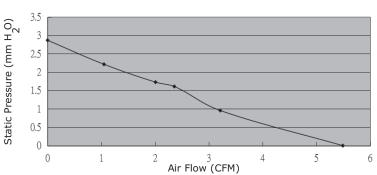
parameter	conditions/description	min	typ	max	units
operating temperature		-10		70	°C
storage temperature		-40		75	°C
operating humidity	non-condensing	35		85	%
storage humidity	non-condensing	35		85	%

PERFORMANCE CURVES

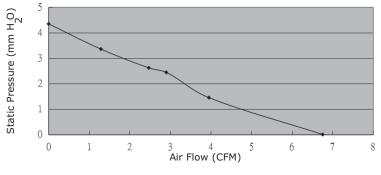
CFM-4010B-050-195



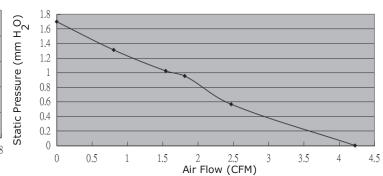
CFM-4010B-065-251



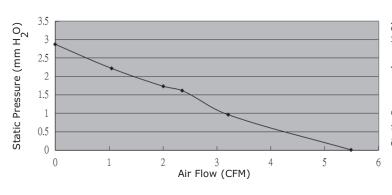
CFM-4010B-080-296



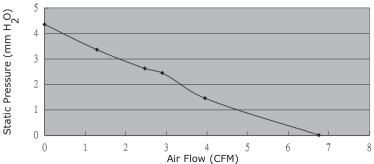
CFM-4010B-150-195



CFM-4010B-165-251



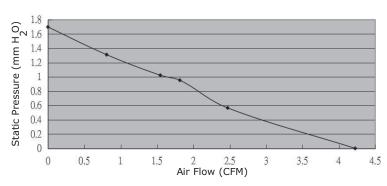
CFM-4010B-180-296

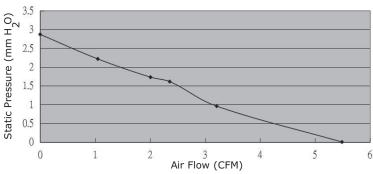


PERFORMANCE CURVES (CONTINUED)

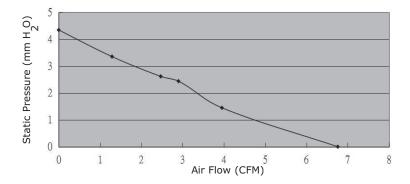
CFM-4010B-250-195

CFM-4010B-265-251





CFM-4010B-280-296



Additional Resources: Product Page | 3D Model

CUI Devices | SERIES: CFM-40B | DESCRIPTION: DC AXIAL FAN date 10/05/2021 | page 5 of 7

MECHANICAL

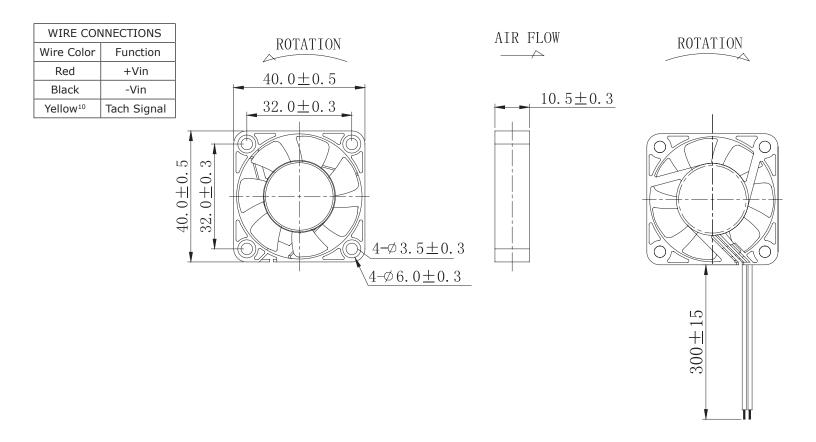
parameter	conditions/description	min	typ	max	units	
motor	4 pole DC brushless	4 pole DC brushless				
bearing system	dual ball bearing					
direction of rotation	counter-clockwise viewed from front of fan blade					
dimensions	40 x 40 x 10.5				mm	
material	PBT (UL94V-0)					
weight	CFM-4010B-250-195 CFM-4010B-265-251 CFM-4010B-280-296 all other models		13.4 17.7 12.8 13.8		g g g	

MECHANICAL DRAWING

units: mm

wire: UL 1007, 26 AWG

MOUNTING SCREW (Pan Head)							
Screw Type Size Standard Torque							
Machine Screw	М3	JIS B1111-1974	7.5 kgf-cm				



Notes: 10. Wires only present on versions with output signals.

APPLICATION NOTES

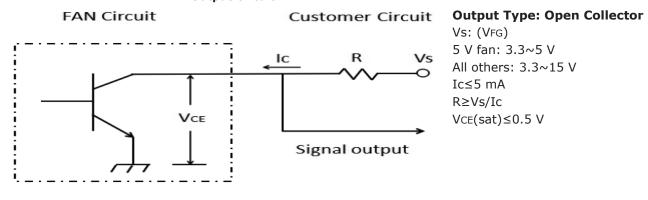
Polarity Protection

Able to withstand 10 minutes of reverse polarity connection between the positive and negative wires without causing damage.

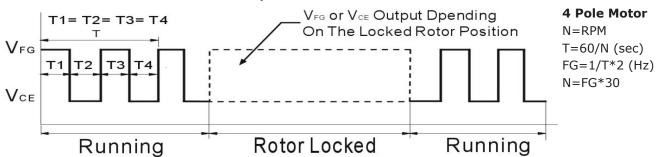
Tachometer Signal (Yellow Wire)

The tachometer signal is for detecting the rotational speed of the fan motor. The output will be a square wave when fan is operating and VFG or VCE depending on the locked rotor position when fan motor is locked (See Figures 1~2 below).

Figure 1: Tachometer **Output Circuit**







Additional Resources: Product Page | 3D Model

CUI Devices | SERIES: CFM-40B | DESCRIPTION: DC AXIAL FAN date 10/05/2021 | page 7 of 7

REVISION HISTORY

rev.	description	date
1.0	initial release	05/12/2021
1.01	added models CFM-4010B-250-195, CFM-4010B-265-251 and CFM-4010B-280-296	10/05/2021

The revision history provided is for informational purposes only and is believed to be accurate.

CUI DEVICES

CUI Devices offers a one (1) year limited warranty. Complete warranty information is listed on our website.

CUI Devices reserves the right to make changes to the product at any time without notice. Information provided by CUI Devices is believed to be accurate and reliable. However, no responsibility is assumed by CUI Devices for its use, nor for any infringements of patents or other rights of third parties which may result from its use.

CUI Devices products are not authorized or warranted for use as critical components in equipment that requires an extremely high level of reliability. A critical component is any component of a life support device or system whose failure to perform can be reasonably expected to cause the failure of the life support device or system, or to affect its safety or effectiveness.

X-ON Electronics

Largest Supplier of Electrical and Electronic Components

Click to view similar products for DC Fans category:

Click to view products by CUI Devices manufacturer:

Other Similar products are found below:

F1238H24B-FHR F1238X24B1-FSR-TTL AUB0612L F6025X12B1-RHR AFB0948HH-S687 G2E085-AA05-10 G4020H05B2-RSR-EM 4318/12T AUB0912H-F00 3412N/2ME W2G110-AM39-01 USTF501005HW 8412GLV 8412NGL-12 6448-384 4114N/17-251 4318/2R 4412F/2D 424JMU PMD1206PTVX-A.U.GN 1608KL-04W-B29-L00 4414/2HH 512F/2P-549 4112 N/12GL-175 9GA0924M4021 9GA0912F402 9GA0912H4D011 9GA0824L20011 AFB0824SHBAV1 DV5214/2NP-230 9GA0912H4021 9GA0812L20011 9GA0812B2001 8500NU 9LG1224F1002 2004KL-04W-B30-B00 1606KL-01W-B59-L00 3241.124 ASFP44791 ASFP80391 9A0612G402 AD5012HB-C71 AD5012MB-C71 31100-000440-RS PF92252B1-1000U-A99 CFM-8038BF-1130-631-20 CFM-8038BF-2110-595 CFM-4028BG-1250-617 CFM-8038BF-2130-631-20 CFM-8038BF-1110-595