CUI DEVICES

date 10/30/2019

page 1 of 4

MODEL: PJ-084H | DESCRIPTION: DC POWER JACK

FEATURES

- 1.65 mm center pin
- 5 A rating
- shielded
- through hole
- 1 switch





SPECIFICATIONS

parameter	conditions/description	min	typ	max	units
rated input voltage			24		Vdc
rated input current				5.0	А
contact resistance ¹	between terminal and mating plug between terminal in a closed circuit			50 30	mΩ mΩ
insulation resistance	at 500 Vdc between adjacent contacts	100			MΩ
voltage withstand	for 1 minute, 0.5 mA between adjacent contacts			500	Vac
insertion/withdrawal force		0.3		3	kg
operating temperature		-25		85	°C
life	at a rate of 24 cycles/minute		5,000		cycles
flammability rating	UL94V-0				
RoHS	yes				

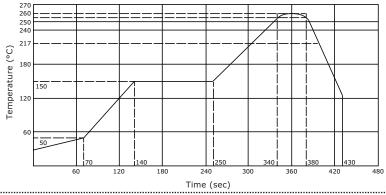
- 1. When measured at a current of less than 100 mA/1 kHz 2. All specifications measured at $10\sim35^{\circ}$ C, humidity at $45\sim85\%$, under standard atmospheric pressure, unless otherwise noted.

SOLDERABILITY

parameter	conditions/description	min	typ	max	units
reel storage	at relative humidity <80%			40	°C
reflow soldering ³	see reflow profile	255	260	265	°C
drying conditions ⁴	parts in reel: bake at 40°C ±5°C for 72 hours parts removed from reel: bake at 40°C ±5°C for 10 hours				

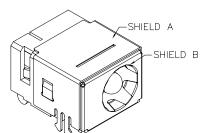
Note:

- 3. It is recommended to reflow solder within 72 hours from opening vacuum packaging at a temperature <30°C & relative humidity <60%.
- 4. When exceeding floor life by >72 hours.

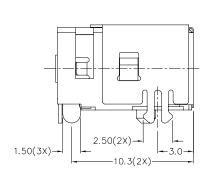


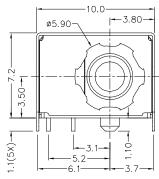
MECHANICAL DRAWING

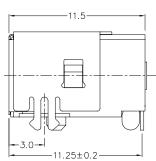
units: mm tolerance: X.X ±0.2 mm X.XX ±0.10 mm X.XXX ±0.050 mm PCB: ±0.05 mm

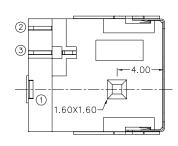


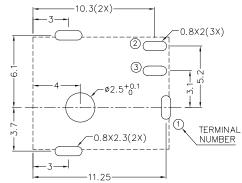
	MATERIAL	PLATING
center pin	copper	nickel
terminal 1	brass	silver
terminal 2	copper alloy	silver
terminal 3	brass	silver
shield A	brass	nickel
shield B	stainless steel	
insulator	PA10T	



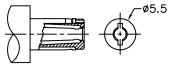








Recommended PCB Layout Top View



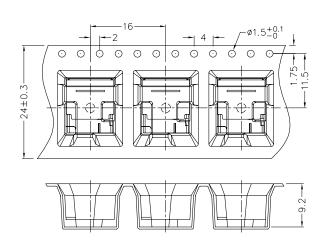
MATING PLUG					
Jack	Insertion	Depth:	8.2	mm	

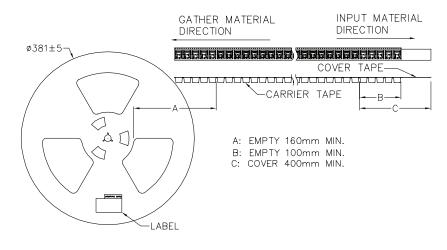
SCHEMATIC	01
Model	PJ-084H
Center Pin	Ø1.65 mm

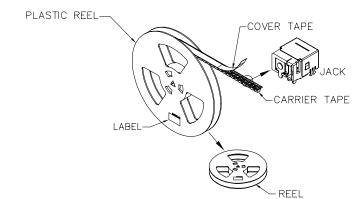
PACKAGING

units: mm

Reel Size: Ø381 mm Reel QTY: 600 pcs per reel







Additional Resources: Product Page | 3D Model | PCB Footprint

CUI Devices | MODEL: PJ-084H | DESCRIPTION: DC POWER JACK date 10/30/2019 | page 4 of 4

REVISION HISTORY

rev.	description	date
1.0	initial release	12/12/2018
1.01	brand update	10/30/2019

The revision history provided is for informational purposes only and is believed to be accurate.

CUI DEVICES

CUI Devices offers a one (1) year limited warranty. Complete warranty information is listed on our website.

CUI Devices reserves the right to make changes to the product at any time without notice. Information provided by CUI Devices is believed to be accurate and reliable. However, no responsibility is assumed by CUI Devices for its use, nor for any infringements of patents or other rights of third parties which may result from its use.

CUI Devices products are not authorized or warranted for use as critical components in equipment that requires an extremely high level of reliability. A critical component is any component of a life support device or system whose failure to perform can be reasonably expected to cause the failure of the life support device or system, or to affect its safety or effectiveness.

X-ON Electronics

Largest Supplier of Electrical and Electronic Components

Click to view similar products for DC Power Connectors category:

Click to view products by CUI Devices manufacturer:

Other Similar products are found below:

RAPC3FG B04P-VL-VN-1.8 1600206-1 163-0302 163-0310-EX 163-1100-EX 163-4012-EX 163-4024 163-4117-EX 163-5005-E 163-7421 163-MJ22-EX 171-0721-EX 171-3118-EX 173-23507-ST-EX KLDVX-SMT-02-ATR KLDX-SMT-0202-BP KLDX-SMT-0202-BPTR 163-0179-EX 163-0307-E 163-1000-EX 163-4015-EX 163-4119-E 171-0722-E 171-3218-EX 171-7391 173-3413-ST-EX RAPCBRK K596 KLD-0201-BC KLDVX-SMT-02-BTR KPPX-D RAPC3MHG RASM752TRX 163-4800-E 4C6831AX ACJS-HHDR-AU TS3PNJ DC-025LM-5A-2.5 CL14218R AS250F RED DC-105-4A-1.6 163-0210A-E 09759 09760 09441 AS120-F 09442 AS120-M CP30240 TAMIYA-M TAMIYA-MT1