# **CUI** DEVICES

date 11/30/2021

page 1 of 3

**SERIES:** TBP03P2-350 | **DESCRIPTION:** TERMINAL BLOCK

#### **FEATURES**

- 2~24 poles
- 3.50 mm pitch
- UL and CE safety approvals





### **SPECIFICATIONS**

parameter	conditions/description	min	typ	max	units
rated voltage (nor centage)	UL			300	V
rated voltage (per contact)	IEC		1600	320	V
rated current (per contact)	UL			8	Α
Tated current (per contact)	IEC			8	Α
withstanding voltage	for 1 minute		1600		Vac
surge voltage				2500	V
contact resistance				20	mΩ
insulation resistance	at 500 Vdc	500			МΩ
operating temperature		-40		105	°C
safety approvals	UL 1059, EN61984:2009				
flammability rating	UL94V-0				
RoHS	yes				

### **PART NUMBER KEY**

**TBP03P2-350 - XX XXXX** 

Base Number

No. of Poles: 02 10 18 03 11 19 04 12 20 05 13 21

06 14 22 07 15 23 08 16

09 17 Body/Push Button Color:

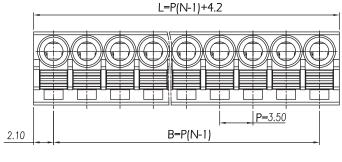
BEGY = blue/gray BEOR = blue/orange GROR = green/orange

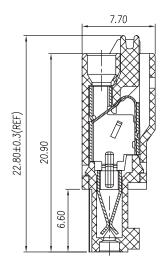
# **MECHANICAL DRAWING**

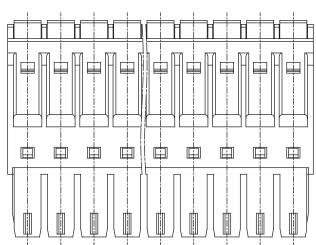
units: mm tolerance:

X≤6.00: ±0.20 mm 6.00<X≤10.00: ±0.30 mm 10.00<X≤30.00: ±0.50 mm 30.00<X≤60.00: ±0.70 mm 60.00<X≤100.00: ±1.00 mm 100.00<X≤160.00: ±1.30 mm X>160.00: ±1.60 mm unless otherwise noted

DESCRIPTION	MATERIAL	PLATING/COLOR
housing	PA66 (UL94V-0)	
push button	PA66 (UL94V-0)	
contacts	copper alloy	tin







WIRE ASSEMBLY						
	UL	IEC				
Wire Range	24~16 AWG	0.2~1.5 mm²				
Strip Length	9~10 mm					

This	This series is constructed of single piece modules where L is the total length, P is the pitch, and N is the number of poles.											
N	02	03	04	05	06	07	08	09	10	11	12	13
L	7.70	11.20	14.70	18.20	21.70	25.20	28.70	32.20	35.70	39.20	42.70	46.20
В	3.50	7.00	10.50	14.00	17.50	21.00	24.50	28.00	31.50	35.00	38.50	42.00
N	14	15	16	17	18	19	20	21	22	23	24	
L	49.70	53.20	56.70	60.20	63.70	67.20	70.70	74.20	77.70	81.20	84.70	
В	45.50	49.00	52.50	56.00	59.50	63.00	66.50	70.00	73.50	77.00	80.50	

Additional Resources: Product Page | 3D Model

CUI Devices | SERIES: TBP03P2-350 | DESCRIPTION: TERMINAL BLOCK date 11/30/2021 | page 3 of 3

## **REVISION HISTORY**

rev.	description	date
1.0	initial release	10/07/2021
1.01	added blue/orange color option	11/30/2021

The revision history provided is for informational purposes only and is believed to be accurate.

# **CUI** DEVICES

CUI Devices offers a one (1) year limited warranty. Complete warranty information is listed on our website.

CUI Devices reserves the right to make changes to the product at any time without notice. Information provided by CUI Devices is believed to be accurate and reliable. However, no responsibility is assumed by CUI Devices for its use, nor for any infringements of patents or other rights of third parties which may result from its use.

CUI Devices products are not authorized or warranted for use as critical components in equipment that requires an extremely high level of reliability. A critical component is any component of a life support device or system whose failure to perform can be reasonably expected to cause the failure of the life support device or system, or to affect its safety or effectiveness.

# **X-ON Electronics**

Largest Supplier of Electrical and Electronic Components

Click to view similar products for Pluggable Terminal Blocks category:

Click to view products by CUI Devices manufacturer:

Other Similar products are found below:

57.510.0053 MC 1.5/6-ST-3.5 GY AU ET02015000J0G 860505 860516 860810 GBPACX-12 93.731.4953.0 PV05-5,08-K PVP03-3,50 PVS02-5,00 1-1986160-3 1377680000 1531000000 1546228-5 ELFP03110 ELFP10210 ELFT07250 ELVD12100 ELVF09400 ELVP03100 ELXH071G0E 1700410 1746952 1760336 1809474 1855000000 19346 1946309 1950227 1973592 19892 25.320.4053.1 25.320.4553.9 25.320.4753.1 25.320.5453.1 25.340.0353.1 25.340.1053.1 25.345.3553.0M001 25.640.3553.1 SH02-5,08 SH06-3,81 SH08-5,08 SH08-5,08-K SH12-5,08 SHS04-5,00 30.303 30.305 30.306 1719561