

**date** 09/16/2021

page 1 of 6

## **SERIES:** SDI65-U | **DESCRIPTION:** AC-DC POWER SUPPLY

#### **FEATURES**

- DoE Level VI, CoC Tier 2 efficiency
- 65 W power
- universal input (90~264 Vac)
- compact size
- single regulated output from 12~48 Vdc
- over voltage and short circuit protections
- UL/cUL and PSE safety approvals
- custom designs available
- certified to 60950-1 and 62368-1 standards



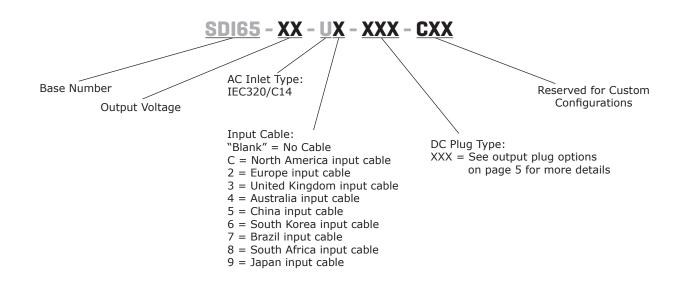


MODEL	output voltage	output current	output power	ripple and noise <sup>1</sup>	efficiency level <sup>2</sup>
	(Vdc)	max (A)	max (W)	<b>max</b> (mVp-p)	
SDI65-12-U	12	5	60	120	VI
SDI65-15-U	15	4.34	65	150	VI
SDI65-18-U	18	3.62	65	180	VI
SDI65-19-U	19	3.43	65	190	VI
SDI65-24-U	24	2.71	65	240	VI
SDI65-48-U	48	1.36	65	480	VI

Notes: 1. At full load, nominal input, 20 MHz bandwidth oscilloscope, each output terminated with 0.1 µF multilayer ceramic and 10 µF low ESR electrolytic capacitors.

2. CoC Tier 2 compliant

#### **PART NUMBER KEY**



### **INPUT**

parameter	conditions/description	min	typ	max	units
voltage		90		264	Vac
frequency		47		63	Hz
current				1.4	А
inrush current	at 240 Vac, full load, 25°C, cold start			80	А
leakage current				3.5	mA
no load power consumption	at 230 Vac			0.150	W

### **OUTPUT**

parameter	conditions/description	min	typ	max	units
regulation			±5		%

### **PROTECTIONS**

parameter	conditions/description	min	typ	max	units
over voltage protection	output latch off			150	%
over current protection	output shut down, auto recovery			180	%
short circuit protection	output shut down, auto recovery				

### **SAFETY & COMPLIANCE**

parameter	conditions/description	min	typ	max	units
isolation voltage	input to output at 10 mA for 1 minute input to frame ground at 10 ma for 1 minute		3,000 1,500		Vac Vac
isolation resistance	input to output at 500 Vdc input to frame ground at 500 Vdc	10 10			MΩ MΩ
safety approvals	UL/cUL (60950-1, 62368-1), PSE, LPS, UKCA				
EMI/EMC	FCC Part 15B Class B, CE				
MTBF	as per Telcordia SR-332, 25°C	300,000			hours
RoHS	yes				

### **ENVIRONMENTAL**

parameter	conditions/description	min	typ	max	units
operating temperature		0		40	°C
storage temperature		-20		80	°C
operating humidity	non-condensing	20		80	%
storage humidity	non-condensing	10		90	%

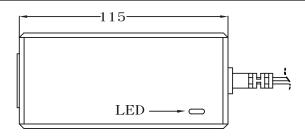
### **MECHANICAL**

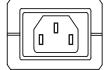
parameter	conditions/description	min	typ	max	units
dimensions	115 x 53 x 38				mm
inlet plug	IEC320/C14				
weight	without ac cord		310		g


#### **MECHANICAL DRAWING**

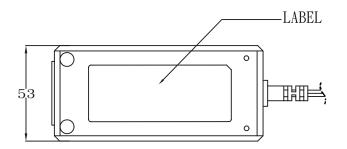


tolerance: ±1.0 mm



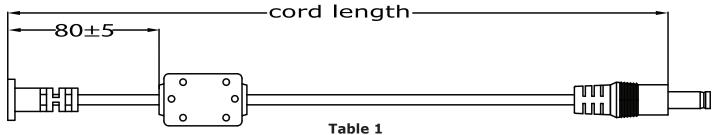






#### DC CORD


units: mm

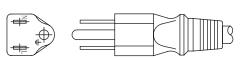


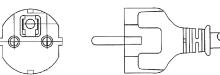
MODEL NO.	CABLE	CORD LENGTH
SDI65-12-U	UL1185, 16 AWG	1,500 mm ±30
SDI65-15-U	UL1185, 16 AWG	1,500 mm ±30
SDI65-18-U	UL2468, 18 AWG	1,500 mm ±30
SDI65-19-U	UL2468, 18 AWG	1,500 mm ±30
SDI65-24-U	UL2468, 18 AWG	1,500 mm ±30
SDI65-48-U	UL2468, 20 AWG	1,500 mm ±30

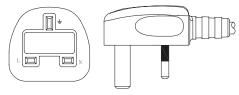
CUI Inc | SERIES: SDI65-U | DESCRIPTION: AC-DC POWER SUPPLY

#### **AC CORD**

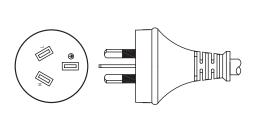


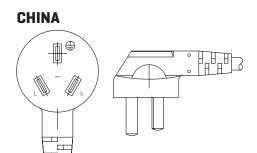


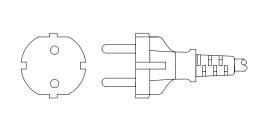








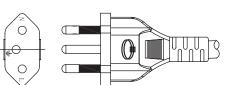




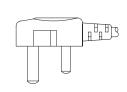
**SOUTH KOREA** 

**JAPAN** 

**BRAZIL** 







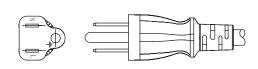
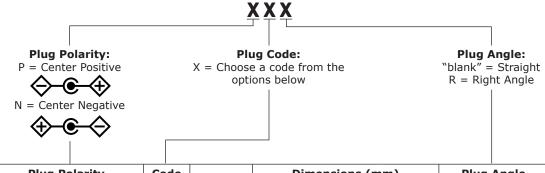


Table 2

TATA3

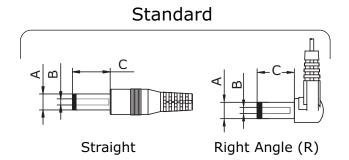
AC INPUT	CORD LENGTH
North America	1,830 mm ±30
Europe	1,830 mm ±30
United Kingdom	1,830 mm ±30
Australia	1,830 mm ±30
China	1,830 mm ±30
South Korea	1,830 mm ±50
Brazil	1,830 mm ±30
South Africa	1,830 mm ±50
Japan	1,830 mm ±30

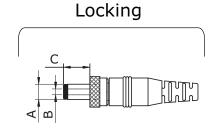
### **DC PLUG TYPE PART NUMBER KEY**

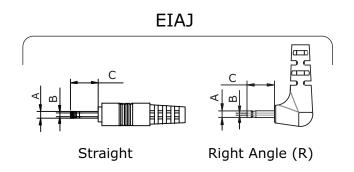


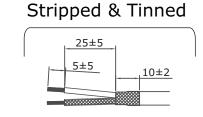
Plug P	olarity	Code		Dimensions (mm)		Plug A	Angle	
Center Pos.	Center Neg.	Option	Туре	А	В	С	Straight	Right
•	•	5	Standard	5.5	2.1	9.5	•	•
•	•	6	Standard	5.5	2.5	9.5	•	•
•	•	7	Standard	3.5	1.35	9.5	•	•
•	•	8	Standard	3.8	1.35	9.5	•	•
•	•	9	Standard	3.8	1.05	9.5	•	•
•	•	10	Locking	5.5	2.1	9.5	•	N/A
•	•	11	Locking	5.5	2.5	9.5	•	N/A
•	•	12	EIAJ-1	2.35	0.7	9.5	•	•
•	•	13	EIAJ-2	4.0	1.7	9.5	•	•
•	•	14	EIAJ-3	4.75	1.7	9.5	•	•
N/A	N/A	ST	Stripped & Tinned			N/A	N/A	

Note: 1. Contact CUI for additional plug options









#### **REVISION HISTORY**

rev.	description	date
1.0	initial release	05/13/2015
1.01	updated datasheet	09/15/2016
1.02	added 62368-1 standard	08/31/2018
1.03	removed GS	12/20/2019
1.04	company logo updated	07/23/2020
1.05	UKCA added to specification	08/11/2021
1.06	plug polarity symbols updated	09/16/2021

The revision history provided is for informational purposes only and is believed to be accurate.



**Headquarters** 20050 SW 112th Ave. Tualatin, OR 97062 **800.275.4899** 

Fax 503.612.2383 **cui**.com techsupport@cui.com

This device complies with part 15 of the FCC Rules. Operation is subject to the following two conditions:

- (1) This device may not cause harmful interference, and
- (2) this device must accept any interference received, including interference that may cause undesired operation.

CUI offers a one (1) year limited warranty. Complete warranty information is listed on our website.

CUI reserves the right to make changes to the product at any time without notice. Information provided by CUI is believed to be accurate and reliable. However, no responsibility is assumed by CUI for its use, nor for any infringements of patents or other rights of third parties which may result from its use.

CUI products are not authorized or warranted for use as critical components in equipment that requires an extremely high level of reliability. A critical component is any component of a life support device or system whose failure to perform can be reasonably expected to cause the failure of the life support device or system, or to affect its safety or effectiveness.

# **X-ON Electronics**

Largest Supplier of Electrical and Electronic Components

Click to view similar products for Desktop AC Adapters category:

Click to view products by CUI Inc manufacturer:

Other Similar products are found below:

212A2136 ADP485-01 SWA-1202 SWA-1501 212A2220 KR8-PS01 1894875 FWE050024B-10A 820A4080G 825A0057-03 SWA-1704W AD5012N2LM-(401) TRH21A120-49E03-Level-VI FWC100024A-11A FWE050012B-10A AC-DC ADAPTER 90W w/ Cable FWA065024A-11A PSA120U-560L6 96PSA-A63W18V1-M 1895235 PW-C0725-W2-B 57-U1 57-U2 CENB1040A1245F02 SED80N2-16.0 SED80N3-16.0 RFQ43442-01 YS50-1903150 PCM50UT04 PCM50UT05 Adapter 24V230W FSP230-AAAN3 WIRE FSP TRH100A240-11E12 VI TR70MB360-01E03 VI TRH50A240-11E01 VI TRE36A120-01G03 VI TRH100A180-11E12 VI AMA65DR4-120054Y AMA90DR4-240037Y AMA90DR5-120075Y AMA24DR4-120150Y AMA24DR5-120150Y AMA36DR4-120250Y TRE36A050-11G02 VI TRE36A090-11G03 VI TRE36A120-11G03 VI TRE36A135-11G03 VI TRE36A150-11G03 VI TRE36A180-11G03 VI TRE36A180-11G03 VI TRE36A240-11G03 VI TRE36A360-11E03 VI