

SERIES: SWM12-E | DESCRIPTION: AC-DC POWER SUPPLY

FEATURES

- up to 12 W power
- EN 60601-1 4th edition
- compact vertical or horizontal mount
- universal input (90~264 Vac)
- single regulated output from 5~24 Vdc
- over voltage and short circuit protections
- DOE Level VI / CoC Tier 2 efficiency
- 2 MOPP compliant



.....

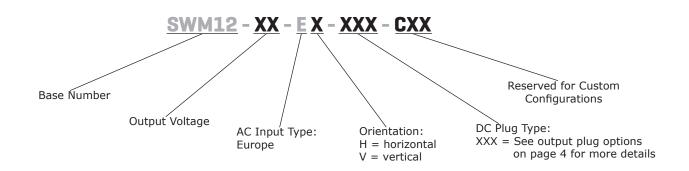


MODEL	output voltage (Vdc)	output current max (A)	output power max (W)	ripple and noise ¹ max (mVp-p)	efficiency level ²
SWM12-5-E	5	2.4	12	100	VI
SWM12-6-E	6	2.0	12	120	VI
SWM12-9-E	9	1.33	12	180	VI
SWM12-12-E	12	1.0	12	250	VI
SWM12-15-E	15	0.8	12	250	VI
SWM12-18-E	18	0.66	12	350	VI
SWM12-24-E	24	0.50	12	350	VI

Notes: 1. At full load, 100 ~ 240 Vac input, 20 MHz bandwidth oscilloscope, output terminated with a low ESR 47 µF electrolytic and 0.1 µF multilayer capacitor. 2. CoC Tier 2 compliant.

PART NUMBER KEY

.....



INPUT

parameter	conditions/description	min	typ	max	units
voltage		90		264	Vac
frequency		47		63	Hz
current	at 115 Vac, full load at 230 Vac, full load			1.0 0.5	A A
inrush current	at 115 Vac, full load, cold start at 230 Vac, full load, cold start			30 60	A A
leakage current	at 240 Vac, 50 Hz			0.1	mA
no load power consumption	at 115/230 Vac, 60/50 Hz			0.075	W

OUTPUT

parameter	conditions/description	min	typ	max	units
line regulation			±1		%
load regulation			±5		%
start-up time	at 100 Vac, to 90% of rated output voltage			3	S
rise time	at nominal input voltage, full load, from 10% to 90% of output voltage			50	ms
hold-up time	at nominal input voltage, full load	8.3			ms

PROTECTIONS

parameter	conditions/description	min	typ	max	units
over voltage protection	output shutdown, auto recovery				
over current protection	output shutdown, auto recovery			200	%
short circuit protection	output shut down, auto recovery				

SAFETY & COMPLIANCE

parameter	conditions/description	min	typ	max	units
isolation voltage	input to output		4,000		Vac
isolation resistance	input to output at 500 Vdc for 3 seconds	50			MΩ
safety approvals	medical TUV EN 60601-1				
EMI/EMC	CE				
MTBF	as per MIL-HDBK-217F	100,000			hours
RoHS	2011/65/EU				

ENVIRONMENTAL

.....

parameter	conditions/description	min	typ	max	units
operating temperature		0		40	°C
storage temperature		-20		85	°C
operating humidity	non-condensing	10		90	%
storage humidity	non-condensing	5		90	%
altitude			5,000		m

.....

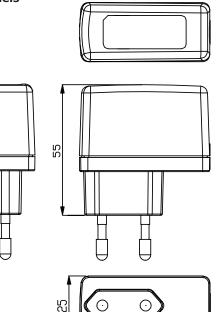
MECHANICAL

parameter	conditions/description	min	typ	max	units
dimensions	horizontal models: 55 x 25 x 55 vertical models: 53 x 41 x 46				mm mm
inlet plug	Europe				
weight	horizontal models vertical models		70 75		g g
color	black				

MECHANICAL DRAWINGS

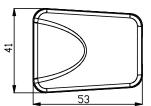
units: mm tolerance: ±1 mm

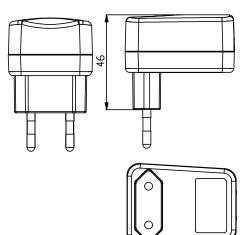
Horizontal Models



55

Vertical Models





DC CORD

units: mm

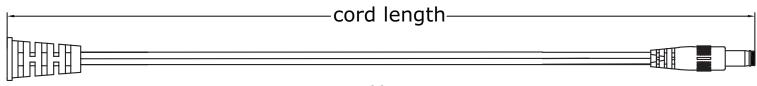


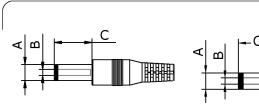
	Table 1				
MODEL NO.	CABLE	CORD LENGTH			
SWM12-5-E	UL2468, 20 AWG	1,500 mm ±50			
SWM12-6-E	UL2468, 20 AWG	1,500 mm ±50			
SWM12-9-E	UL2468, 20 AWG	1,500 mm ±50			
SWM12-12-E	UL2468, 22 AWG	1,500 mm ±50			
SWM12-15-E	UL2468, 22 AWG	1,500 mm ±50			
SWM12-18-E	UL2468, 24 AWG	1,500 mm ±50			
SWM12-24-E	UL2468, 24 AWG	1,500 mm ±50			

DC PLUG TYPE PART NUMBER KEY

			<u>}</u>	X X				
Plug Polarity: Plug Code: Plug A P = Center Positive X = Choose a code from the options below "blank" = options below O O R = Righ N = Center Negative O								Straight
Plug P	olarity	Code		Dim	ensions (n	nm)	Plug /	Angle
Center Pos.	Center Neg.	Option	Туре	А	В	С	Straight	Right
٠	•	5	Standard	5.5	2.1	9.5	•	•
٠	•	6	Standard	5.5	2.5	9.5	•	•
٠	•	7	Standard	3.5	1.35	9.5	•	•
٠	•	8	Standard	3.8	1.35	9.5	•	•
٠	•	9	Standard	3.8	1.05	9.5	•	•
٠	•	12	EIAJ-1	2.35	0.7	9.5	•	•
٠	•	13	EIAJ-2	4.0	1.7	9.5	•	•
٠	•	14	EIAJ-3	4.75	1.7	9.5	•	•
N/A	N/A	ST		Stripped	& Tinned		N/A	N/A
N/A	N/A	MUB	USB	Mic	cro USB Type	e B	•	N/A
N/A	N/A	CUB	USB	USB USB Type C N/A				N/A

Note: 1. Contact CUI for additional plug options

Standard

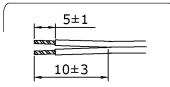


Straight

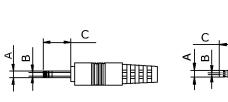
.....

Right Angle (R)

Stripped & Tinned



EIAJ

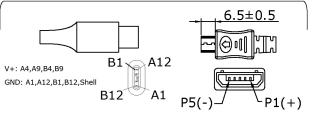


Straight



▥

USB



USB Type C

Micro USB Type B

.

REVISION HISTORY

rev.	description	date
1.0	initial release	06/27/2017
1.01	USB-C added to dc plug type number key	08/20/2020

The revision history provided is for informational purposes only and is believed to be accurate.



a bel group

Headquarters 20050 SW 112th Ave. Tualatin, OR 97062 800.275.4899

Fax 503.612.2383 cui.com techsupport@cui.com

This device complies with part 15 of the FCC Rules. Operation is subject to the following two conditions: (1) This device may not cause harmful interference, and

(2) this device must accept any interference received, including interference that may cause undesired operation.

CUI offers a one (1) year limited warranty. Complete warranty information is listed on our website.

CUI reserves the right to make changes to the product at any time without notice. Information provided by CUI is believed to be accurate and reliable. However, no responsibility is assumed by CUI for its use, nor for any infringements of patents or other rights of third parties which may result from its use.

CUI products are not authorized or warranted for use as critical components in equipment that requires an extremely high level of reliability. A critical component is any component of a life support device or system whose failure to perform can be reasonably expected to cause the failure of the life support device or system, or to affect its safety or effectiveness.

X-ON Electronics

Largest Supplier of Electrical and Electronic Components

Click to view similar products for Wall Mount AC Adapters category:

Click to view products by CUI Inc manufacturer:

Other Similar products are found below :

ADP-163 E ADP-167 J ADP-168 K ADP-159 A ADP-165 G PSAC05A-050L6 RLMDT361800 DA10-050CH DA5-050US-B RLMDT701800 WSU120-2000-R13 WSU180-1330-13 AC-DC ADAPTER 160W WSU120-2000-13 WSU150-0800-13 WSU075-3200-13 WSU060-2000-R13 WSU090-2500-13 WSU050-2000-R13 WSU240-1000-13 WSU240-0500-R13 WSU075-1500-13 WSU050-3000-13 WSU120-1500-13 WSU120-1500-R13 WSU045-1500-13 WSU240-0750-13 WSU090-2500-R13 WSU240-1500-13 WSU180-0660-13 WSU075-1500-R13 WSU090-1300-13 WSU180-1330-R13 BB-SMI1812VP230C1 WSU050-1500-13 WSU090-0800-13 WSU120-0700-13 WSU045-3000-13 WSU180-0450-13 WSU150-0560-R13 WSU135-0880-13 WSU120-3000-13 WSU120-1000-R13 WSU090-1300-R13 WSU060-1250-R13 WSU060-1250-13 WSU045-2000-R13 WSU045-1500-R13 PSAC05A-050L6M 392007-01