

SCHOTTKY DIODE MODULE TYPES 200A / 20V-45V

Features

High Surge Capability Types Up to 45V V_{RRM} Isolation Type Package Electrically Isolation base plate

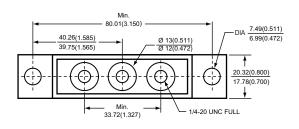
Maximum Ratings

Operating Temperature : -55°C to+150 °C Storage Temperature : -55°C to+150 °C

Part Number	Maximum Recurrent Peak Reverse Voltage	Maximum RMS Voltage	Maximum DC Blocking Voltage
MBRT20020(R)	20V	14V	20V
MBRT20030(R)	30V	21V	30V
MBRT20035(R)	35V	25V	35V
MBRT20040(R)	40V	28V	40V
MBRT20045(R)	45V	32V	45V

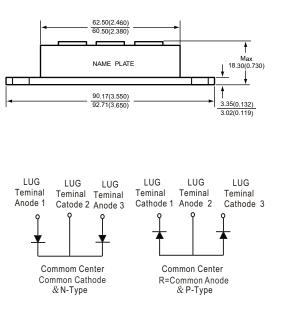


Dimensions in mm (1 mm = 0.0394")



Electrcal Characteristics @ 25°C Unless Otherwise Specified

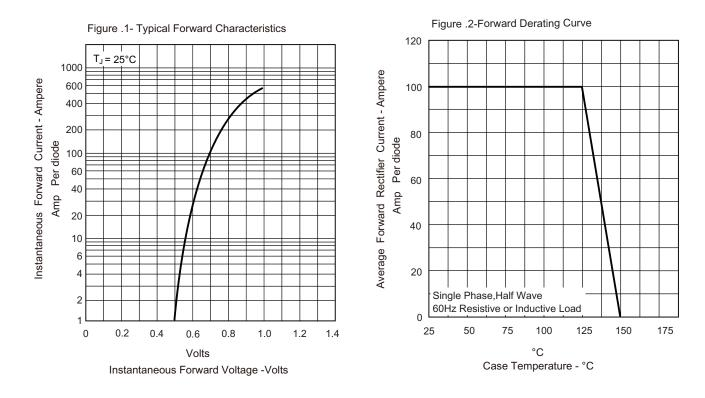
Average Forward Current (Per pkg)	F(AV)	200A	T _c =125°C
Peak Forward Surge Current (Per diode)	IFSM	1500A	8.3ms,half sine
Maximum (Per diode) Instantaneous Forward Voltage	V _F	0.70V	Iғм=100А; Тј=25°С
Maximum Instantaneous Reverse Current At Rated DC Blocking Voltage (Per diode)	I _R	1 mA 8 mA 30 mA	T _J = 25°C T _J =125°C T _J =150°C
Isolation Voltage	Viso	2500V	A.C. 1 minute
Maximum Thermal Resistance Junction To Case (Per diode)	Røjc	0.45°C/W	
Weight		103g	

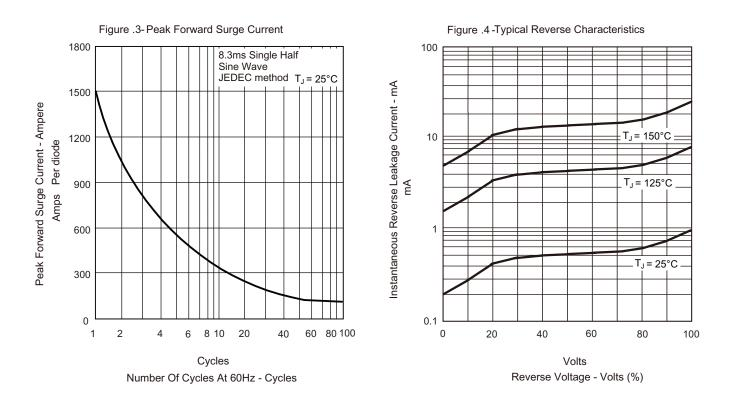


NOTE : (1) Pulse Test: Pulse Width 300 μ sec,Duty<2%



MBRT20020(R) THRU MBRT20045(R)





www.dacosemi.com.tw -2-



Disclaimer

DACO Semiconductor reserve the right to make modifications, enhancements, improvements, corrections or other changes without further notice to this document and any product described herein.

DACO Semiconductor makes no warranty, representation or guarantee regarding the suitability of its products for any particular purpose, nor does DACO Semiconductor assume any liability arising out of the application or use of any product or circuit, and specifically disclaims any and all liability, including without limitation special, consequential or incidental damages.

Purchasers is responsible for its products and applications using DACO Semiconductor products, including compliance with all laws, regulations and safety requirements or standards, regardless of any support or applications information provided by DACO Semiconductor. "Typical" parameters which may be provided in DACO Semiconductor data sheets and/or specifications can and do vary in different applications and actual performance may vary over time. All operating parameters, including "Typicals" must be validated for each customer application by customer's technical experts.

DACO Semiconductor products are not designed, authorized or warranted to be suitable for use in life support, life-critical or safety-critical systems or equipment, nor in applications where failure or malfunction of DACO Semiconductor's product can reasonably be expected to result in personal injury, death or severe property or environmental damage. DACO Semiconductor accept no liability for inclusion and/or use of DACO Semiconductor's products in such equipment or applications and therefore such inclusion and/or use is at the customer's own risk.

Purchasers buy or use DACO Semiconductor products for any such unintended or unauthorized application, Purchasers shall indemnify and hold DACO Semiconductor and its suppliers and distributors harmless against all claims, costs, damages, and expenses, and reasonable attorney fees arising out of, directly or indirectly, any claim of personal injury or death associated with such unintended or unauthorized use, even if such claim alleges that DACO Semiconductor was negligent regarding the design or manufacture of the part.

No part of this publication may be reproduced or transmitted in any form or by any means, electronic or mechanical, including photocopying and recording, or any information storage or retrieval system, or otherwise, without the prior written permission of DACO Semiconductor Co., Ltd.

X-ON Electronics

Largest Supplier of Electrical and Electronic Components

Click to view similar products for Discrete Semiconductor Modules category:

Click to view products by DACO SEMICONDUCTOR manufacturer:

Other Similar products are found below :

 M252511FV
 DD260N12K-A
 DD285N02K
 DD380N16A
 DD89N1600K-A
 APT2X21DC60J
 B522F-2-YEC
 MSTC90-16
 ND104N16K

 25.163.0653.1
 25.163.2453.0
 25.163.4253.0
 25.190.2053.0
 25.194.3453.0
 25.320.4853.1
 25.320.5253.1
 25.326.3253.1
 25.326.3553.1

 25.330.1653.1
 25.330.4753.1
 25.330.5253.1
 25.334.3253.1
 25.334.3353.1
 25.350.2053.0
 25.352.4753.1
 25.522.3253.0
 T483C
 T484C

 T485F
 T485H
 T512F-YEB
 T513F
 T514F
 T554
 T612FSE
 25.161.3453.0
 25.194.3253.0
 25.325.1253.1
 25.326.4253.1

 25.330.0953.1
 25.332.4353.1
 25.350.2453.0
 25.352.1453.0
 25.352.2453.0
 25.352.5453.1
 25.522.3353.0

 25.602.4053.0
 25.332.4353.1
 25.350.1653.0
 25.352.1453.0
 25.352.2453.0
 25.352.5453.1
 25.522.3353.0