

# AA15S/D/T Series

15W Single, Dual, and Triple Output AC/DC Power Module





#### **FEATURES**

- Encapsulated compact AC-DC power supply
- Single-, Dual- and Triple Output Models
- Over Load and Over Voltage Protection
- 3 Mounting Package Versoins:
  - Solder pins for direct PCB mount
  - -Screw terminal block for chassis mount
  - DIN-Rail Mounting
- Universal Input voltage range 85-264 VAC, 47-440 Hz
- 3kVAC Isolatoin, Protection Class II level
- UL/UL/IEC/EN 60950-1 Certified , CE Marked
- UL508 Approval (Selective)
- Lead free, RoHs Compliant
- 3 Year Product Warranty



















The AA15S/D/T series , isolated fully encapsulated 15W AC/DC power module with 3,000VAC isolation. With Universal input voltage 85-264VAC and International safety approvals, these power modules are ideal for applications in commercial and industrial electronic equipment. These isolated AC/DC converters are the latest offering from a world leader in power systems technology and manufacturing — Delta Electronics, Inc. With creative design technology and optimization of component placement, these converters possess outstanding electrical and thermal performance, as well as extremely high reliability under highly stressful operating conditions. industrial electronic equipment.

<b>Model List</b>								
	Output	Output Current	Input C	urrent	Max. capacitive	Efficiency		
Model Number	Voltage		115VAC	, 60Hz	Load	(typ.)	UL60950-1	UL508
		Max.	@Max. Load	@No Load		@Max. Load	Approval	Approval
	VDC	mA	mA(typ.)	mA(typ.)	μF	%		
AA15S0500A	5	3000	290	30	3900	75	0	0
AA15S1200A	12	1250	275	30	2200	79	0	0
AA15S1500A	15	1000	275	30	2200	79	0	0
AA15S2400A	24	625	275	30	1000	79	0	0
AA15S4800A	48	310	273	30	680	79	0	0
AA15D1212A	±12	±650	275	30	*1500	79	0	0
AA15D1515A	±15	±500	275	30	*1500	79	0	0
A A 4 E D 0 E 4 0 A	5	1500	200	20	2000	72	_	
AA15D0512A	*12	625	302	30	1500	12	0	
	5	2000			2200		_	
AA15T051212A	*12	200	290	30	1500	74	0	
	*-12	-200			1500			
	*5	2000			2200			
AA15T051515A	*15	150	284	30	1500	74	0	
	*-15	-150			1500			

<sup>\*</sup> Output voltage accuracy 4% max.

<sup>\*</sup> For each output



Input Characteristics								
Parameter	Model	Min.	Тур.	Max.	Unit			
Input Voltage Range		85		264	VAC			
Input Frequency Range	All Models	47		440	Hz			
Input Voltage Range		120		370	VDC			
laringh Course at (Cold Start at 25°C)	115VAC			15	Α			
Inrush Current (Cold Start at 25°C)	230VAC			30	Α			

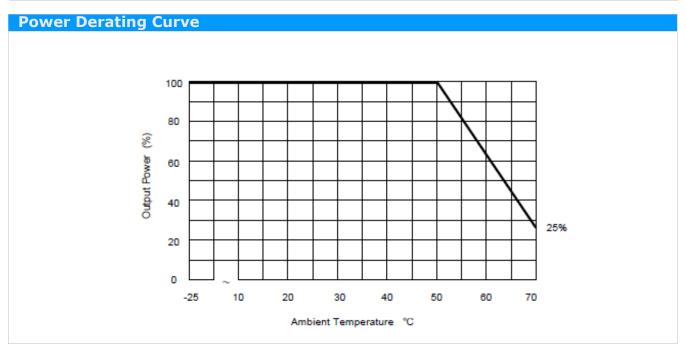
Output Characteristics							
Parameter		Conditions		Min.	Тур.	Max.	Unit
Output Voltage Accuracy					±1.0	±2.0	%
Line Regulation			Vin=Min. to Max.		±0.5	±1.0	%
Load Degulation		lout=Min. to Max.	Single Output Models		±0.5	±1.0	%
Load Regulation		iout=iviiii. to iviax.	Dual/ Triple Output Models		±2.5	±5.0	%
Cross Regulation-	Vo1	NA			±1.0		%
Dual Positives / Triple	Vo2		Measured output lo = 20% to 100% of rated load Other output(s) set at 50% of rated load		±2.5		%
Output	Vo3	Other outp	ut(s) set at 50% of fated load		±2.5		%
Dinale & Noice (20ML)	Di L O NI i (OOMIL)		5VDC Output Models		1.5	1.8	%V <sub>PP</sub> of Vo
Ripple & Noise (20MHz)		Other Output Models			0.8	1.0	%V <sub>PP</sub> of Vo
Minimum Load					10		%Inom.
Over Voltage Protection		Zener diode clamp			120		% of Vo
Temperature Coefficient					±0.01	±0.02	%/°C
Overshoot						5	% Vout
Current Limitation		Foldback, auto-recovery (long term overload condition may cause damage)		105			%Inom.
Short Circuit Protection		Hiccup mode, indefinite (automatic recovery)					

<b>General Charac</b>	teristics							
Parameter	Condit	ions	Min.	Тур.	Max.	Unit		
I/O Isolation Voltage	Input to Output,	60 Seconds	3000			VACrms		
I/O Isolation Resistance	500 V	DC	100			ΜΩ		
Switching Frequency				100		KHz		
Hold-up Time				20		ms		
MTBF (calculated)	MIL-HDBK-217F@25	°C, Ground Benign	280,000			Hours		
Protection Class II	According IEC	C/EN 60536						
Safety Approvals	cUL/UL 60950-1,IEC/EN 60950-1							
, ,,	UL508 for selective models							
EMC Emission	Conducted ar	nd radiated	EN 55011 class B, E	N 55032 clas	s B, FCC pa	art 15 class B		
	Stand	ard	Specification Requirement			Performance Criteria		
	ESD	EN61000-4-2	Air ±8KV Cont. ±4KV			В		
	Radiated immunity	EN61000-4-3	10V/m			Α		
EMC Immunity according	Fast transient EN61000-4-4		±2KV,			В		
EN61000-6-1	Surge EN61000-4-5		±1KV			В		
	Conducted immunity	EN61000-4-6	10Vrms			В		
	PFMF	EN61000-4-8	30.	A/m		Α		
	Dips	EN61000-4-11	30%, 10ms			В		
	Diba	LINO 1000-4-11	>95%, 5000ms			С		



Input Fuse	
	All Models
Built-in Fuse	2A / 250VAC
External Fuse (Recommended)	1.5A Slow – Blow Type

Environmental Specifications								
Parameter		Conditions						
Temperature Range (operational)	Ambient	-25°C	+70°C					
Storage Temperature Range		-40°C	+85°C					
Over Temperature Protection	Internal IC junction temperature	140°C shutdown, 6	65°C automatic recovery					
Cooling	Free-Air convection							
Humidity (non condensing)			95 % rel. H					



#### **Notes**

- 1 All Specifications typical at Ta=+25°C, resistive load, 115VAC, 60Hz input voltage and after warm-up time rated output current unless otherwise noted.
- 2 Ripple & Noise measurement bandwidth is 0~20 MHz
- 3 These power modules require a minimum output loading to maintain specified regulation, operation under no-load conditions will not damage the power supplies however they may not meet all listed specifications.
- 4 Specifications are subject to change anytime without notice



# **Mechancial Drawing PCB Mount** 6.0 [0.24] 19.5 [0.77] 0.7 [0.03] 11.43 8.89 [0.45] [0.35] Mounting M4.0 Thread 62.0 [2.44] 39.8 [1.57] 46.0 [1.81] Bottom View 20.32 [0.80] 54.0 [2.13]

Pin C	Pin Connections								
Pin	Single	Single Dual Dual (±12, ±15) (0512)							
1		AC(N) – AC Neutral							
2		AC(L) – AC Line							
3		No Pin							
4	-Vout	-Vout	Commo n						
5	No Pin	Common	+Vout2	+Vout2					
6	+Vout	+Vout	-Vout1	-Vout1					
7	No	o Pin	+Vout1	+Vout1					

- ► All dimensions in mm (inches)
- ►Tolerance: ±0.5 (±0.02)
- ▶Pin diameter ⇔ 1.0 ±0.1 (0.04±0.004)

#### **Physical Outline**

Case Size 74.0x54.0x19.5mm (2.91x2.13x0.77 inches)

Plastic resin + Fiberglass (flammability to UL 94V-0 rated) Case Material

Pin Material Copper Alloy with Gold Plate Over Nickel Subplate

Weight : 140g

# Mechancial Drawings Chassis Mount (Option code, suffix C) Ð 54.0 [2.13] Top view 8 4 POWER"GOOD"INDICATOR 86.0 [3.39] 96.0 [3.78] 10.0 [0.39] 76.0 [2.99]

Termin al	Single	Dual (±12, ±15) Dual (0512)		Triple			
1		AC(N) - A	C Neutral				
2		AC(L) – AC Line					
3		NC					
4	-Vout	-Vout	-Vout2	Comm on			
5	NC	Commo n	+Vout2	+Vout2			
6	+Vout	+Vout	-Vout1	-Vout1			
7	N	IC	+Vout1	+Vout1			

NC: No Connection

- ► All dimensions in mm (inches)
- ►Tolerance: X.X±0.5 (X.XX±0.02)

X.XX±0.25 ( X.XXX±0.01)

▶Pin pitch tolerance: ±0.25 (0.01)



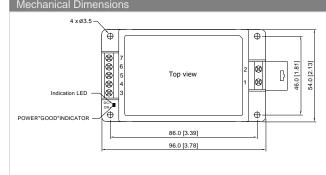
#### **Physical Outline**

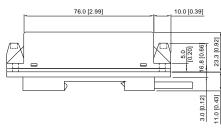
Case Size : 96.0x54.0x23.3mm (3.78x2.13x0.92 inches)

Case Material : Plastic resin + Fiberglass (flammability to UL 94V-0 rated)

Weight : 130g

## Mechancial Dawings Chassis Mounting with DIN Rail Kit (Option code, suffix D)





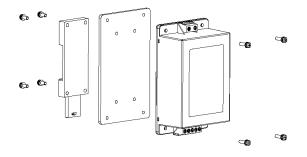
#### **Physical Outline**

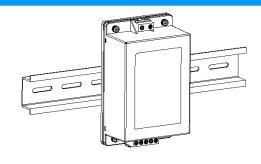
Case Size : 96.0x54.0x23.3mm (3.78x2.13x0.92 inches)

Case Material : Plastic resin + Fiberglass (flammability to UL 94V-0 rated)

Weight : 190g

### **DIN-Rail Mounting Kit**





P5



Part Numbering System							
Α	A	15	Т	05	12	12	A
Product typ	Family series	Watt	Number of Outputs	Output Voltage I	Output Voltage II	Output Voltage III	Option Code
AC/DC Power Module	Industrial application	15 -15W	S - Single	05 - 5V	00 - not applicable	12 - 12V	A - PCB Mount
			D - Dual	12 - 12V	12 - 12V	15 - 15V	C - Chassis Mount
			T - Triple	15 - 15V	15 - 15V		D –C code module + Din-rail kit
				24 - 24V			
				48 - 48V			

Website: www.deltaww.com/dcdc

Telephone:

East Coast: 978-656-3993 West Coast: 510-668-5100 Fax: (978) 656 3964 Email: dcdc@deltaww.com

Europe:

Phone: +31-20-655-0967 Fax: +31-20-655-0999 Asia & the rest of world:

Telephone: +886 3 4526107 ext 6220~6224

ext 6220~6224 Fax: +886 3 4513485

#### **WARRANTY**

Delta offers a three(3) years limited warranty. Complete warranty information is listed on our web site or is available upon request from Delta.

Information furnished by Delta is believed to be accurate and reliable. However, no responsibility is assumed by Delta for its use, nor for any infringements of patents or other rights of third parties, which may result from its use. No license is granted by implication or otherwise under any patent or patent rights of Delta. Delta reserves the right to revise these specifications at any time, without notice

## **X-ON Electronics**

Largest Supplier of Electrical and Electronic Components

Click to view similar products for AC/DC Power Modules category:

Click to view products by Delta manufacturer:

Other Similar products are found below:

TUNS700F28-P TUHS5F15 CFM21M120-E TUHS25F15 CFM21M240 CFM21M050 CFM21M150 TUHS15F15 CFM21M240-E

TUHS10F15 CFM21M090-E CFM21M120 CFM21M050-E ERP-350-12 VI-HAM-IM LD03-10B12R2 CFM21M240-T ERS4120N007R26

TUNS1200F28 TUNS1200F48 DAC25-26FWX MP450-V#K#K TMPS 03-112 TMPS 03-115 TMPS 03-124 IRM-03-9S TMPS 03-109

TPP 40-112 TPP 65-105 TPP 65-112 GLM110-524 VCE05US12 RAC04-12DC/277-E RAC04-12SC/277-E RAC04-05DC/277-E

VCE10US24 KMS15-9 RAC03-24SE/277/W RAC04-0512DC/277-E MFM-15-12 MFM-15-24 MFM-15-5 MFM-20-12 MFM-20-24

MFM-20-5 MPM-05-12 MPM-05-24 MPM-05-5 MPM-10-12 MPM-10-24