

DC BLOWER	
	Rev
BFB1224H-T50R	Rev. <u>00</u>
Aug 14' 2007	
ND ONE COPY OF THIS SE R YOU SIGNED APPROVAL FOR RANGEMENT.	
'ED BY :	
	R YOU SIGNED APPROVAL F RANGEMENT.

DELTA ELECTRONICS (THAILAND) PUBLIC COMPANY LIMITED.

111 MOO 9 WELLGROW INDUSTRIAL ESTATE BANGNA-TRAD ROAD, TAMBON BANGWUA, AMPHUR BANGPAKONG, CHACHOENGSAO 24180 THAILAND TEL. +66-(0)-38522455, FAX. +66-(0)-38522477 DELTA ELECTRONICS (THAILAND) PCL.

111 MOO 9, WELLGROW INDUSTRIAL ESTATE,
BANGNA-TRAD ROAD, BANGWUA, BANGPAKONG,
TEL: +66-(0)38-522455
FAX: +66-(0)38-522477

CHACHEONGSAO 24180 THAILAND.

SPECIFICATION FOR APPROVAL

Customer:			
Description:	DC BLOWER		
Customer P/N:		REV:	
Delta Model NO.:	BFB1224H-T50R		
Sample Rev:	00	Issue NO:	
Sample Issue Date	• •	Quantity:	

1. SCOPE:

THIS SPECIFICATION DEFINES THE ELECTRICAL AND MECHANICAL CHARACTERISTICS OF THE DC BRUSHLESS BLOWER. THE BLOWER MOTOR IS WITH TWO PHASES AND FOUR POLES.

2. CHARACTERS:

DESCRIPTION
24 VDC
7.0 - 27.6 VDC
0.35 (MAX. 0.53) A
8.40 (MAX. 12.72) W
2500 R.P.M. (REF.)
0.821 (MIN. 0.750) M ³ /MIN. 29.00 (MIN. 26.49) CFM
21.00 (MIN. 17.00) ${ m mmH}_20$ 0.827 (MIN. 0.669) ${ m inchH}_20$
51.0 (MAX. 54.0) dB-A
UL: CLASS A

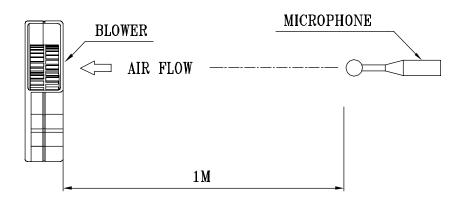
(continued)

PART NO:	
DELTA MODEL:	BFB1224H-T50R

	!
INSULATION STRENGTH	10 MEG OHM MIN. AT 500 VDC (BETWEEN FRAME AND (+) TERMINAL)
DIELECTRIC STRENGTH	5 mA MAX. AT 500 VAC 60 Hz ONE MINUTE, (BETWEEN FRAME AND (+) TERMINAL)
EXTERNAL COVER	OPEN TYPE
LIFE EXPECTANCE	50,000 HOURS CONTINOUS OPERATION AT 40 °C WITH 15 ~ 65 %RH.
ROTATION	CLOCKWISE VIEW FROM NAME PLATE SIDE
OVER CURRENT SHUT DOWN	THE CURRENT WILL SHUT DOWN WHEN LOCKING ROTOR
INSULATION TYPE	UL: CLASS A
LEAD WIRE	UL 1007 -F- AWG #24 BLACK WIRE NEGATIVE(-) RED WIRE POSITIVE(+) BLUE WIRE LOCK SIGNAL(-R00)

NOTES:

- 1. ALL READINGS ARE MEASURED AFTER STABLY WARMING UP THROUGH 10 MINUTES.
- 2. THE VALUES WRITTEN IN PARENS , (), ARE LIMITED SPEC.
- 3. ACOUSTICAL NOISE MEASURING CONDITION:



NOISE IS MEASURED AT RATED VOLTAGE IN FREE AIR IN ANECHOIC CHAMBER WITH B & K SOUND LEVEL METER WITH MICROPHONE AT A DISTANCE OF ONE METER FROM THE FAN INTAKE.

page: 2

PART NO:			
DELTA MODEL: BFB1224H-T50R			
3. MECHANICAL:			
3-1. DIMENSIONS	SEE	DIMENSIONS	DRAWIN
o o mpusm		DI LOMIO I	

- G
- 3-2. FRAME ------ PLASTIC UL: 94V-0
- 3-3. IMPELLER ------ PLASTIC UL: 94V-0
- 3-4. BEARING SYSTEM ----- TWO BALL BEARING
- 3-5. WEIGHT ----- 230 ±10 GRAMS
- 3-6. INGRESS PROTECTION ------ IP55

4. ENVIRONMENTAL:

- 4-3. OPERATING HUMIDITY ----- 5 TO 90 % RH
- 4-4. STORAGE HUMIDITY ----- 5 TO 95 % RH

5. PROTECTION:

5-1. LOCKED ROTOR PROTECTION

IMPEDANCE OF MOTOR WINDING PROTECTS MOTOR FROM FIRE IN 96 HOURS OF LOCKED ROTOR CONDITION AT THE RATED VOLTAGE.

5-2. POLARITY PROTECTION

BE CAPABLE OF WITHSTANDING IF REVERSE CONNECTION FOR POSITIVE AND NEGATIVE LEADS.

6. RE OZONE DEPLETING SUBSTANCES:

6-1. NO CONTAINING PBBs, PBBos, CFCs, PBBEs, PBDPEs AND HCFCs.

7. PRODUCTION LOCATION

7-1. PRODUCTS WILL BE PRODUCED IN CHINA OR THAILAND OR TAIWAN.

PART NO:

DELTA MODEL: BFB1224H-T50R

8. BASIC RELIABILITY REQUIREMENT:

8-1. THERMAL LOW TEMPERATURE: -40°C CYCLING HIGH TEMPERATURE: +80°C

SOAK TIME: 30 MINUTES

TRANSITION TIME < 5 MINUTES

DUTY CYCLES: 5

8-2. HUMIDITY **EXPOSURE** TEMPERATURE: +25°C ~ +65°C HUMIDITY: 90-98% RH @ +65°C

FOR 4 HOURS/CYCLE

POWER: NON-OPERATING TEST TIME: 168 HOURS

8-3. VIBRATION

TEMPERATURE: +25°C ORIENTATION: X, Y, Z POWER: NON-OPERATING

VIBRATION LEVEL: OVERALL gRMS=3.2

FREQUENCY(Hz)	$PSD(G^2/Hz)$
10	0.040
20	0.100
40	0.100
800	0.002
1000	0.002

TEST TIME: 2 HOURS ON EACH ORIENTATION

8-4. MECHANICAL TEMPERATURE: +20°C

SHOCK

ORIENTATION: X, Y, Z

POWER: NON-OPERATING ACCELERATION: 20 G MIN.

PULSE: 11 ms HALF-SINE WAVE NUMBER OF SHOCKS: 5 SHOCKS

FOR EACH DIRECTION

8-5. LIFE

TEMPERATURE: MAX, OPERATING TEMPERATURE

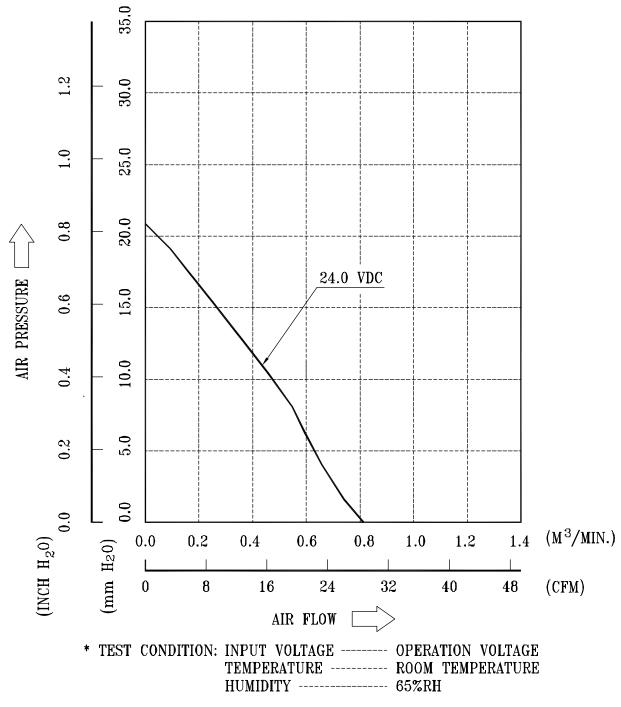
POWER: OPERATING

DURATION: 1000 HOURS MIN.

PART NO:

DELTA MODEL: BFB1224H-T50R

9. P & Q CURVE:



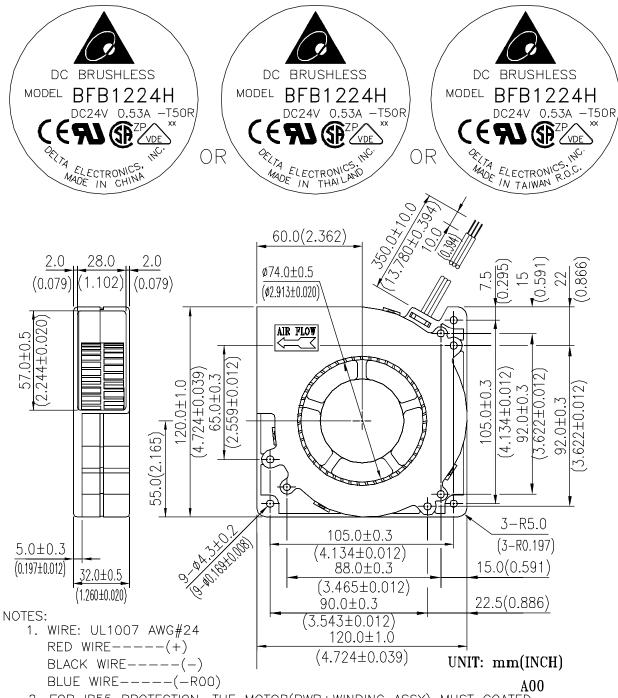
A00

р	Δ	PТ	N	n.
	П		- 13	v.

DELTA MODEL: BFB1224H-T50R

10. DIMENSION DRAWING:

LABEL:



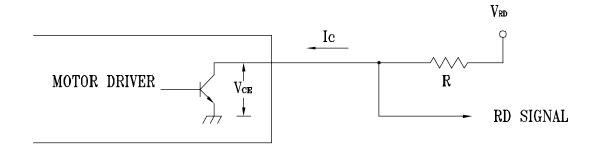
2. FOR IP55 PROTECTION, THE MOTOR(PWB+WINDING ASSY) MUST COATED BY PARYLENE WITH THICKNESS 0.005MM (REF.) DELTA P/N 4020158300

3. THIS PRODUCT IS ROHS COMPLIANT

PART NO:

DELTA MODEL: BFB1224H-T50R

- 11. ROTATION DETECT (RD) SIGNAL:
- 1. OUTPUT CIRCUIT OPEN COLLECTOR MODE:



CAUTION:

THE LEAD WIRE OF RD SIGNAL CAN NOT TOUCH THE LEAD WIRE OF POSITIVE OR NEGATIVE.

2. SPECIFICATION:

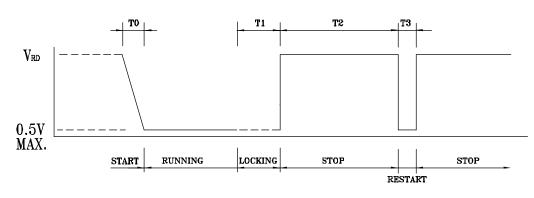
 V_{CE} (sat)=0.5V MAX.

 $V_{RD} = 30V MAX.$

 $I_c = 5mA MAX.$

 $R \ge V_{RD} / I_{C}$

3. ROTATION DETECT WAVEFORM:



 $T0=60.0\pm18nS$

 $T2=2.0\pm0.60S$

 $T1 = 0.8 \pm 0.24S$

 $T3 = 0.30 \pm 0.09S$



Descriptions:

- 1. Delta will not guarantee the performance of the products if the application condition falls outside the parameters set forth in the specification.
- A written request should be submitted to Delta prior to approval if deviation from this specification is required.
- 3. Please exercise caution when handling fans. Damage may be caused when pressure is applied to the impeller, if the fans are handled by the lead wires, or if the fans are hard-dropped to the production floor.
- 4. Except as pertains to some special designs, there is no guarantee that the products will be free from any such safety problems or failures as caused by the introduction of powder, droplets of water or encroachment of insect into the hub.
- 5. The above-mentioned conditions are representative of some unique examples and viewed as the first point of reference prior to all other information.
- 6. It is very important to establish the correct polarity before connecting the fan to the power source. Positive (+) and Negative (-). Damage may be caused to the fans if connection is with reverse polarity, as there is no foolproof method to protect against such error.
- 7. Delta fans are not suitable where any corrosive fluids are introduced to their environment.
- 8. Please ensure all fans are stored according to the storage temperature limits specified. Do not store fans in a high humidity environment. We highly recommend performance testing is conducted before shipping, if the fans have been stored over 6 months.
- Not all fans are provided with the Lock Rotor Protection feature. If you impair the rotation of the impeller for the fans that do not have this function, the performance of those fans will lead to failure.
- 10. Please be cautious when mounting the fan. Incorrect mounting of fans may cause excess resonance, vibration and subsequent noise.
- 11. It is important to consider safety when testing the fans. A suitable fan guard should be fitted to the fan to guard against any potential for personal injury.
- 12. Except where specifically stated, all tests are carried out at relative (ambient) temperature and humidity conditions of 25°C, 65%. The test value is only for fan performance itself.
- 13. Be certain to connect an "over 4.7μF" capacitor to the fan externally when the application calls for using multiple fans in parallel, to avoid any unstable power.

X-ON Electronics

Largest Supplier of Electrical and Electronic Components

Click to view similar products for Blowers & Centrifugal Fans category:

Click to view products by Delta manufacturer:

Other Similar products are found below:

MKEL-DRB R2D140-AB02-14 R2D160-AC02-13 R4D310-AS18-01 R4D400-AD22-06 R4E180-AS11-09 R4S175-AA16-12 AIF60112

AIF801724 RLF35-812N2P-103 DOP-EXI014RAE KFB1724VHT-AF00 KFC1048DS-S45D AIF641714 CME-COP01 R1G220-AB07-09

R2E180CH0312 R2S150-AD08-09 RD20S-4/210660 RH56M-6/204689 D2E146-CD51-09 TP04G-AS2 TP05G-BT2 TP-PCC BR200W250

D4E133-AA01-51 D4E133-DH61-D1 DFD0612H/SPECTRA DOP-EXI028RAE 55462.19890 K1G200-AA73-02 G2D160-AF02-01

G2E150-BA52-07 G2S150-AB56-42 D4E225-BC01-02 R2D225-AV02-14 D2E146-HT67-63 K1G220-AA67-02 G2E140-AG02-05

R3G190-AB23-02 55410.91750 55462.19891 G3G160-AC70-01 R1G120-AD17-11 R3G250-AM70-01 R2E225-RA02-47 RER225-63/18/2TDMP R4E310-AO12-14 D2E146-HT65-64 RLF100-11/14/19