



Frosted Lens Version

FEATURES / BENEFITS

- ▲ Ultra slim design, less than 1/2" (13mm) high
- ▲ 70% lumen maintenance @ 50,000+ hr life @ 25°C ambient temperature
- ▲ Low energy use, no IR or UV emissions
- ▲ Modular "quick connect" system for easy installation
- Designed for even LED spacing over linear runs, no hotspots or dark spots between fixtures
- ▲ Cool to touch, suitable for direct mounting on flammable surfaces
- ▲ Onboard constant current driver with low voltage input
- ▲ ETL listed to UL standards for dry locations
- ▲ Utilizes the latest high efficiency LED technology

APPLICATIONS

The CL2 Series is designed for use in a wide range of lighting applications, especially areas which benefit from its ultra slim profile, low energy and long operating life. Designed around the latest LED technology, the CL2 series represents true innovation in lighting, delivered in a package which blends seamlessly into it's surroundings. Sample applications include, but not limited to: Cove and cornice lighting, shelf lighting, integrated into furniture, under counters, stair hand rails, display cases, task lighting.

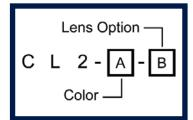
OPERATING CONDITIONS

- ▲ Ambient temperature -20°C to +40°C (-4°F to +104°F)
- ▲ Input voltage 24VDC. Use only class 2 power supplies
- ▲ Power consumption 5.3W per module Does not include power supply losses
- Max # of modules connected per run = 20. Up to 16 modules can be operated on a 100W power supply

MATERIALS/FINISH

- ▲ Anodized aluminum module base with polycarbonate lens
- ▲ Plug & play connector system
- ▲ Onboard constant current driver
- ▲ 4 high output 1W LEDs per module
- ▲ 20AWG, PTFE cable UL rated E213967, 300V, 80°C

ORDERING INFORMATION



LED Color	Catalog Number (A)	Typical CCT	Min Luminous Flux per Module (lumens)	Typical Luminous Flux per Module (lumens)	CRI	Lens (B)
Cool White	С	5000K	288	342	75	C = Clear
Neutral White	N	4100K	242	288	75	
Warm White	W	3000K	204	242	75	F = Frosted
High CRI Warm White	Z	3000K	171	204	92	1 - 110steu

Note: Special colors available, consult factory.

LED data is LED manufacturers test data at 25°C Tj. Light output at max acceptable ambient temp will be approximately 15-20% lower depending on the thermal conductivity of the mounting surface. Clear lens will reduce fixture light output by additional 8-10%, and frosted lens by additional 30%.

Connectors (sold separately)

CL2-E2E = End to end module connector

York House • Weatherby Road • Long Marston, York, YO26 7NH

CL2-START = 3m / 9' 10" start cable (supplies power to first module) **CL2-END** = End plug

CL2-FLEX = 63mm / 2.5" flexible end to end connector CL2-EXTEND = 952mm / 37.5" flexible end to end connector

Dialight Lumidrives

PRIVATE LABEL OEM PROGRAM

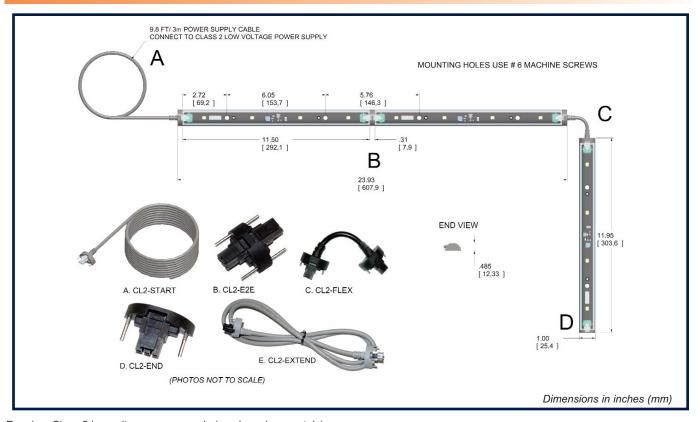


1501 Route 34 South • Farmingdale, NJ 07727 USA

Tel: (1) 732-919-3119 • Fax: (1) 732-751-5778 • www.dialight.com

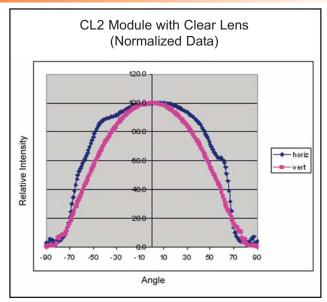


MECHANICAL DIMENSIONS




Requires Class 2 low voltage power supply (purchased separately) Total power consumption of modules should not exceed rating of power supply Observe minimum rating of power supply used

PHOTOMETRIC DATA



IES 32 files available - consult factory





Dialight reserves the right to make changes at any time in order to supply the best product possible.

Dialight Lumidrives

York House • Weatherby Road • Long Marston, York, YO26 7NH Tel: 0845 6346161 • Fax: 0845 6346160 • www.dialight.com

PRIVATE LABEL **OEM PROGRAM** Tel: (1) 732-919-3119 • Fax: (1) 732-751-5778 • www.dialight.com

Dialight Corporation

1501 Route 34 South • Farmingdale, NJ 07727 USA



X-ON Electronics

Largest Supplier of Electrical and Electronic Components

Click to view similar products for Lighting Cables category:

Click to view products by Dialight manufacturer:

Other Similar products are found below:

CL2-EXTEND 96CB-E0605HAA1 ZWF-915-J 68801-4899 68801-2112 68801-2123 68801-4124 68801-4752 68801-4850 ZFS-CH14412I 96CB-E0405PCA3 96CB-E0405PIC3 96CB-E0605HAB1 SSL11-J2LJ0-022A04 CNXBE4218 1-2058943-7 1-2058943-8 1-2083075-2
1-2083080-1 CNX310-120-X4124 CNX_C_E_4_2_08 CNXBE4118 CNX_310_012_E_4_1_12 2702306 2702307 SSL12-J4FJ0-000001
180888-0405 SSL12-J2LJ0-020F01 180887-0430 1705131 180887-0410 180778-0405 1-2083029-8 SSL12-J4LJ0-020H01 180778-0430
SSL12-P4LP0-M20H01 SSL12-P4LP0-M20F01 SSL12-P2LP0-M20F01 SSL12-J4LJ0-020F01 SSL11-J2LJ0-B22A04 4804 68801-4037
68801-4039 68801-4053 68801-4055 68801-4057 68801-4059 68801-4061 960026 2-2083030-2