DIGI

HIGH-END CORE MODULES WITH WIRED AND WIRELESS NETWORK CONNECTIVITY



# DIGI CONNECTCORE i.MX51 / Wi-i.MX51

High-end Cortex-A8 System-on-Module solution delivers industry-leading performance, low-power operation, and fully integrated 802.11a/b/g/n + Ethernet networking

The network-enabled ConnectCore for i.MX51 family offers a highly integrated and future-proof System-on-Module (SOM) solution based on the new Freescale® i.MX515 application processor, which offers a high-performance ARM® Cortex<sup>™</sup>-A8 core, powerful multimedia options, and on-chip peripherals.

The modules combine the fast integration, reliability and design flexibility of an off-the-shelf SOM with complete out-ofthe-box software development support for platforms such as Microsoft<sup>®</sup> Windows<sup>®</sup> Embedded CE 6.0, Windows Compact 7 and Digi<sup>®</sup> Embedded Linux.

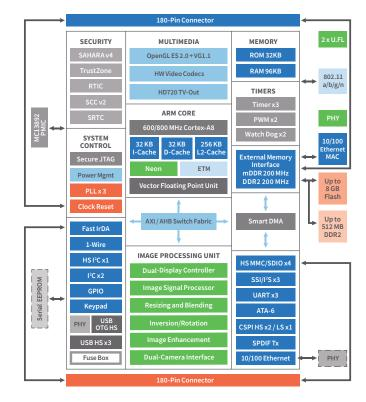
With industry-leading performance and key features such as a dual-display interface and a hardware encryption engine, the module is the ideal choice for a broad range of target markets including medical, digital signage, security/access control, retail, industrial/building automation, transportation and more.

Complete and cost-efficient Digi JumpStart Kits® allow immediate and professional embedded product development with dramatically reduced design risk and time-to-market.

## BENEFITS

- High-end, low-power 32-bit System-on-Modules
- Integrated 10/100 Mbit Ethernet networking
- Pre-certified 802.11a/b/g/n wireless LAN interface
- On-chip hardware encryption engine
- Hardware accelerated high-definition multimedia
- Power Management IC
- Industrial operating temperature available
- Low-emission design with FCC Class B compliance
- ZigBee<sup>®</sup>, cellular and satellite connectivity options
- Windows Embedded and Linux support

## **BLOCK DIAGRAM**



## RELATED PRODUCTS









ConnectCore<sup>®</sup> Co Wi-i.MX53 f

ConnectCard<sup>®</sup> ConnectCore

Digi Remote Manager<sup>®</sup> Development Kits

## **DIGI JUMPSTART KITS OVERVIEW**

## DIGI JUMPSTART KIT FOR EMBEDDED LINUX

Built around a standard Linux 2.6 kernel distribution, the Digi JumpStart Kit for Embedded Linux is tailored to the specific needs of embedded Linux development and provides an easy-to-use, complete off-the-shelf embedded development platform. It includes all components that are required to build secure network-enabled products based on the ConnectCore for i.MX51.

The kit includes Digi ESP<sup>™</sup> for Embedded Linux, a powerful and fully Linux-hosted Integrated Development Environment based on the open Eclipse<sup>™</sup> framework. Ideal for new and experienced Linux developers, Digi ESP improves software design productivity by accelerating and greatly simplifying driver and application development through a user-friendly graphical interface.

- Complete Linux development platform for embedded systems
- Royalty-free and with optimized 2.6 kernel and services support
- Linux-based Digi ESP IDE for rapid product development
- Full Linux and Digi Board Support Package (BSP) source code included

### DIGI JUMPSTART KIT FOR MICROSOFT WINDOWS EMBEDDED

Microsoft Windows Embedded Compact 7 is a highly componentized operating system, offering pre-tested technology components designed to create sophisticated embedded applications with minimized design effort and risk. It includes a wide range of ready-to-use components such as a graphical user interface, networking, web browser and multimedia. The professional Microsoft Visual Studio 2008 development tools also support native and managed code applications using various programming languages.

The Digi JumpStart Kit for Microsoft Windows Embedded provides out-of-box support for Microsoft Windows Compact 7 and its predecessor Microsoft Windows Embedded CE 6.0 R3. It is a complete development kit with the hardware and software components needed for immediate product development. This includes support for all module platform features such as power management, multimedia interfaces and other peripherals.

- Complete kits for immediate Microsoft Windows Embedded development
- Out-of-box support for Microsoft Windows Embedded CE 6.0 R3 and Microsoft Windows Embedded Compact 7
- Full Digi Board Support Packages (BSPs) with source code
- Includes free 180-day Microsoft evaluation kit for CE 6.0 R3,
- Windows Compact 7 and Visual Studio 2005/2008





SOFTWARE PLATFORM	DIGI EMBEDDED LINUX	MICROSOFT WINDOWS EMBEDDED
MODULE	800 MHz ConnectCore Wi-i.MX51 with 512 MB NAND flash, 512 MB	BDDR2, dual Ethernet
DEVELOPMENT BOARD	3 serial ports (1 x RS-232/422/485, 1 x RS-232 Tx/Rx, 1 x TTL), VGA connector, HDMI 1.3 connector, external LCD/Touchscreen connectors, external camera connectors, user/application connectors, Ethernet RJ-45 connector (primary), Ethernet header (secondary), WLAN antenna connectors (RP-SMA), SD/MMC slot, MicroSD slot, USB OTG, 4 x USB Host, 12C/SPI headers, 1-Wire connector, audio: line in/out and microphone in (3.5 mm), Digi XBee® module socket (module sold separately), GPIO screw terminal, user push-buttons, user LEDs, battery, 802.3af (PoE) module socket (module sold separately), JTAG connector, 9-30VDC power supply, power switch	
CD/DVD	Digi Embedded Linux with Live DVD support, Eclipse-based Digi ESP IDE, Linux and platform specific source code, Universal boot loader source code (U-Boot), sample code, documentation	Microsoft Windows Embedded Compact 7 and Windows Embedded CE 6.0 R3 BSPs w/source code, Boot Loader (U-Boot) source code, sample code, documentation 180-day Microsoft Embedded Compact 7, Windows Embedded CE 6.0 R3 and Visual Studio 2005/2008 evaluation kits
DOCUMENTATION	Quick start guide, Digi Embedded Linux user's guide, hardware reference manual, development board schematics	Quick start guide, Digi Windows BSP user guides, hardware reference manual, development board schematics
ACCESSORIES	7" WVGA Sharp LCD (LQ070Y3DG3B) with touch screen, External wall power supply with interchangeable outlet adapters (North America, EU, UK, and Australia), Ethernet cable, antennas and serial cable	

Please refer to the feature specs on the Digi website for detailed information about the specific software platform capabilities. Additional platform support for Timesys LinuxLink available. Please contact Digi or Timesys directly.



SPECIFICATIONS	ConnectCore <sup>®</sup> i.MX51   ConnectCore <sup>®</sup> Wi-i.MX51	
PROCESSOR		
PROCESSOR MODEL	Freescale i.MX515/i.MX512	
SPEED GRADES	600/800 MHz	
CORE TYPE	ARM® Cortex™-A8	
CACHE MEMORY	32k L1 l-Cache, 32k L1 D-Cache, 256k L2-Cache (unified)	
INTERNAL RAM	128 KB (secure/non-secure)	
VECTOR FLOATING POINT	Yes	
NEON MEDIA ACCELERATION	Yes	
MEMORY		
FLASH	Up to 8 GB NAND flash	
RAM	Up to 512 MB DDR2	
DEBUG		
SECURE JTAG	Yes	
	Yes	
	165	
POWER MANAGEMENT		
POWER MODES	Run, Wait, Stop, Low-power screen refresh	
WAKE-UP EVENTS	GPIO, keypad, RTC (day/time of day), SD card/USB cable insertion, battery/charger attach	
DYNAMIC VOLTAGE AND FREQUENCY SCALING	Yes	
BACKLIGHT DRIVERS	3	
BATTERY MANAGEMENT	Yes	
REAL-TIME CLOCK		
BATTERY BACKUP	Yes	
SECURITY		
HARDWARE ENCRYPTION/DECRYPTION	AES, DES/3DES, RC4, C2; RSA, ECC; MD5, SHA-1/224/256	
RANDOM NUMBER GENERATOR	Yes	
RUN TIME INTEGRITY CHECKER	Yes	
SECURE RAM (INTERNAL)	Yes	
FUSE BOX (E-FUSES)	64 Bits (application-specific use)	
PHYSICAL TAMPER DETECTORS	Yes	
TIMERS		
GENERAL PURPOSE TIMER	32-bit up-counter with clock source selection; 2 input capture channels; 3 output compare channels, forced compare	
ENHANCED PERIODIC INTERRUPT TIMER	32-bit down-counter with clock source selection; Set-and-forget/free-running modes; Precision interrupt generation	
WATCHDOG	Yes	
CONNECTIVITY		
UART	Up to 3 channels with bit rates up to 4 MHz, IrDA 1.0 support	
IRDA INFRARED	Medium InfraRed (0.576/1.152 Mbps), Fast InfraRed (4 Mbps)	
CSPI	Master and slave mode; Bit rate up to 25 Mbps (master)	
ECSPI	Up to 2 eCSPI channels, master and slave mode; Bit rates up to 66.5 Mbps (master)	
12C	Up to 3 channels, master/slave (7-/10-bit addressing); All: Standard (100 kbps) and fast (400 kbps) mode	
SD/SDIO/MMC	Up to 4 ports, 1-/4-/8-bit modes; MMC: Up to 416 Mbps (8-bit mode), SD/SDIO: Up to 200 Mbps (4-bit mode)	
P-ATA	Up to 66 MB/s data rate ; PIO mode (0,1,2,3,4), multi-word DMA mode (0,1,2), Ultra DMA mode (0,1,2,3,4,5)	
USB 2.0 HIGH-SPEED	Up to 3 USB 2.0 High-Speed Host ports (transceiver-less); Up to 1 USB 2.0 OTG port with PHY	
	Ves	
1-WIRE		
ISO 7816 (SIM/SMART CARD)	Yes	
KEYPAD	8x8 keypad matrix	
PWM	2	
ADC (10-BIT)	Up to 4 channels	
GPIO	Up to 128 GPIOs	
EXTERNAL MEMORY BUS	16-bit data/28-bit address in non-multiplexed address/data mode 16-bit or 32-bit data/28-bit address in multiplexed address/data mode	

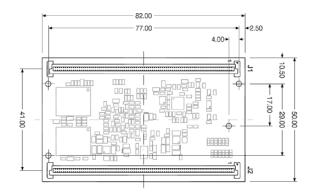
SPECIFICATIONS	ConnectCore <sup>®</sup> i.MX51	ConnectCore <sup>®</sup> Wi-i.MX51	
MULTIMEDIA			
CAMERA	2 camera ports Bayer RGB, Full RGB, YUV 4:4:4, YUV 4:2:2, Gray scale, Generic data Parallel interface (up to 522 Mbps) or fast serial interface (up to 1.44 Gbps) Fast serial: Up to 6M pixels @ 15 fps (Bayer), Parallel: Up to 8M pixels @ 15 fps (Bayer) Window-of-interest selection, frame rate reduction, color depth reduction		
DISPLAY	Primary and secondary display support / TV out (SD/HD) Up to 24 bit color depth, software contrast control Up to XGA (1024x768) @ 100 fps/720p (1280x720) @ 60 fps/1080i (1920x1080) @ 30 fps 3-/4-/5-wire serial interface, parallel, parallel bidirectional, DSI (4 lanes/4 channels)		
IMAGE PROCESSING UNIT	Image enhancements, video/graphics combining, resizing, ; rotation/inversion, color conversion/correction		
VIDEO PROCESSING UNIT	MPEG-4, H.263, H.264, MPEG-2, VC-1, DivX, RV	MPEG-4, H.263, H.264, MPEG-2, VC-1, DivX, RV10, MJPEG	
GPU (2D/3D)		27 million triangles/sec, 166 million pixels/sec raw OpenVG 1.0, OpenGL ES Common Profile v1.0/v1.1/Direct3D Mobile, OpenGL ES Profile v2.0	
TOUCHSCREEN INTERFACE (4-WIRE)	Yes	Yes	
SPDIF (TX)	Yes	Yes	
12S/AC97/SSI	Up to 3 channels		
ETHERNET			
PHYSICAL LAYER	10/100Base-T		
DATA RATES	10/100 Mbps, auto-sensing		
DUPLEX MODE	Full or half duplex, auto-sensing		
POWER OVER ETHERNET (802.3AF)			
POWER OVER ETHERNET	Development board ready for 802.3af PoE app	plication kit (sold separately)	
WIRELESS LAN			
STANDARD	N/A	802.11a/b/g/n	
ANTENNA CONNECTORS	N/A	2 x U.FL	
DUAL DIVERSITY	N/A	Yes	
	N/A	2.412 - 2.484 GHz	
FREQUENCY BANDS	N/A	4.900 - 5.850 GHz	
	N/A	802.11b: 1, 2, 5.5, 11 Mbps	
DATA RATES	N/A	802.11a/g: 6, 9, 12, 18, 24, 36, 48, 54 Mbps	
	N/A	802.11n: 6.5, 13, 19.5, 26, 39, 52, 58.5, 65 Mbps (MCS 0-7)	
MODULATION	N/A	DBPSK, DQPSK, CCK, BPSK, QPSK, 16-QAM, 64-QAM	
802.11N FEATURES	N/A	A-MPDU / A-MSDU, PSMP, MTBA, STBC, Greenfield Preamble, RIFS	
	N/A	802.11b: 17 dBm typical	
TRANSMIT POWER (±2 DBM)	N/A	802.11g/n: 15 dBm typical	
	N/A	802.11a: 12 dBm typical	
SECURITY	N/A	WEP, WPA-PSK/WPA2-Personal, WPA/WPA2 Enterprise, 802.11i	
QOS	N/A	WMM, WMM-PS, 802.11e	
ROAMING ENHANCEMENTS	N/A	802.11k/r	
EXTENDED RANGE (802.11N)	N/A	Yes	
RADIO CERTIFCATIONS (PENDING)	N/A	USA, Canada, EU, Japan	
		55%, candid, 25, 54ptn	
POWER REQUIREMENTS	700 mA @ 3 75V		
		700 mA @ 3.75V	
IDLE <sup>1</sup>	200 mA @ 3.75V		
MODULE POPULATION OPTIONS <sup>2</sup>			
PROCESSOR SPEED GRADE	Yes	Yes	
MEMORY (FLASH/RAM)	Yes	Yes	
NETWORK INTERFACES	Single 10/100 Ethernet, dual 10/100 Ethernet, 802.11a/b/g/n WLAN		

1 Baseline power consumption based on standard use case without WLAN and Ethernet. See Hardware Reference Manual for more detailed information.

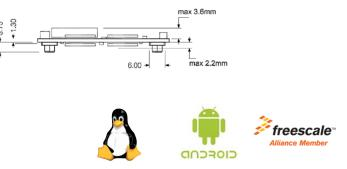
2 Contact your local distributor or Digi sales office for details.

SPECIFICATIONS	ConnectCore <sup>®</sup> i.MX51	ConnectCore <sup>®</sup> Wi-i.MX51	
MECHANICAL			
DIMENSIONS (L X W X H)	82 mm x 50 mm x 6.5 mm	82 mm x 50 mm x 8 mm	
MODULE CONNECTORS	2 x 180-pin board-to-board connectors, 0.8 mm pitch (Mating connector FCI P/N 61083-184409LF or similar)		
ENVIRONMENTAL			
OPERATING TEMPERATURE	-40° C to +85° C (600 MHz); -20° C to +85° C (800 MHz)		
STORAGE TEMPERATURE	-40° C up to +85° C (-40° F to +185° F)		
RELATIVE HUMIDITY	5% to 90% (non-condensing)		
TEMPERATURE/CLIMATE TESTS	IEC 60068-2-1 (Ab/Ad Cold: 16 h with -40° C), IEC 60068-2-2 (Bb/Bd: Dry heat: 16 h with +85° C), IEC 60068-2-78 (Damp heat steady state: 16h with +40° C and 93% rH)		
SHOCK/VIBRATION TESTS	IEC 60068-2-6 Method Fc, IEC 60068-2-64 Method Fh,	IEC 60068-2-6 Method Fc, IEC 60068-2-64 Method Fh, IEC 60068-2-27 Method Ea	
REGULATORY APPROVALS (PENDING)			
FCC PART 15 CLASS B	Yes	Yes	
FCC PART 15 SUB C SECTION 15.247	Yes		
IC RSS-210 ISSUE 5 SECTION 6.2.2(0)	Yes		
EN55022:2006 CLASS B	Yes		
ICES-003, CLASS B	Yes		
VCCI, CLASS B	Yes		
EN55024:1998 +A1:2001, A2:2003	Yes		
EN61000-3-2:2006	Yes		
EN61000-3-3:1995 +A1:2001, A2:2005	Yes		
EN60950-1:2001 (UL60950-EQUIVALENT)	Yes		
CSA C22.2, NO. 60950	Yes		
WARRANTY			
PRODUCT WARRANTY	3 years		

#### **BOTTOM View**



SIDE View



PART NUMBERS	DESCRIPTION
CC-WMX51-CE	ConnectCore for i.MX51 JumpStart Kit for Windows Embedded CE 6.0R3 and Windows Embedded Compact 7, Download of 180-day evaluation version of Microsoft Visual Studio/Platform Builder, 7" WVGA LCD panel w/touchscreen
CC-WMX51-LL	ConnectCore for i.MX51 Development Kit for Timesys LinuxLink, 7" WVGA LCD panel with touchscreen

**DIGI SERVICE AND SUPPORT** / You can purchase with confidence knowing that Digi is always available to serve you with expert technical support and our industry leading warranty. For detailed information visit www.digi.com/support.

 $\circledast$  1996-2020 Digi International Inc. All rights reserved. All trademarks are the property of their respective owners.

DIGI INTERNATIONAL WORLDWIDE HQ 877-912-3444 / 952-912-3444 / www.digi.com

DIGI INTERNATIONAL GERMANY +49-89-540-428-0

DIGI INTERNATIONAL JAPAN +81-3-5428-0261 / www.digi-intl.co.jp DIGI INTERNATIONAL SINGAPORE +65-6213-5380

DIGI INTERNATIONAL CHINA +86-21-50492199 / www.digi.com.cn



91001582 D6/120

## **X-ON Electronics**

Largest Supplier of Electrical and Electronic Components

Click to view similar products for System-On-Modules - SOM category:

Click to view products by Digi International manufacturer:

Other Similar products are found below :

PICOIMX6S10R512NI4GBW 20-101-1067 20-101-1068 PICOIMX6S10R512SD COMX-CORE-310 CC-9P-V513-C Nit6Q\_2GB COMX-P4040-4G-ENP2 PICOIMX6U10R1GBNI4G PICOIMX6U10R1GBNI4GBW SOM-5897C7-U8A1E SOM-5897C7-U0A1E NIt6D\_SOM\_v2 20-101-0079 RM-F6SO1-SMC SOM-RK3399-Q7-2.1-I-4096M-32G-CAN MC27561-TIGER MC27561-LION AM335XBBLK-SYSTEM BD63715AEFV-EVK-001 MC27561-FOX CC-WMX6UL-SMPL CB-52-PUS-110-SX BD63725BEFV-EVK-002 BD63521EFV-EVK-001 BD63525AEFV-EVK-001 BD63511EFV-EVK-001 BD63725BEFV-EVK-001 ED11.SPON.AL.S 937637 SOM-6898C3Z2-U4A1E MYD-C4378-4E512D-100-I Q7M311-N4200-4GB PICOIMX8MMQ18R40E16 A00150 TE0745-02-81C11-A TE0714-03-35-2I TE0791-01 00151100 100-1215-1 EIC-Q410-200 COMX\_P4080 CC-ACC-LCDW-10 20-101-0081 151-0096 SIP-005AYS001 BS2P24 BS2P40 BS2PE RK3188-SOM RK3188-SOM-4GB