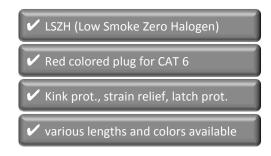


#### Twisted Pair Patch Cable - Category 6 Class E - S/FTP





### **Abstract**

CAT 6 Class E, S/FTP, Twisted Pair Patch Cable, Cu, LSZH, AWG 27/7, various lengths and colors available

#### **Features**

- 2x RJ45 (8P8C) connectors
- Boots with kink protection, strain relief and latch protection
- Length marking on boot
- Conductor: Cu (Copper)
- Shielding: S/FTP (complete braid shielding, pairs foil shielded)
- Structure: 4x 2 AWG 27/7, twisted pairSheath: LSZH (Low Smoke Zero Halogen)
- PoE+ ready

#### **Product Overview**

The DIGITUS® Category 6 Class E patch cables are manufactured and tested to the ISO/IEC 11801 and DIN EN 50173 Category 6 specifications. They will guarantee the installed cabling system is compliant with the ISO & EN channel specification requirements and will provide optimum performance levels of DIGITUS® Category 6 cabling. The performance is tested up to 250 MHz inclusive performance characteristics such as near end cross talk ("NEXT").

DIGITUS® patch cables are designed and produced to fulfill the highest requirements of various application areas in full volume.

Each cable is fitted with a molded boot which comes with kink protection and strain relief.


Furthermore the boot is equipped with a latch protection that prevents the latching lever against breaking. You can easily identify the Category 6, because of the transparent red colored connector.

#### **Patch Cable Matrix and Configuration**

Patch cables can be wide-ranging. Therefore we prepared a complete overview of our range, which guides you to the cable you require.

One E-Mail or one call will be enough and we will send you the latest version as a PDF file.

You can also check our Patch Cable Configuration tool on our website <u>www.digitus-professional.com</u>





## **Performance- and Specification Overview**

Conductor Stranded AWG 27/7 bare copper,  $0.127 \pm 0.005$  mm

Insulations FO-PE (Foamed Polyethylene)
Outer sheath LSZH (Low Smoke Zero Halogen)

Overall diameter 5.7 mm ± 0.30 mm

Bending radius 15x OD

RJ45 connector  $3 \mu$  nominal gold flash over 60  $\mu$  nickel undercoat contact pins Color code Orange x White, Green x White, Blue x White, Brown x White

Wiring standard EIA/TIA 586B

Pin assignment 1:1

 Durability
 750 insertion cycles

 Contact resistance
  $30 \text{ m}\Omega$  maximum

 Resistance unbalance
 3% maximum

Dielectric strength 2500 VDC for 3 seconds Uninsulated resistance 150 M $\Omega$ /km minimum Operating temperature -20 °C up to +60 °

NVP 76%

Flame retardancy IEC 60332-1 Smoke emission IEC 61034

Typical applications IEEE 802.3: 10BASE-T; 100BASE-T; 1000BASE-T

Norms ISO/IEC 11801-1; EN-50173; ANSI/TIA 568-C; EN 60603-7-5

Colors Various colors available on request

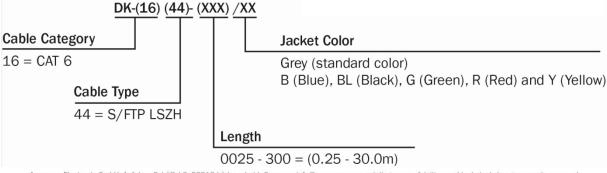
Marking Brand name, cable length and cable information

## **Transmission Properties**

Freq.	Insertion Loss	NEXT	RL	ACR-N	ACR-F	PS NEXT	PS ACR-N	PS ACRF
MHz	dB	dB	dB	dB	dB	dB	dB	dB
1.00	4.00	65.00	19.00	61.00	63.30	62.00	58.00	60.30
10.00	6.60	56.60	19.00	50.00	43.30	54.00	47.40	40.30
20.00	9.30	51.60	17.50	42.30	37.20	49.00	39.70	34.20
25.00	10.50	50.00	17.00	39.60	35.30	47.30	36.90	32.30
62.50	16.90	43.40	14.00	26.50	27.30	40.60	23.70	24.30
100.00	21.70	39.90	12.00	18.20	23.30	37.10	15.40	20.30
200.00	31.70	34.80	9.00	3.10	17.20	31.90	0.10	14.20
250.00	35.90	33.10	8.00	-2.80	15.30	30.20	-5.80	12.30

The results of the chart above are typical for Category 6, Class E patch cables 2 m, 5 m up to 10 m length

#### **Product Number Information**



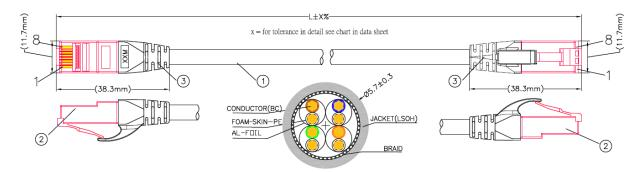
Assmann Electronic GmbH, Auf dem Schüffel 3, 58513 Lüdenscheid, Germany, info@assmann.com, printing errors, falsities and technical changes remain reserved



# **Length Tolerances**

Length (m)	Tolerance (mm)	Length (m)	Tolerance (mm)
0.15	+20/-6	8	+/-155
0.25	+20/-6	10	+/-200
0.5	+20/-10	12	+/-250
0.75	+20/-13	13	+/-270
1	+/-20	15	+/-310
1.5	+/-30	20	+/-400
2	+/-40	25	+/-500
2.5	+/-50	30	+/-630
3	+/-60	40	+/-840
4	+/-90	50	+/-1000
5	+/-110	70	+/-1300
6	+/-120	75	+/-1500
7	+/-140	100	+/-1800
7.5	+/-150	*The cable length i	s measured from plug A to plug B

# **Technical Drawing**



MATERIAL LIST:

NO.	PARTS NAME	SPECIFICATION DESCRIPTION
1	CABLE	S/FTP [27AWG(BC 7/0.127±0.005)*1PR+A]*4+B(AL-MG)+LSOH OD:5.7±0.3mm COLOR:Assorted upon request
2	RJ45 CONNECTOR	RJ45,8P8C,TWO FORK GOLD PLATED CONTACTS RED TRANSPARENT WITH METAL HOUSING (IRON SHELL)
3	MOLDING PVC	MOLDING PVC 45P COLOR:Assorted upon request



# **X-ON Electronics**

Largest Supplier of Electrical and Electronic Components

Click to view similar products for Ethernet Cables / Networking Cables category:

Click to view products by Digitus manufacturer:

Other Similar products are found below:

73-7797-25 MCJB2-10P6Q7-120 84909-0204 1200700174 1200860368 1410147 E16A06002M030 E200102-009-S1 AX105346-EW
MT14-187L 17-103530 190-038045-01 NK5EPC18RDY NK5EPC18VLY NK5EPC18YLY NK5EPC1GRY NK5EPC4Y NK5EPC6YLY
NK5EPC8BLY NK5EPC9YLY 1969343-6 C501100010 C501106002 C501106007 C501106015 C501106025 C601102010 C601104010
C601106007 C601106015 2142758-2 2168427-2 CAT1106007 21949-1 2J1866A RJF SFTP 5E 0500 AX100351 MN14CEC/ST
C501100015 C501106004 C501106010 C5F1108007 C601104004 C601106004 CA21106004 CA21106010 CA21109007 CA21109010
UTPCH14GYY 45-5684