

# **ABS2U THRU ABS10U**

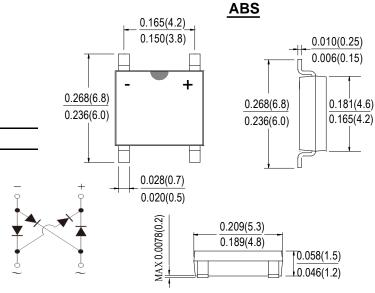
### SINGLE PHASE 1.0AMP SURFACE MOUNT GLASS PASSIVATED BRIDGE RECTIFIER

### **Features**

- · Glass passivated die construction
- · Low forward voltage drop
- · High current capability
- · High surge current capability
- · Designed for surface mount application
- Plastic material-UL flammability 94V-0

#### **Mechanical Data**

- Case: SOPA-4, molded plastic ABS
- Terminals: plated leads solderable per MIL-STD-202, Method 208
- · Polarity: as marked on case
- Mounting position: Any
- Marking: type number



Dimensions in inches and (millimeters)

### **Maximum Ratings and Electrical Characteristics**

Rating at 25°C ambient temperature unless otherwise specified.

Single Phase, half wave, 60Hz, resistive or inductive load.

For capacitive load, derate current by 20%.

TYPE NUMBER	SYMBOL	ABS2U	ABS4U	ABS6U	ABS8U	ABS10U	UNITS
Peak Repetitive Reverse Voltage Working Peak Reverse Voltage DC Blocking Voltage	Vrrm	200	400	600	800	1000	V
	VRWM						
	VDC						
RMS Reverse Voltage	VRMS	140	280	420	560	700	V
Average Rectified Output Current (Note:1)@Tc =100 ℃	IF(AV)	1.0					Α
Non-Repetitive Peak Forward Surge Current 8.3ms Single half sine-wave superimposed on rated load (JEDEC Method)	Іғѕм	35					Α
I <sup>2</sup> t Rating for Fusing (t < 8.3ms)	l <sup>2</sup> t	5.08					A <sup>2</sup> s
Forward Voltage per element @IF=0.5A @IF=1.0A	VFM	0.95 1.0					٧
Peak Reverse Current @TJ =25℃ At Rated DC Blocking Voltage @TJ =125℃	lr	5.0 100					uA
Typical Junction Capacitance (Note2)	CJ	15					pF
Typical Thermal Resistance	RөJA	62.5					°C/W
	Røjl	25					
Operating and Storage Temperature Range	Т <sub>J</sub> ,Тsтс	-55to+150					$^{\circ}\!\mathbb{C}$

Note:1. Mounted on glass epoxy PC board with 1.3mm<sup>2</sup> solder pad.

2. Measured at 1.0 MHz and applied reverse voltage of 4.0V D.C.

version:04 1 of 3 www.dyelec.com



# **ABS2U THRU ABS10U**

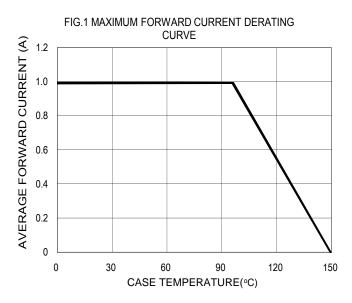


Fig. 3 Maximum Peak Forward Surge Current

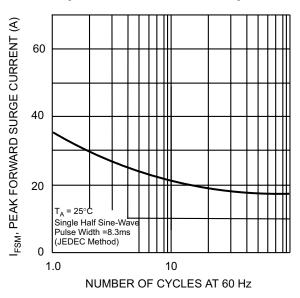


Fig. 5 Typical Junction Capacitance

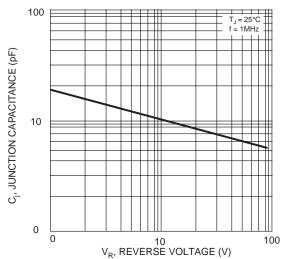


FIG. 2 TYPICAL FORWARD CHARACTERISTIC

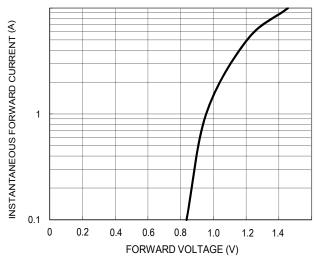
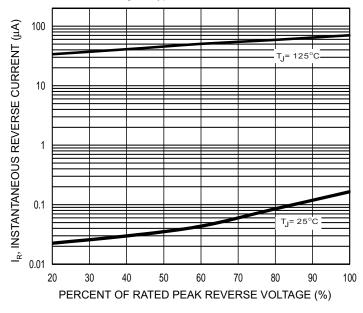
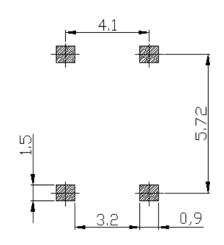


Fig. 4 Typical Reverse Characteristics



PAD LAYOUT





# **ABS2U THRU ABS10U**

## **Important Notice and Disclaimer**

- Reproducing and modifying information of the document is prohibited without permission from XINNUO
- •XINNUOreserves the right to make changes to this document and its products and specifications at any time without notice. Customers should obtain and confirm the latest product information and specifications before final design, purchase or use.
- XINNUOdisclaims any and all liability arising out of the application or use of any product including damages incidentally and consequentially occurred.
- XINNUO does not assume any and all implied warranties, including warranties of fitness for particular purpose, non-infringement and merchantability.
- Applications shown on the here in document are examples of standard use and operation. Customers are responsible in comprehending the suitable use in particular applications.
  - XINNUO makes no representation or warranty that such applications will be suitable for the specified use without further testing or modification.
- The products shown here in are not designed and authorized for equipments requiring high level of reliability or relating to human life and for any applications concerning life-saving or life-sustaining, such as medical instruments, transportation equipment, aerospace machinery et cetera. Customers using or selling these products for use in such applications do so at their own ris k andagree to fully indemnifyXINNUOfor any damages resulting from such improper use or sale.
- Since XINNUO uses lot number as the tracking base, please provide the lot number for tracking when complaining.

version:04 3 of 3 www.dyelec.com

## **X-ON Electronics**

Largest Supplier of Electrical and Electronic Components

Click to view similar products for Bridge Rectifiers category:

Click to view products by DIYI manufacturer:

Other Similar products are found below:

MB2510 MB252 MB356G MB358G MP358-BP 90MT160KPBF GBJ1504-BP GBU10B-BP GBU15J-BP GBU15K-BP GBU4A-BP GBU4D-BP GBU6B-E3/45 GSIB680-E3/45 DB101-BP DF01 DF10SA-E345 BU1508-E3/45 BU1510-E3/45 KBPC50-10S RS405GL-BP G5SBA60-E3/51 GBJ1502-BP GBU10J-BP GBU6M GBU8D-BP GBU8J-BP GSIB1520-E3/45 TB102M MB1510 MB6M-G MB86 TL401G MDA920A2 TU602 TU810 MP501W-BP MP502-BP BR1005-BP BR101-BP BR84DTP204 BU1010A-E3/51 BU1508-E3/51 BU2008-E3/51 US15KB80R-7000 KBPC25-02 VS-2KBB60 VS-60MT120KPBF DB105-BP DF1510S