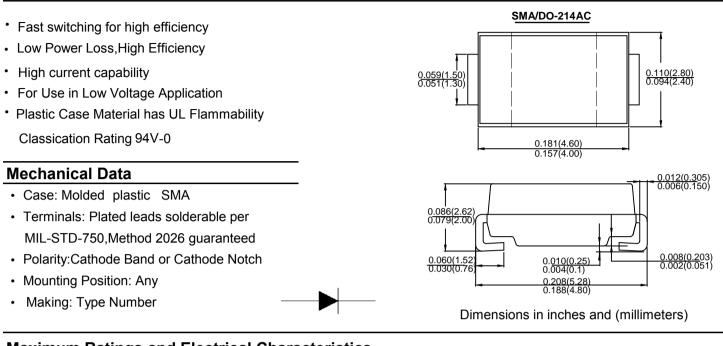


RS1A THRU RS1M

1.0AMP SURFACE MOUNT GLASS FAST RECOVERY RECTIFIER

Features



Maximum Ratings and Electrical Characteristics

Rating at 25°C ambient temperature unless otherwise specified

Single phase, half wave, 60Hz, resistive or inductive load

For capacitive load derate current by 20%

Type Number	SYMBOL	RS1A	RS1B	RS1D	RS1G	RS1J	RS1K	RS1M	Unit
Maximum Recurrent Peak Reverse Voltage	VRRM	50	100	200	400	600	800	1000	V
Maximum RMS Voltage	VRMS	35	70	140	280	420	560	700	V
Maximum DC Blocking Voltage	VDC	50	100	200	400	600	800	1000	V
Average Rectified Output Current @T∟ =100°C	IF(AV)	1.0							A
Peak Forward Surge Current 8.3ms Single half sine-wave superimposed on rated load (JEDEC Method)	Ifsm	30							A
Rating for fusing (t<8.3ms)	l ² t	3.74							A²s
Forward Voltage @IF=1.0A	V_{FM}	1.3							V
Peak Reverse Current @T _A =25 °C	5.0								
At Rated DC Blocking Voltage@T _A =125°C	I _R	200							uA
Maximum Reverse Recovery Time (Note1)	Trr		150			250	50	00	ns
Typical Junction Capacitance (Note 2)	CJ	12							pF
Typical Thermal Resistance Junction to Ambient(Note 3)	R⊎a R⊎∟		100 32						°C/W
Operating Temperature Range	TJ	-55 to+150							°C
Storage Temperature Range	Tstg	-55 to +150							°C

Note: 1.Reverse Recovery Test Conditions:IF=0.5A,IR=1.0A,IRR=0.25A.

2. Measured at 1.0 MHz and Applied reverse Voltage of 4.0V D.C

3. 8.0mm² (.013mm thick) land areas.



AVERGE FORWARD RECTIFIED CURRENT, (A)

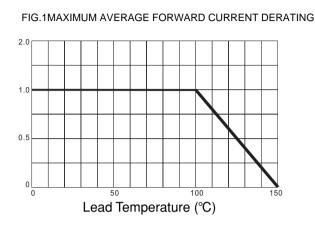
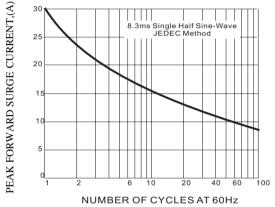
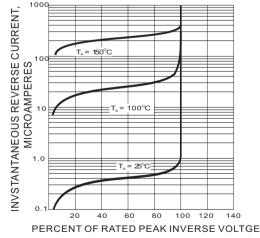


FIG.3MAXIMUM NON-REPEITIVE SURGE CURRENT







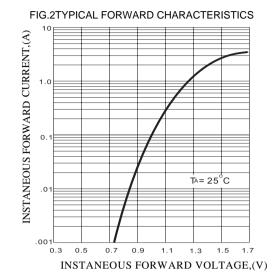
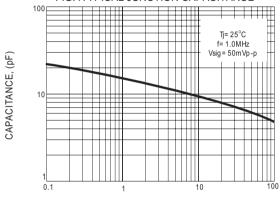
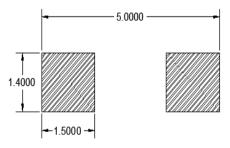


FIG.4TYPICAL JUNCTION CAPACITANCE



REVERSE VOLTAGE, (V)

SMA PAD LAYOUT





Important Notice and Disclaimer

- Reproducing and modifying information of the document is prohibited without permission from DIYI.
- DIYI reserves the right to make changes to this document and its products and specifications at any time without notice. Customers should obtain and confirm the latest product information and specifications before final design, purchase or use.
- DIYI disclaims any and all liability arising out of the application or use of any product including damages incidentally and consequentially occurred.
- DIYI does not assume any and all implied warranties, including warranties of fitness for particular purpose, non-infringement and merchantability.
- Applications shown on the herein document are examples of standard use and operation. Customers are responsible in comprehending the suitable use in particular applications.

DIYI makes no representation or warranty that such applications will be suitable for the specified use without further testing or modification.

- The products shown herein are not designed and authorized for equipments requiring high level of reliability or relating to human life and for any applications concerning life-saving or life-sustaining, such as medical instruments, transportation equipment, aerospace machinery et cetera. Customers using or selling the seproducts for use in such applications do so at their own risk and agree to fully indemnify DIYI for any damages resulting from such improper use or sale.
- Since DIYI uses lot number as the tracking base, please provide the lot number for tracking when complaining.

X-ON Electronics

Largest Supplier of Electrical and Electronic Components

Click to view similar products for Rectifiers category:

Click to view products by DIYI manufacturer:

Other Similar products are found below :

 70HFR40
 FR105 R0
 RL252-TP
 DLA11C-TR-E
 DSA17G
 150KR30A
 1N5397
 1N4002G
 1N4005-TR
 UFS120Je3/TR13
 JANS1N6640US

 481235F
 RRE02VS6SGTR
 067907F
 MS306
 70HF40
 T110HF60
 T85HFL60S02
 US2JFL-TP
 A1N5404G-G
 CRS04(T5L,TEMQ)

 CRS12(T5L,TEMQ)
 ACGRB207-HF
 CLH07(TE16L,Q)
 CLH03(TE16L,Q)
 ACGRC307-HF
 ACEFC304-HF
 NTE6356
 NTE6359
 85HFR60

 40HFR60
 70HF120
 85HFR80
 D126A45C
 SCF7500
 D251N08B
 SCHJ22.5K
 SM100
 SCPA2
 SDHD5K
 VS-12FL100S10
 ACGRA4001

 HF
 ACURA107-HF
 D1821SH45T
 PR
 D1251S45T
 NTE6358
 NTE5850
 NTE5837
 NTE5892