

SK52 THRU SK525

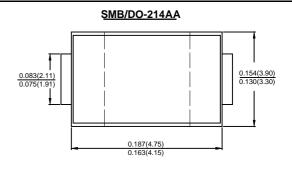
5.0 AMP SURFACE MOUNT SCHOTTKY BARRIER RECTIFIERS

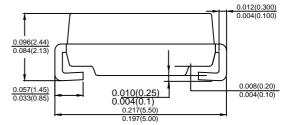
Features

- · Low Power Loss, High Efficiency
- Ideally Suited for Automatic Assembly
- · For Use in Low Voltage Application
- Plastic Case Material has UL Flammability Classification Rating 94V-0

Mechanical Data

- · Case: Molded plastic SMB
- Terminals: Plated leads solderable per MIL-STD-750, Method 2026 guaranteed
- · Polarity: Color band dentes cathode end
- · Mounting Position: Any
- · Making: Type Number





Dimensions in inches and (millimeters)

Maximum Ratings and Electrical Characteristics

Rating at 25°C ambient temperature unless otherwise specified

Single phase, half wave, 60Hz, resistive or inductive load

For capacitive load derate current by 20%

Type Number	SYMBOL	SK 52	SK 53	SK 54	SK 545	SK 55	SK 56	SK 58	SK 510	SK 515	SK 520	SK 525	Unit
Maximum Recurrent Peak Reverse Voltage	V_{RRM}	20	30	40	45	50	60	80	100	150	200	250	٧
Maximum RMS Voltage	V _{RMS}	14	21	28	31	35	42	56	70	105	140	175	٧
Maximum DC Blocking Voltage	V _{DC}	20	30	40	45	50	60	80	100	150	200	250	٧
Average Rectified Output Current @T∟ =100°C	lf(AV)	5.0											А
Peak Forward Surge Current 8.3ms Single half sine-wave superimposed on rated load (JEDEC Method)	İfsm	100											А
Forward Voltage @IF=5.0A (Note 1)	V _{FM}	0.55			0).7	0.8	85	0.92	2	0.95	٧	
Peak Reverse Current @T _A =25°C		0.1 0.05											Л
At Rated DC Blocking Voltage @T _A =100 °C	- IR	10						5					mA
I ² t Rating for fusing (t <8.3ms)	I ² t	41.5											A ² s
Typical Junction Capacitance (Note 2)	Сл	12											pF
Typical Thermal Resistance per leg (Note 3)	Rθ JA	65											°C /W
Operating Temperature Range	TJ	-55 to+150											$^{\circ}$ C
Storage Temperature Range	Тѕтс	-55 to +150											$^{\circ}$

Note: 1.Pulse Test with PW=300usec,1%Duty Cycle.

- 2. Measured at 1.0 MHz and Applied reverse Voltage of 4.0V D.C
- 3. Thermal Resistance from Junction to lead mounted on P.C.B. with 0.3" x 0.3" (8.0 mm x 8.0 mm) copper pad areas.

version:02 1 of 3 www.dyelec.com



SK52 THRU SK525

Fig. 1 Forward Current Derating Curve

5.0

2.5

25

50

75

100

125

150

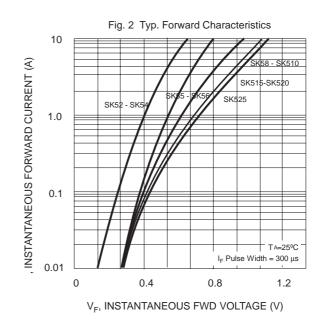


Fig. 3 Max Non-Repetitive Peak Fwd Surge Current

 T_L , LEAD TEMPERATURE (°C)

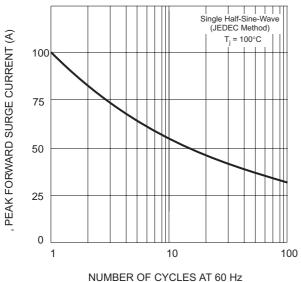


FIG.4TYPICALREVERSE CHRACTERISTIC

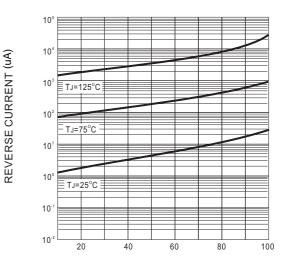
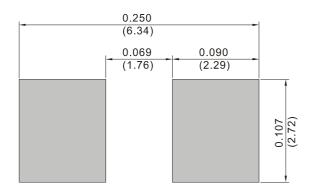


FIG.5 MOUNTING PAD LAYOUT



PERCENT OF RATED PEAK REVERSE VOLTAGE , $\!\%$

version:02 2 of 3 www.dyelec.com



SK52 THRU SK525

Important Notice and Disclaimer

- Reproducing and modifying information of the document is prohibited without permission from DIYI.
- DIYI reserves the right to make changes to this document and its products and specifications at any time without notice. Customers should obtain and confirm the latest product information and specifications before final design, purchase or use.
- DIYI disclaims any and all liability arising out of the application or use of any product including damages incidentally and consequentially occurred.

specified use without further testing or modification.

- DIYI does not assume any and all implied warranties, including warranties of fitness for particular purpose, non-infringement and merchantability.
- Applications shown on the herein document are examples of standard use and operation. Customers are responsible in comprehending the suitable use in particular applications.
 DIYI makes no representation or warranty that such applications will be suitable for the
- The products shown herein are not designed and authorized for equipments requiring high level of reliability or relating to human life and for any applications concerning life-saving or life-sustaining, such as medical instruments, transportation equipment, aerospace machinery et cetera. Customers using or selling these products for use in such applications do so at their own risk and agree to fully indemnify DIYI for any damages resulting from such improper use or sale.
- Since DIYI uses lot number as the tracking base, please provide the lot number for tracking when complaining.

version:02 3 of 3 www.dyelec.com

X-ON Electronics

Largest Supplier of Electrical and Electronic Components

Click to view similar products for Schottky Diodes & Rectifiers category:

Click to view products by DIYI manufacturer:

Other Similar products are found below:

MA4E2039 MA4E2508M-1112 MBR10100CT-BP MBR1545CT MMBD301M3T5G GS1JE-TP RB160M-50TR BAS 3010S-02LRH E6327
BAT 54-02LRH E6327 NSR05F40QNXT5G NSVR05F40NXT5G NTE555 JANS1N6640 SB07-03C-TB-H SB1003M3-TL-W
SBAT54CWT1G SBM30-03-TR-E SK310-T SK33A-TP SK34B-TP SS3003CH-TL-E PDS3100Q-7 GA01SHT18 CRS10I30A(TE85L,QM MA4E2501L-1290 MBRB30H30CT-1G BAS 70-02L E6327 DMJ3940-000 SB007-03C-TB-E SB10015M-TL-E SB1003M3-TL-E SK32A-TP SK33B-TP SK35A-TP SK38B-LTP SK38B-TP NTE505 NTSB30U100CT-1G VS-6CWQ10FNHM3 CRG04(T5L,TEMQ)
ACDBA1100LR-HF ACDBA1200-HF ACDBA140-HF ACDBA2100-HF ACDBA240-HF ACDBA3100-HF CDBQC0530L-HF BAT54-13-F ACDBA340-HF ACDBA260LR-HF