

LL4148/LL4448/LL914B Hermetically Sealed Glass Fast Switching Diodes

General description

Hermetically Sealed Glass Fast Switching Diodes

FEATURES

- Fast Switching Device (TRR <4.0 nS)
- LL-34 (Mini-MELF) Package
- Surface Device Type Mounting
- Hermetically Sealed Glass
- Compression Bonded Construction
- All External Surfaces Are Corrosion Resistant And Terminals Are Readily Solderable
- RoHS Compliant
- Matte Tin (Sn) Terminal Finish
- Color band Indicates Negative Polarity



SURFACE MOUNT

LL-34

DEVICE MARKING CODE:



Cathode Band Color: Black



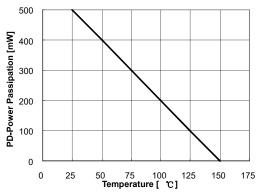
ELECTRICAL SYMBOL

Electrical Characteristics $T_A = 25^{\circ}C$ unless otherwise noted

Symbol		T (0 155	Limits			
	Parameter	Test Condition	Min	Max	Unit	
B _V	Breakdown Voltage	I _R =100μA	100			
		I _R =5µA	75		Volts	
I _R	Reverse Leakage Current	V _R =20V		25	nA	
		V _R =75V		5	μA	
V _F	LL4448, LL914B Forward Voltage LL4148 LL4448, LL914B	I _F =5mA I _F =10mA I _F =100mA	0.62	0.72 1.0 1.0	Volts	
T _{RR}	Reverse Recovery Time	I_F =10mA, V_R =6V R_L =100 Ω I_{RR} =1mA		4	nS	
С	Capacitance	V _R =0V, f=1M _{HZ}		4	pF	



Typical Characteristics



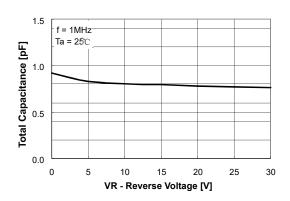
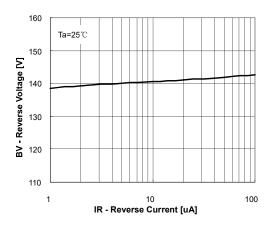


Figure 1. Power Dissipation vs Ambient Temperature Valid provided leads at a distance of 0.8mm from case are kept at ambient temperature

Figure 2. Total Capacitance



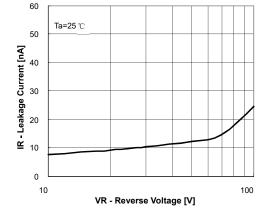
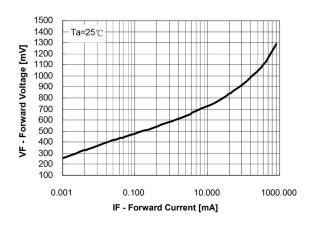


Figure 3. Reverse Voltage vs Reverse Current BV – 1.0uA to 100uA

Figure 4. Reverse Current vs Reverse Voltage IR – 10V to 100V



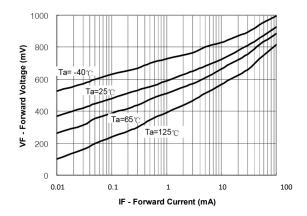


Figure 5. Forward Voltage vs Forward Current VF – 0.001mA to 800mA

Figure 6. Forward Voltage vs Ambient Temperature VF – 0.01mA to 100mA (-40 to +125 Deg C)



Package Outline

Package	Case Outline								
LL34	B → A	DIM	LL-34						
			Millimeters		Inches				
			Min	Max	Min	Max			
		Α	3.30	3.60	0.130	0.142			
	c	В	1.40	1.50	0.055	0.059			
	-	С	0.35	0.50	0.014	0.020			



Important Notice and Disclaimer

DOESHARE has used reasonable care in preparing the information included in this document, but DOESHARE does not warrant that such information is error free. DOESHARE assumes no liability whatsoever for any damages incurred by you resulting from errors in or omissions from the information included herein.

DOESHARE no warranty, representation or guarantee regarding the documents, circuits and products specification, DOESHARE reservation rights to make changes for any documents, products, circuits and specifications at any time without notice.

Purchasers are solely responsible for the choice, selection and use of the DOESHARE products and services described herein, and DOESHARE assumes no liability whatsoever relating to the choice, selection or use of the products and services described herein.

No license, express or implied, by implication or otherwise under any intellectual property rights of DOESHARE.

Resale of DOESHARE products with provisions different from the statements and/or technical features set forth in this document shall immediately void any warranty granted by DOESHARE for the DOESHARE product or service described herein and shall not create or extend in any manner whatsoever, any liability of DOESHARE.

X-ON Electronics

Largest Supplier of Electrical and Electronic Components

Click to view similar products for Diodes - General Purpose, Power, Switching category:

Click to view products by Doeshare manufacturer:

Other Similar products are found below:

MMBD3004S-13-F RD0306T-H BAV17-TR BAV19-TR 1N3611 NTE156A NTE574 NTE6244 1SS181-TP 1SS193,LF 1SS400CST2RA SDAA13 SHN2D02FUTW1T1G LS4151GS08 1N4449 1N456A 1N4934-E3/73 1N914B 1N914BTR 1SS226-TP RFUH20TB3S D291S45T BAV300-TR BAW56DWQ-7-F BAW75-TAP MM230L-CAA IDW40E65D1 JAN1N3600 LL4151-GS18 053684A SMMSD4148T3G 707803H NSVDAN222T1G CDSZC01100-HF LL4150-M-08 1N4454-TR BAV199E6433HTMA1 BAS28-7 BAW56HDW-13 BAS28 TR VS-HFA04SD60STR-M3 NSVM1MA152WKT1G RGP30D-E3/73 BAV99TQ-13-F BAS21DWA-7 BAV99HDW-13 NTE6250 NTE582-4 NTE582-6 MMDB30-E28X