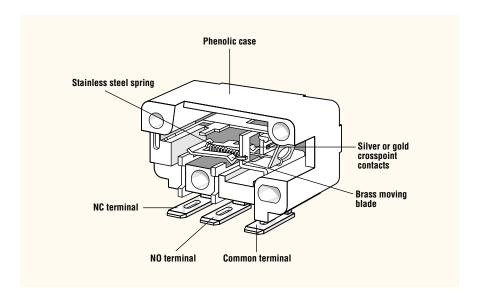
# MINIATURE LOW TORQUE

# **E Series**

#### **Features**

- Long life coil spring mechanism
- Low torque rotary actuation
- Clockwise or counter clockwise actuation
- 6 terminal types
- Double rivet sturdy case construction
- 3 contact arrangements



# **Electrical Ratings**

	_		Electrical Life at Rated Load	
Switch Series	EN61058 Rating	UL1054 Rating	According to VDE (Min. Operations)	According to UL (Min. Operations)
E51	N/A	6A, 250VAC	N/A	6,000
E53	N/A	0.1A, 125VAC	N/A	6,000

# **Specifications**

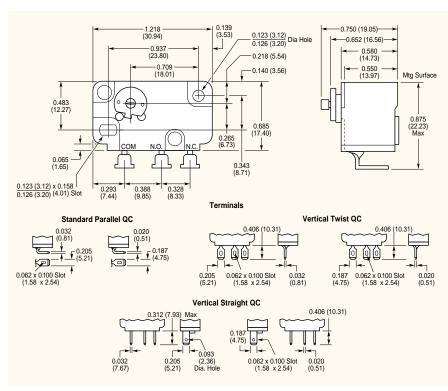
Electrical	
Temperature Rating:	-40° to +85°C
Flammability Rating:	UL94HB
Materials	
Case:	General Purpose Phenolic
Terminal:	Silver-Plated Brass
Moving Blade:	Brass
Contacts:	Silver Alloy (E51), Gold Crosspoint (E53)
Spring:	Stainless Steel

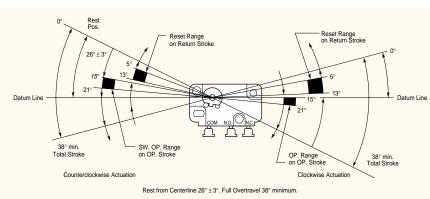






# **Dimensions** inches (mm)



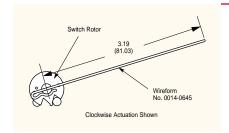


# **Actuator Specifications**

Switch Type	Actuator Type	Direction of Actuator	Terminals inches (mm)
<b>99-10</b>	-00B	Clockwise	Standard Parallel 0.205 (5.21)
er A	-00R	Clockwise	Standard Parallel 0.187 (4.75)
	-00E	Counter Clockwise	Standard Parallel 0.205 (5.21)
d ₩	-00T	Counter Clockwise	Standard Parallel 0.187 (4.75)
<b>199 9</b>	–50B	Clockwise	Vertical Twist 0.205 (5.21)
9 90	-50R	Clockwise	Vertical Twist 0.187 (4.75)
<b>25.</b> 9	-50E	Counter Clockwise	Vertical Twist 0.205 (5.21)
	-50T	Counter Clockwise	Vertical Twist 0.187 (4.75)
<b>199 9</b>	-60B	Clockwise	Vertical Straight 0.205 (5.21)
41	-60R	Clockwise	Vertical Straight 0.187 (4.75)
<b>25</b> 9	-60E	Counter Clockwise	Vertical Straight 0.205 (5.21)
44	-60T	Counter Clockwise	Vertical Straight 0.187 (4.75)

#### **Actuators**

Wireform actuators are supplied unassembled for each switch. Wireforms may be readily assembled to switch rotor as shown.



### **Circuitry**

This series is available in single pole double throw and single pole single throw either normally open or normally closed. In general, normally open may be specified by adding 01 to suffix numbers, and normally closed by adding 02.

For example, E51-00B is double throw, E51-01B is normally open and E51-02B is normally closed.

# **Mounting**

Recommended mounting screw size: #4-40 Round head. Recommended torque on screw: 4 inch lbs. max.

# **Operating Characteristics**

Standard Force	4.0" gms. (max.)	
Overtravel	15° min. (10.5 gram – cm)	
Movement Differential	3° min.	
Note: Special models and tooling capability available for custom wire		

Note: Additional operating forces available upon request. Consult factory.

# **Ordering Information**

Select the current rating you need. Combine the corresponding Series/Prefix number with the appropriate suffix number for the switch type, circuitry and terminals you require.

43

Specifications subject to change without notice.

# **X-ON Electronics**

Largest Supplier of Electrical and Electronic Components

Click to view similar products for Basic / Snap Action Switches category:

Click to view products by ZF Cherry manufacturer:

Other Similar products are found below:

83228001 01.098.1358.1 602EN1-6B 602EN532 602EN535-RB 602HE5-RB1 604HE162 604HE223-6B 624HE17-RB 6HM89 6PA78-JM
6SE1 6SX1-H58 70500840 MBD5B1 MBH2731 73-316-0012 79211759 79211923 79218589 7AS12 ML-1155 ML-1376 831010C3.0
831060C3.TL 831090C2.EL 83131904 84212012 8AS239 8HM73-3 903VB1-PG 914CE1-6G PL-100 11SM1077-H4 11SM1077-H58
11SM1-TN107 11SM405 11SM703-T 11SM8423-H2 11SX37-T 11SX48-H58 11SX55-H58 11SM2442-T 11SM76-T 11SM77-H58
11SM77-T 11SM863-T 11SM866 11SX47-H58 A7CN-1M-1-LEFT