Electronic Timers



High accuracy digital timer features dual line LCD and multiple ranges... Every popular operating mode in a compact 1/16 DIN package

 $\epsilon$ 

An excellent value in its class, the B856 features a compact 1/16 DIN package, precise digital setting, versatile functionality, and a straightforward button-per-digit interface.

It can be easily programmed to perform any standard timing operation: On-Delay, Off-Delay, Interval, or Repeat Cycle. A unique On-Delay/ Interval Mode can, in many cases, perform the function of two separate timers. Output is via DPDT relay contacts.

Five selectable time ranges and a programmable decimal point provide preset times ranging from 0.01 seconds to 9999 hours.

A standard model features a timed DPDT contact output while another model includes separate timed and instantaneous SPDT contacts. All are rated for 5 Amp loads.

Simplicity of operation is maintained while still providing a high level of functionality. All programming is done through the front panel, with an intuitive button-per-digit keypad that makes entry of preset times quick and easy. A crisp dual line LCD display lets the operator readily view elapsed or remaining cycle time as well as the preset value. Prominent annunciators indicate information such as the time range and the status of the input and outputs.

- Button-per-digit preset entry simplifies setup and operation
- High Contrast dual line LCD display indicates both Process Time and Preset Value
- Field selectable for operation in On-Delay, Off-Delay, Interval 1, Interval 2, or Repeat Cycle modes
- Universal Power Supply accepts 24 240 VAC or 24 VDC
- Designed to meet IEC 801 level 4 noise immunity standards for increased reliability
- Unique On-Delay/Interval mode lets one unit do the work of two in many applications
- Industry standard socket connection
- Programmable security levels prevent unauthorized setpoint or program changes
- UL, CUL recognized, CE compliant
- IEC IP65 rated front panel for use in washdown environments

Reliability is a key feature of the B856. IEC level 4 noise immunity ensures flawless operation in harsh electrical environments. Its IÉC IP65 enclosure rating allows use in washdown conditions.

Wiring via an industry standard 11 or 8 pin socket and a power supply that can accept 24 - 240 VAC or 24 VDC vastly simplifies setup.

### **SPECIFICATIONS**

Start: NPN or Dry Contact Reset: NPN or Dry Contact

### Outputs:

Timed (B856-500): DPDT - 5 amp Timed (B856-501 & -511): SPDT - 5 amp Instantaneous (B856-511): SPDT - 5 amp

Activation Time: 15 msec. max.

### Physical:

Dimensions: 48mm x 48mm, 81mm deep

Mounting: Panel Mounting in 45 x 45 cutout or DIN rail

Wiring Connection: Via 8 pin (B856-501) or 11 pin (B856-500 &

-511) plug-in socket

### Operation:

Supply Voltage: 24 - 240 VAC 50/60Hz or 24 VDC

Power Consumption: 50 VA @ 240 VAC

Time Ranges: Field Selectable for Hours, Minutes, Seconds,

Hours:Minutes, Minutes:Seconds

Resolution: Field selectable from XXXX to XX.XX for Hours, Minutes

and Seconds

Operating Modes: On-Delay, Off-Delay, Interval 1, Interval 2, Repeat,

On-Delay/Interval

Repeat Accuracy: ± 0.03%

Electrical Service Life: 100,000 cycles at full load Mechanical Service Life: 10 million cycles at min. load

### **Environmental:**

Front Panel Rating: IEC IP65

Operating Temperature: 0° to 60° C (B856-500); 0° to 55° C (B856-501); 0° to 50° C (B856-511)

Storage Temperature: -40° to 90° C Humidity: 5% to 95% RH non-condensing

Weight: 100 grams (3.5 ounces)

### Approvals:

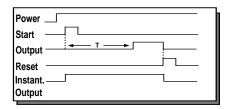
B856-500 & -501: UL and CUL recognized, CE marked

B856-511: UL and CUL recognized

### **OPERATING MODES**

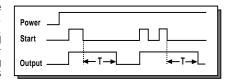
### **On-Delay**

Timing begins on the leading edge of the start input. The output will activate at the completion of the preset time (T) and will remain active until the reset signal is applied or power is interrupted.\* For B856-511, the instantaneous output will activate upon the start signal and will remain active until the reset signal is applied or power is interrupted.\*



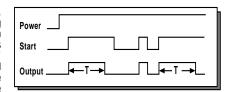
### Off-Delay

The output is activated at the leading edge of the start signal. Timing begins on the trailling edge. The output will remain active until the preset time (T) has elapsed or power is interrupted.\* Reapplying the start signal before T has elapsed will reset the time value. The reset input is not used.



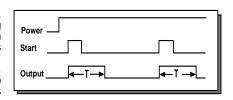
### Interval 1

On the leading of the start input, the output is activated and timing begins. The output will remain active until the preset time (T) has elapsed or power is interrupted.\* Removal of the start signal will also cause the ouput to be deactivated and the time value reset. The reset input is not used.



### Interval 2

On the leading of the start input, the output is activated and timing begins. The output will remain active until the preset time (T) has elapsed or power is interrupted.\* The reset input is not used. Reapplying the start signal has no effect unless the cycle has completed.



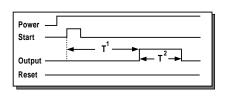
### **Repeat Cycle**

Timing begins on the leading edge of the start input. A cycle is initiated where the output will be OFF for the preset time (T), then ON for the preset time. This cycle will continue until a reset signal is applied or power is interrupted.\* The unit can also be programmed for the timing sequence to begin with an ON cycle.



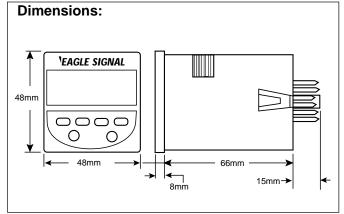
## Delay/Interval

The delay cycle begins upon application of the start signal. The output will activate at the completion of the preset time (T1). Upon activation of the output, the Interval cycle will begin. The output will be deactivated at the end of the Interval time (T2). T1 is the primary preset value. T2 is settable from 0.1 to 999.9 seconds. The timing sequence and output can also be reset through the reset input or interruption of power.\*



\* The Power Reset parameter can be set so that a timing sequence will not be reset upon power interruption but instead continue on when power is restored.

# Reset Start Reset Reset Power For the -511 version, Pins 1, 3, 4 are the instantaneous contacts B856-501 B856-501 Reset Reset Reset Power\* \* 24–240 VAC or 24 VDC



### **ORDERING INFORMATION**

**Facing Terminals** 

| Description  | Model     |
|--|-----------|
| Multi-Function (11 Pin) Timer                                | B856-500  |
| As Above w/Instant Contacts                                  | B856-511  |
| Multi-Function (8 Pin) Timer                                 | B856-501* |
| *For Drop-In Replacement of LX260 DC Version, Order B856-502 |           |
| Accessories  |           |
| B856-500 & -511:   |           |
| 11 Pin Socket  | 60SR3P06  |
| 11 Pin Socket - Outward                                      | PBT-03172 |
| Facing Terminals   |           |
| B856-501:  |           |
| 8 Pin Socket   | 60SR2P06  |
| 8 Pin Socket - Outward                                       | PBT-03155 |

# **X-ON Electronics**

Largest Supplier of Electrical and Electronic Components

Click to view similar products for eagle signal manufacturer:

Other Similar products are found below:

HP518B6 A103-001 0779555-216 0791086-210 0797586-220 19105B6 19107A6 30E2CA120 60SR3P06 AB47A6 B506-7002 B506-7051
BRE10A601 BRE10B6 BRE7B6 BRE9B6 CG911A3 CG915A3 CG927A3 CX312A6 CX412A6 FV30S00 HG103A6 HG104A6
HG109A6 HG109A605 HK400A6 HK410B6 HP50133 HP510A601 HP511A6 HP514A601 HP517A6 HP518A601 HP518A622 HP53B6
HP54A6 HP54B6 HP54B622 HP55A607 HP55B6 HP56A6 HP56B6 HZ170A601 HZ172B6 PM41S00 TM1A60501 TM2A612
TM2A615 TM4A66701