

# **S505**

## 5 mm x 20 mm, Ferrule time-delay, ceramic tube fuses



### **Product features**

- · Time-delay high breaking capacity
- · Designed to IEC 60127-2
- 0.5 A to 12 A current ratings
- Ceramic tube, nickel plated brass end cap construction
- · Halogen free, RoHS compliant, lead free
- Reference <u>S505SC data sheet (10132)</u> for available axial lead options

## **Applications**

Primary circuit protection:

- · LED and general lighting
- · LED/LCD televisions
- · Appliances and white goods
- · Printers and peripherals
- · Test equipment
- · Power supplies

### Agency information

- cURus Recognition file number: E19180, Guide JDYX2/JDYX8
- CSA file: 53787
- SEMKO file: 816547, 1119019
- VDE file: 40014091, 40024352, 40023140
- BSI file: KM55676
- IMQ file: CA03 00100, CA03 00529
- PSE: JET 1641-31003-1009, 1641-31003-1010, 1641-31003-1011, 1641-31003-1012, 1641-31003-2001, 1641-31003-2002
- CCC file: 2002010207011295
- KC-Mark file: SU5011-4012A, SU5011-5004A

## **Ordering**

• Use ordering code (see page 4 for details)

## **Packaging prefixes**

- BK- (100 parts in a cardboard carton)
- BK1- (1,000 parts in a bag)



## **Electrical characteristics**

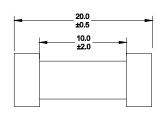
<u>I,</u>	1.5l <sub>n</sub> min minute	2.1I <sub>n</sub> max minute	2.75l <sub>n</sub> min ms	max s	4I <sub>n</sub> min ms	max s	10I <sub>n</sub> min ms	max ms
< 1 A	60	30	250	80	50	5	5	150
1 A - 3.15 A	60	30	750	80	95	5	10	150
4 A - 6.3 A	60	30	750	80	150	5	10	150
8 A - 12 A	30	30	750	80	150	5	10	150

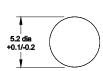
## **Product specifications**

Part number⁵	Current rating (A)	Voltage rating AC	Interrupting rating at rated AC voltage¹ (50 Hz) (A <sub>AC</sub> )	Typical DC cold resistance² (Ω)	Typical pre-arcing <sup>3</sup> I <sup>2</sup> t (A <sup>2</sup> s)	Typical voltage drop⁴ (mV)	IMQ	VDE	SEMKO	cURus	ccc	PSE- JET	CSA	КС	BSI
S505-500-R	0.5	250	1500	0.5070	0.188*	295	Χ	Χ	Χ	Χ	Χ		Χ		X
S505-800-R	0.8	250	1500	0.2370	0.632*	189	Χ	Χ	Χ	X	Χ		Χ		X
S505-1-R	1.0	250	1500	0.1570	1.28	176	Χ	Χ	Χ	X	Χ	Χ	X	Χ	X
S505-1.25-R	1.25	250	1500	0.1075	2.22	150	Χ	Χ	Χ	Χ	Χ	Χ	Χ	Χ	Χ
S505-1.6-R	1.6	250	1500	0.0700	6.78	125	Χ	Χ	Χ	Χ	Χ	Χ	Χ	Χ	Х
S505-2-R	2.0	250	1500	0.0545	9.6	118.5	Χ	Χ	Χ	Χ	Χ	Χ	Χ	Χ	X
S505-2.5-R	2.5	250	1500	0.0395	16.6	115	Χ	Χ	Χ	Χ	Χ	Χ	Χ	Χ	X
S505-3.15-R	3.15	250	1500	0.0305	36.6	102.5	Χ	Χ	Χ	Χ	Χ	Χ	Χ	Χ	Χ
S505-4-R	4.0	250	1500	0.0185	38.45*	86.5	Χ	Χ	Χ	Χ	Χ	Χ	Χ	Χ	Χ
S505-5-R	5.0	250	1500	0.0131	71.30*	77.5	Χ	Χ	Χ	Χ	Χ	Χ	Χ	Χ	X
S505-6.3-R	6.3	250	1500	0.0102	111*	75	Χ	Χ	Χ	Χ	Χ	Χ	Χ	Χ	Χ
S505-8-R	8.0	250	1500	0.0077	228*	73	Χ	Χ	Χ	Χ	Χ	Χ	Χ	Χ	Χ
S505-10-R	10	250	1500	0.0061	397	72	Χ	Χ	Χ	Χ	Χ	Χ	Χ	Χ	Χ
S505-12-R	12	250	1000	0.0053	713.7*	77		Χ		Χ					

<sup>1</sup> Interrupting ratings 500 mA to 10 A measured at 70% to 80% PF on AC. 12 A measured at 100% PF on AC.

## Dimensions (mm)





<sup>2</sup> Typical DC cold resistance measured at <10% of rated current at an ambient temperature of +20  $^{\circ}$  C (reference only)

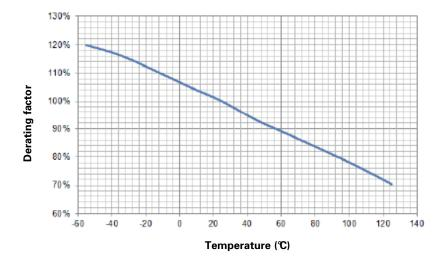
<sup>3</sup> Typical pre-arcing (I2t) measured at listed interrupting rating and voltage.

<sup>\*=</sup> measured at 10 times rated current under DC.

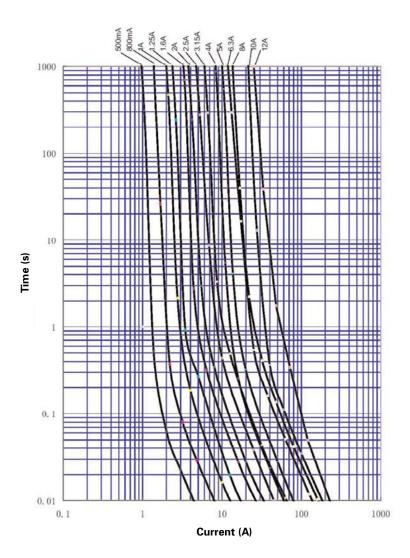
<sup>4</sup> Typical voltage drop measured at +20  $^{\circ}$  C at rated current.

Fart number definition: S505-xxx-R
S505= Product code and size
xxx= Ampere rating
-R= Rohs compliant

## Temperature derating curve



## Time vs. current curve



### **Environmental data**

Operating temperature: - 55 °C to +125 °C (with derating)

## **Ordering codes**

The ordering code is the part number replacing the "" with a "-" plus adding the packaging suffix.

## **Packaging prefixes**

- BK- (100 parts in a cardboard carton)
- BK1- (1,000 parts in a bag)

Ordering	

	•	
Part number	-BK option	-BK1 option
S505-500-R	BK-S505-500-R	BK1-S505-500-R
S505-800-R	BK-S505-800-R	BK1-S505-800-R
S505-1-R	BK-S505-1-R	BK1-S505-1-R
S505-1.25-R	BK-S505-1-25-R	BK1-S505-1-25-R
S505-1.6-R	BK-S505-1-6-R	BK1-S505-1-6-R
S505-2-R	BK-S505-2-R	BK1-S505-2-R
S505-2.5-R	BK-S505-2-5-R	BK1-S505-2-5-R
S505-3.15-R	BK-S505-3-15-R	BK1-S505-3-15-R
S505-4-R	BK-S505-4-R	BK1-S505-4-R
S505-5-R	BK-S505-5-R	BK1-S505-5-R
S505-6.3-R	BK-S505-6-3-R	BK1-S505-6-3-R
S505-8-R	BK-S505-8-R	BK1-S505-8-R
S505-10-R	BK-S505-10-R	BK1-S505-10-R
S505-12-R	BK-S505-12-R	BK1-S505-12-R

Life Support Policy: Eaton does not authorize the use of any of its products for use in life support devices or systems without the express written approval of an officer of the Company. Life support systems are devices which support or sustain life, and whose failure to perform, when properly used in accordance with instructions for use provided in the labeling, can be reasonably expected to result in significant injury to the user.

Eaton reserves the right, without notice, to change design or construction of any products and to discontinue or limit distribution of any products. Eaton also reserves the right to change or update, without notice, any technical information contained in this bulletin.

Eaton Electronics Division 1000 Eaton Boulevard Cleveland, OH 44122 United States Eaton.com/electronics

© 2019 Eaton All Rights Reserved Printed in USA Publication No. 2037 PCN19017M December 2019

Follow us on social media to get the latest product and support information.









of their respective owners.

## **X-ON Electronics**

Largest Supplier of Electrical and Electronic Components

Click to view similar products for Cartridge Fuses category:

Click to view products by Eaton manufacturer:

Other Similar products are found below:

MBO-20 MDA-V-1/100 12C10X38GI AGA-V-2-1/2 AGC-V-3-12-R AGY-50 MSL-3 MSL-4 MSL-5 BK1/C436-2A BK1-GMA-1-6-R BK1-GMA-200-R BK1GMA-6-R BK1/GMC-100-R BK1/GMC-1.5-R BK1-GMC-2-5-R BK1GMD-4-R BK1S500-250-R BK1S500-32-R BK1-S500-4-R BK1S500-5-R BK1-S505-1-R BK1-S506-2-R BK1-S506-3-15-R BK1/S506-63-R BK/ABC-5RX BK/AGW-B-4 BK/AVX-1/4 BK/C515S-250-R BK/MBO-20 BK/MBO-8 BK/MDM-3/4 BK-MDQ-4 BK/S505-V-2.5A BK/TDC120-15 BK/TDC120-20 BK/TDC122-45 BP/MDL-7 1C10X38AM S505-V-500MA SEF-1697-1-002 AGA-V-7-1/2 AGC-15WX AGC-2-1-2-R 20.0M6.3X32F 20C8X32GI GMC-50-R 361.250 MBO-8 TDC121-30