


GDA

5 mm x 20 mm Fast-acting ceramic tube fuses



Product features

- Fast-acting, high breaking capacity
- 5 x 20mm physical size
- Ceramic tube, nickel-plated brass endcap construction
- Silver-plated endcap construction (50mA-400mA)
- Optional axial leads are 0.032" x 1.5" copper tinned
- Designed to IEC 60127-2

Agency information

 UL Recognized Card: Guide JDYX2, File E19180

CSA Component Acceptance: File 53787Semko Approval: File 413779, File 512433

IMQ Approval: File EB405CCC: File 2005010207155691

Ordering

- Specify product code: Insert packaging code prefix before part number. E.g. BK/GDA-250mA
- Specify option code if desired: For axial leads, insert "V" between catalog series and amp rating.
 E.g. BK/GDA-V-250mA

Electrical Characteristics							
	1.5 l n	2.1 l n	2.75 l n		4In		10 I n
In	min	max	min	max	min	max	max
50mA-3.15A	60 min	30 min	10 ms	2 sec	3 ms	300 ms	20 ms
4A-10A	60 min	30 min	10 ms	3 sec	3 ms	300 ms	20 ms

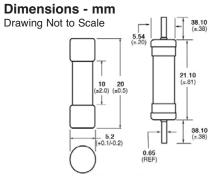
			Specifi	cations						
	Voltage									
Part Number	Rating	at Rated Voltage (50Hz)	Cold Resistance	Melting I 2t	Voltage	IMQ	SEMKO	UR	CCC	CSA
	Vac	Vac	(Ω)*	(amps)	Drop (mV)‡					
GDA-50mA	250	1500	157.5	0.0017	9000	Х	X	Х	Х	X
GDA-63mA	250	1500	39.0	0.0005	3300		Х	Х	Х	
GDA-80mA	250	1500	27.9	0.0011	2600			Χ		X
GDA-100mA	250	1500	20.0	0.0018	2300			Χ		X
GDA-125mA	250	1500	12.3	0.0037	1900			Χ		X
GDA-160mA	250	1500	8.5	0.008	1600	Х	X	Х	Х	X
GDA-200mA	250	1500	6.0	0.020	1350	Х	Х	Χ	Х	X
GDA-250mA	250	1500	4.4	0.027	1300	X	X	Χ	Х	X
GDA-315mA	250	1500	3.3	0.010	1400	X	X	Χ	Х	X
GDA-400mA	250	1500	2.2	0.018	1200			Χ		X
GDA-500mA	250	1500	0.460	0.038	1050	Х	X	Х	Х	X
GDA-630mA	250	1500	0.340	0.064	1200			Χ		X
GDA-800mA	250	1500	0.245	0.097	490	X	X	Χ	Х	X
GDA-1A	250	1500	0.231	0.146*	330		X	Χ	Х	
GDA-1.25A	250	1500	0.176	0.313*	297		Χ	Χ	Х	
GDA-1.6A	250	1500	0.113	0.748*	239		X	Χ	Х	
GDA-2A	250	1500	0.073	2.0	205	X	X	Χ	X	X**
GDA-2.5A	250	1500	0.053	3.9	190	X	X	Χ	Х	X**
GDA-3.15A	250	1500	0.037	8.1	160	X	X	Χ	X	X**
GDA-4A	250	1500	0.027	14	160	Χ	Χ	Χ	Х	X**
GDA-5A	250	1500	0.019	25	155	X	Χ	Χ	Х	X**
GDA-6.3A	250	1500	0.014	48	150	Х	Х	Χ	X	Х

[‡] Typical Voltage Drop (Voltage drop was measured at 20°C ambient temperature at rated current)

^{**}CSA Approvals on these ratings will not be marked on the fuse cap.



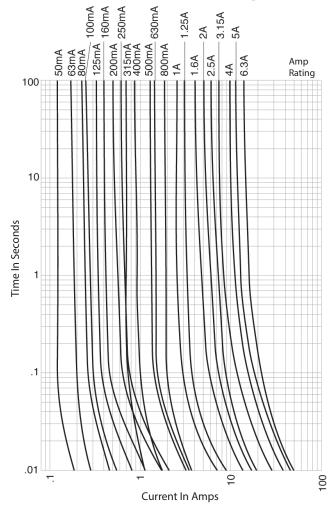
^{*}I²t of 1A, 1.25A, 1.6A is measured at 10I n DC.



· With TR2 packaging code, lead wire length is 19.05mm

Time-Current Curve

Time-Current Characteristic Curves-Average Melt



Option Code				
Option Code	Description			
V	Axial leads - copper tinned wire with nickel-plated brass endcaps			

Packaging Code			
Packaging Code	Description		
BK	100 fuses packed into a cardboard carton		
BK1	1,000 fuses packed into a poly bag		
TR2	1,500 fuses packed into tape on a reel (19.05mm lead wire length)		

Life Support Policy: Eaton does not authorize the use of any of its products for use in life support devices or systems without the express written approval of an officer of the Company. Life support systems are devices which support or sustain life, and whose failure to perform, when properly used in accordance with instructions for use provided in the labeling, can be reasonably expected to result in significant injury to the user.

Eaton reserves the right, without notice, to change design or construction of any products and to discontinue or limit distribution of any products. Eaton also reserves the right to change or update, without notice, any technical information contained in this bulletin.

Eaton Electronics Division

1000 Eaton Boulevard Cleveland, OH 44122 United States www.eaton.com/electronics

© 2017 Eaton All Rights Reserved Printed in USA Publication No. 2014 BU-SB08725 May 2017



X-ON Electronics

Largest Supplier of Electrical and Electronic Components

Click to view similar products for Cartridge Fuses category:

Click to view products by Eaton manufacturer:

Other Similar products are found below:

5TT3A-R MBO-20 MDM-4/10 MDQ-V-15/100 MDX-1-6/10 MDX-2 MDX-3-2/10 MDX-6-1/4 FLSR-15 FLSR-30 FRS-1-1/4 FRS-1-6/10 FRS-4/10 H362003 ABC-2 1/2A AGC-1-1/2RX AGC-15EX AGC-V-3-12-R AGY-50 15019-G MSL-1-1/2 MSL-1-1/4 MSL-1/2 MSL-1/4 MSL-3 MSL-3/4 MSL-4 MSL-5 BK1/C436-2A BK1-GMA-1-6-R BK1-S505-1-R BK1-S506-3-15-R BK/MDM-15 BK/MDM-3/4 S501-V-10A S505-V-500MA SEF-1697-1-002 301030 303030 FLA10 FLA-4/10 FLNR-5 20.0M6.3X32F GBB-17-1/2 301001 301020 311008 313.25 313.75