Technical Data 2119

Effective July 2019 Supersedes June 2017

HTB 1/4" x 1 1/4" and 5 mm x 20 mm Panel-mount fuse holders



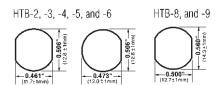
BUSSMANN



Product features

- For 1/4" x 1 1/4" and 5 mm x 20 mm fuses
- All holder bodies have the option of using 1/4" x 1 1/4" or 5 mm x 20 mm carriers
- Withstands 15 to 20 Lb-In torque to mounting nut when mounting fuse holder to panel
- High temperature, flame retardant, Thermoplastic meets UL 94V0

Mounting Dimensions - in (mm)



HTB-

Product

Symbol

Fuse Carrier

M — 5 x 20mm

Rear Terminal Configuration

(In-Line)

6—

(Right Angle)

2 — Solder / 3/16 "Quick-Connect

4 — Solder / 3/16" Quick-Connect

1/4" Quick-Connect (In-Line) 8 — 1/4" Ouick-Connect (Right Angle)

Ordering Information

Body Configuration and Mounting

2 — Low Profile (Rear Panel Hex-Nut)

Packing (Blank) – Std. BK/ – Bulk

Knob Holders

4 — High Profile

3 — Low Profile

5 — High Profile 9 — Low Profile (Snap-In)

*6 — (Front Panel Hex-Nut)

8 — Low Profile (Snap-In) Screwdriver Slotted Holders

Agency information

- UL Recognized: IZLT2, E14853
- CSA Component Acceptance: Class 6225-01, File 47235
- CE

Specifications							
Product	UL Rating	CSA Rating	Voltage	Fuse	Quick		
Code	(amps)	(amps)	Rating	Size	Connect		
HTB-X2I	20	16	250	1⁄4" x 1 1⁄4"	3/16"		
HTB-X4I	20	16	250	1⁄4" x 1 1⁄4"	3/16"		
HTB-X6I	20	16	250	1⁄4" x 1 1⁄4"	1/4"		
HTB-X8I	20	16	250	1⁄4" x 1 1⁄4"	1/4"		
HTB-X2M	16	16	250	5 x 20mm	3/16"		
HTB-X4M	16	16	250	5 x 20mm	3/16"		
HTB-X6M	16	16	250	5 x 20mm	1/4"		
HTB-X8M	16	16	250	5 x 20mm	1/4"		

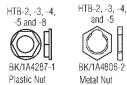
Maximum	

Body Type	Inch	mm
HTB-2	0.30	7.62
HTB-3	0.30	7.62
HTB-4	0.125	3.18
HTB-5	0.125	3.18
HTB-6	0.30	7.62
HTB-8	0.125	3.18
HTB-9	0.125	3.18

Replacement Parts

and -5

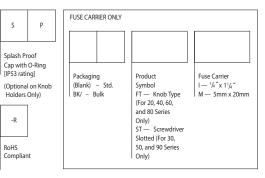
H





Metal Nut

Metal Nut



Packaging				
Packaging Code Prefix	Description			
Blank	10 fuse holders packed into a carton			
BK	100 fuse holders packed into a cardboard shelf package			

*Profile varies with panel thickness. Holder installs thru rear of panel.



HTB 1/4" x 1 1/4" and 5 mm x 20 mm Panel-mount fuse holders

Dimensions - in (mm)

Knob Type Carrier				Terminal	Options			
			Solder/ ⅔″ Quick-Connect		¼″ Quick-Connect		Carrier Options	
		Maximum Panel	In-Line	Rt. Angle	In-Line	Rt. Angle	¼″ x 1 ¼″ ("I" Equals Inches)	5 x 20mm ("M" Equals Metric)
		Thickness					Knob	Knob
Common Dimen Length (Knob Tyj (42.9mm) Plus In NOTE: Plus In-Lin	pe) - 1.69 -Line Terminal		0.34" (8.7mm)	0.33* (8.3mm)	0.47" (11.9mm)	0.45" (11.5mm)		
0.47"	1.125" (28.6mm)	0.30″	HTB-22I-R	HTB-24I-R	HTB-26I-R	HTB-28I-R	3	_
Low Profile → Rear Hex Nut	0.09" NOM. (2.4mm) HTB-2	7.62mm	HTB-22M-R	HTB-24M-R	HTB-26M-R	HTB-28M-R	_	3
0.69"-	igh rofile	0.125″ 3.18mm	HTB-42I-R	HTB-44I-R	HTB-46I-R	HTB-48I-R	3	_
High Profile Rear Hex Nut			HTB-42M-R	HTB-44M-R	HTB-46M-R	HTB-48M-R	_	3
0.67"	0.30″	HTB-62I-R	HTB-64I-R	HTB-66I-R	HTB-68I-R	3	_	
Front Hex Nut		7.62mm	HTB-62M-R	HTB-64M-R	HTB-66M-R	HTB-68M-R	_	3
0.47*	1.125"	0.125″	HTB-82I-R	HTB-84I-R	HTB-86I-R	HTB-88I-R	3	
Low Profile Snap-In	HTB-8			HTB-84M-R	HTB-86M-R	HTB-88M-R	_	3

Fuseholders and fuse carriers may be ordered separately.

Dimensions - in (mm)

		Terminal Options					
Screwdriver Type Carrier		Solder/ ¾ Quick-Connect		¼″ Quick-Connect		Carrier Options	
	Maximum	In-Line	Rt. Angle	In-Line	Rt. Angle	¼″ x ¼″ ("I" Equals Inches)	5 x 20mm ("M" Equals Metric)
	Panel				Ĵ	Screwdriver	Screwdriver
Common Dimensional Data: (Screwdriver Slotted) 1.75" (44.5mm) NOTE: Plus In-Line Terminal	Thickness	0.34" (8.7mm)	0.33" (8.3mm)	0.47" (11.9mm)	0.45" O		
0.17" + + + + + + + + + + + + + + + + + + +	0.30″	HTB-32I-R	HTB-34I-R	HTB-36I-R	HTB-38I-R	3	_
Low Profile Rear Hex Nut	7.62mm	HTB-32M-R	HTB-34M-R	HTB-36M-R	HTB-38M-R	—	3
0.41*	0.125″	HTB-52I-R	HTB-54I-R	HTB-56I-R	HTB-58I-R	3	_
High Profile Rear Hex Nut	3.18mm	HTB-52M-R	HTB-54M-R	HTB-56M-R	HTB-58M-R	_	3
0.17" ++++ +++++++++++++++++++++++++++++++	0.125″	HTB-92I-R	HTB-94I-R	HTB-96I-R	HTB-98I-R	3	_
Low-Profile	HTB-9		HTB-94M-R	HTB-96M-R	HTB-98M-R	_	3

Fuseholders and fuse carriers may be ordered separately.

Life Support Policy: Eaton does not authorize the use of any of its products for use in life support devices or systems without the express written approval of an officer of the Company. Life support systems are devices which support or sustain life, and whose failure to perform, when properly used in accordance with instructions for use provided in the labeling, can be reasonably expected to result in significant injury to the user.

Eaton reserves the right, without notice, to change design or construction of any products and to discontinue or limit distribution of any products. Eaton also reserves the right to change or update, without notice, any technical information contained in this bulletin.

Eaton Electronics Division 1000 Eaton Boulevard Cleveland, OH 44122 United States www.eaton.com/electronics

© 2019 Eaton All Rights Reserved Printed in USA Publication No. 2119 July 2019

Eaton is a registered trademark.

All other trademarks are property of their respective owners.

F A			
Power	ring Busi	ness V	/orldwide

X-ON Electronics

Largest Supplier of Electrical and Electronic Components

Click to view similar products for Fuse Holder category:

Click to view products by Eaton manufacturer:

Other Similar products are found below :

570-290-741P40 570-290-751P40 0031.1351.01 020417G 020418E 80910030 8601.2020 9-3557-GP REV A 15600-08-10 BK1-HTC-45M BK/FHN19G BK/HJM-HH BK/HKP-CCHH BK/HKP-E-CC BK/HKP-E-HH BK/HKP-EH-HH BK/HKP-U-HH BK/HTJ-LES-FUSE HMG-241 2086-1 2193 RTMF-SC 2602 2650 FHN31G1 G4PB8 2660 2799 CQ-209V 345621A 3794 4202 4408 4413 4423 4482 4532 4537 TSD1404-12 BK/FHN31G1 BK/HKP-H-CC BK/HKP-JQ-BB BK/HKP-JQW-BB BK/HKP-N-HH BK/HKP-S-CC BK/HKP-W-BBHH BP/HHS BPHHU 55900008011 C1933