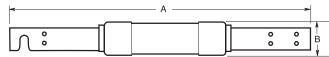


ECSR

Class RK5 600Vac, 70 to 600A Dual-Element, Time-Delay Fuses



Dimensions (inches)



Dimensions (inches)		
Ampere Ratings	Α	В
65-100	7.88 (± 0.062)	1.11 (± 0.020)
110-200	9.63 (± 0.062)	1.61 (± 0.020)
225-400	11.63 (± 0.094)	2.34 (± 0.020)
450-600	13.38 (± 0.094)	2.88 (± 0.020)

Catalog Symbol: ECSR

Dual-Element, Time-Delay – 10 seconds (minimum) at 500% rated current

Current-Limiting

Volts: 600Vac (or less)
Amps: 65 to 600A
IR: 200kA RMS Sym.

Agency Information: CE, UL. Listed, Std. 248-12, Class RK5, Guide JDDZ, File E162363 CSA Certified, HRCI-R C22.2 No. 248.12, Class 1422-01, File 53787

Features

- Provides motor overload, ground fault and short-circuit protection. When used in circuits subject to surge currents such as those caused by motors, transformers and other inductive components, these fuses can be sized close to full-load Amps to give maximum overcurrent protection.
- The time-delay feature makes it possible to use fuse Amp ratings, which are much smaller than those of non-time-delay fuses. Considerable cost saving occurs by permitting the use of smaller size switches, panels and fuses themselves.
- Provides a good degree of short-circuit protection (greater current-limitation) to help protect downstream components from high fault currents.
- Gives motor running back-up protection to motors without extra costs.
- Helps protect motors against burnout from overloads and single phasing when sized properly.

- Simplifies and improves blackout prevention (selective coordination ratios).
- Dual-element fuses can be applied in circuits subject to temporary motor overloads and surge currents to provide both high-performance, short-circuit and overload protection.

Catalog Numbers (amps)

ECSR70	ECSR110	ECSR225	ECSR450
ECSR75	ECSR125	ECSR250	ECSR500
ECSR80	ECSR150	ECSR300	ECSR600
ECSR90	ECSR175	ECSR350	
ECSR100	ECSR200	ECSR400	

Carton Quantity and Weight

	Carton	Weight p	<u>er Carton</u>	
<u>Amps</u>	Quantity	<u>lbs</u>	<u>kg</u>	
65-100	1	0.54	0.24	
101–200	1	1.22	0.54	
201–400	1	3.00	1.36	
401–600	1	5.00	2.27	

Class R Fuse Blocks (600V) Catalog Data

(Clip Retaining Spring Standard, Suffix "R")

Terminal Type (Suffix No.)

<u>Basic Box Lug w/</u>

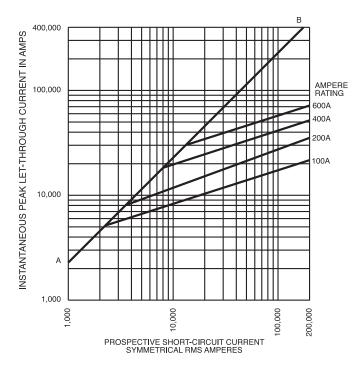
		Catalog	_	Reinforced Clip
<u>Amps</u>	<u>Poles</u>	<u>Number</u>		CU only
70	1	R60100-1	CR	COR
to	2	R60100-2	CR	COR
100	3	R60100-3	CR	COR
to 200	1	R60200-1	CR	_
to 400	1	R60400-1	CR	_
to 600	1	R60600-1	CR	_



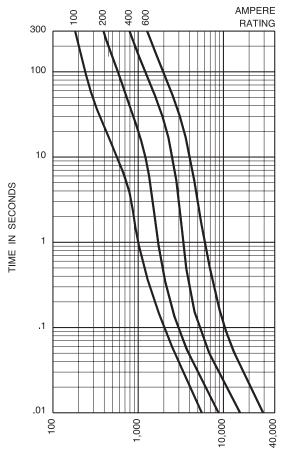


ECSR Class RK5 600Vac, 70 to 600A Dual-Element, Time-Delay Fuses

Current Limitation Curves



Time-Current Characteristic Curves- Average Melt



RMS SYMMETRICAL CURRENT IN AMPERES

Current-Limiting Effects

ECSR Apparent RMS Symmetrical Let-Through Current **Prosp.**

<u>30A</u>	<u>60A</u>	<u>100A</u>	<u>200A</u>	<u>400A</u>	<u>600A</u>
1400	2000	2900	3950	5000	5000
1850	2650	3600	5100	8550	10,000
2200	3200	4100	5950	9750	13,700
2450	3550	4500	6600	10,700	15,000
2700	3900	4850	7150	11,500	16,100
2900	4280	5150	7650	12,200	17,050
3100	4400	5400	8100	12,800	17,900
3300	4760	5600	8500	13,400	18,700
3550	5150	6050	9250	14,400	20,050
3800	5500	6400	9850	15,250	21,250
4300	6100	7000	10,950	16,750	23,300
4500	6600	7550	11,900	18,000	25,000
5200	8000	8600	13,800	20,550	28,450
5800	8500	9400	15,350	22,550	31,200
	1400 1850 2200 2450 2700 2900 3100 3300 3550 3800 4300 4500 5200	1400 2000 1850 2650 2200 3200 2450 3550 2700 3900 2900 4280 3100 4400 3550 5150 3800 5500 4300 6100 4500 6600 5200 8000	1400 2000 2900 1850 2650 3600 2200 3200 4100 2450 3550 4500 2700 3900 4850 2900 4280 5150 3100 4400 5400 3550 5150 6050 3800 5500 6400 4300 6100 7000 4500 6600 7550 5200 8000 8600	1400 2000 2900 3950 1850 2650 3600 5100 2200 3200 4100 5950 2450 3550 4500 6600 2700 3900 4850 7150 2900 4280 5150 7650 3100 4400 5400 8100 3300 4760 5600 8500 3550 5150 6050 9250 3800 5500 6400 9850 4300 6100 7000 10,950 4500 6600 7550 11,900 5200 8000 8600 13,800	1400 2000 2900 3950 5000 1850 2650 3600 5100 8550 2200 3200 4100 5950 9750 2450 3550 4500 6600 10,700 2700 3900 4850 7150 11,500 2900 4280 5150 7650 12,200 3100 4400 5400 8100 12,800 3300 4760 5600 8500 13,400 3550 5150 6050 9250 14,400 3800 5500 6400 9850 15,250 4300 6100 7000 10,950 16,750 4500 6600 7550 11,900 18,000 5200 8000 8600 13,800 20,550

Fuse Reducers For Class R Fuses

Equipment	Desired Fuse	Catalog Number
Fuse Clips	(Case) Size	(Pairs) 600V
200A	100A	No. 2621-R
400A	100A	No. 2641-R
	200A	No. 642-R
•	100A	No. 2661-R
600A	200A	No. 2662-R
	400A	No. 2664-R*

*Single reducer only (pair not required).

The only controlled copy of this document is the electronic read-only version maintained by Cooper Bussmann. All other copies of this document are by definition uncontrolled. This bulletin is intended to clearly present comprehensive product data and provide technical information that will help the end user with design applications. Cooper Bussmann reserves the right, without notice, to change design or construction of any products and to discontinue or limit distribution of any products. Cooper Bussmann also reserves the right to change or update, without notice, any technical information contained in this bulletin. Once a product has been selected, it should be tested by the user in all possible applications.



X-ON Electronics

Largest Supplier of Electrical and Electronic Components

Click to view similar products for Industrial & Electrical Fuses category:

Click to view products by Eaton manufacturer:

Other Similar products are found below:

MTH-4 MTH-8 BP/NON-30 NLN2 NLN25 KTN-R-10 LPS-RK-2SP ABU-35 FLSR100 BLF6 KLK003 LPS-RK-100 LPS-RK-15 LPS-RK-20 LPS-RK-70 LPS-RK-90 NLS10 FRN-R-30ID FRS-R-20ID KLK015 CHSF-80 LDFJ350.X FUSE 5A/32V FK-1 381280 384515 381050 491335 492138 004184220 004184223 004184228 004185224 004181214 3050611.0,5 432001 BAF-4 FRN-R-600 MIC-20 BBS-4/10 BBS-3/4 BBS-1/2 C10G32 C10M20 JJN-100 JJN-15 JJN-60L KRP-C-700SP KTK-R-1-1/2 3RU1136-1KB0 LP-CC-12