

Fusetron[™] 600 V Class RK5 FRS-R — 600 Vac/300 Vdc, 1/10-60 A, dual element, time-delay fuses



Catalog symbols:

- FRS-R-(amp) (non-indicating)
- FRS-R-(amp)ID (indicating)

Description:

Advanced protection, energy efficient Class RK5 dual-element, current-limiting, time-delay fuses with optional open fuse indication on select ratings. Time-delay — 10 second (minimum) at 500% of rated current.

Specifications:

Ratings

- Volts
 - 600 Vac, 300 Vdc (1/10-30 A)
 - 600 Vac, 250 Vdc* (35-60 A)
- Amps 1/10-60 A
- Interrupting rating
 - 200 kA Vac RMS Sym
 - 20 kA Vdc
- * Indicating versions not Vdc rated.

Agency Information

- UL[®] Listed, Std. 248-12, Class RK5, Guide JDDZ, File E4273
- CSA® Certified, C22.2 No. 248.12, Class 1422-02, File 53787



Catalog numbers (amps)					
FRS-R-1/10	FRS-R-1 8/10	FRS-R-8*			
FRS-R-1/8	FRS-R-2	FRS-R-9*			
FRS-R-15/100	FRS-R-2 1/4	FRS-R-10*			
FRS-R-2/10	FRS-R-2 1/2	FRS-R-12*			
FRS-R-1/4	FRS-R-2 8/10	FRS-R-15*			
FRS-R-3/10	FRS-R-3	FRS-R-17 1/2*			
FRS-R-4/10	FRS-R-3 2/10	FRS-R-20*			
FRS-R-1/2	FRS-R-3 1/2	FRS-R-25*			
FRS-R-6/10	FRS-R-4	FRS-R-30*			
FRS-R-8/10	FRS-R-4 1/2	FRS-R-35*			
FRS-R-1	FRS-R-5	FRS-R-40*			
FRS-R-1 1/8	FRS-R-5 6/10	FRS-R-45*			
FRS-R-1 1/4	FRS-R-6*	FRS-R-50*			
FRS-R-1 4/10	FRS-R-6 1/4*	FRS-R-60*			
FRS-R-1 1/2	FRS-R-7*				
FRS-R-1 6/10	FRS-R-7 1/2*				

Open fuse indication available by inserting the suffix "ID." E.g., FRS-R-15ID. 35 to 60 amp indicating fuses are not Vdc rated.

Carton quantity

• 10

Features and benefits

- Dual-element feature provides the best timedelay performance, allowing closer sizing and superior protection of motors and transformers
- Closer sizing allows for smaller fuses and less costly switches
- Class RK5 fuses with a 200 kA interrupting rating for use in a broad range of applications
- Provides motor overload, ground fault, and short-circuit protection
- Helps protect motors against burnout from overloads and single-phasing when sized properly
- Dual-element fuses can be applied in circuits subject to temporary motor overloads and surge currents to provide both high performance short-circuit and overload protection
- Offers a 10-second time delay at 5 times the rated current
- The time-delay feature makes it possible to use fuse amp ratings that are much smaller than those of non-time delay fuses. Considerable cost savings occur by permitting the use of smaller size switches, panels, and fuses themsolves.
- Provides current limitation to help protect downstream components from high fault currents.
- Gives motor running back-up protection to motors without extra costs.

Recommended fuse blocks

	Catalog no.	Catalog no.		
Amps	1-Pole	2-Pole	3-Pole	
30	RM60030-1_	RM60030-2_	RM60030-3_	
60	RM60060-1_	RM60060-2_	RM60060-3_	

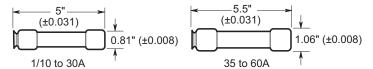
For additional information on the 600 volt fuse blocks, see data sheet no. 10489.

Fuse reducers for Class R fuses

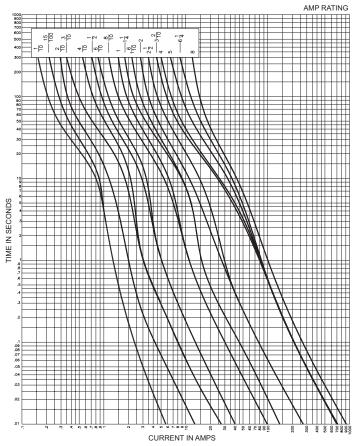
Equipment fuse clips	Desired fuse (case) size	Catalog no. (pairs) 600 V
60 A	30 A	NO.663-R
100 4	30 A	NO.216-R
100 A	60 A	NO.616-R
200 A	60 A	NO.626-R

For additional information on Class R fuse reducers, see data sheet no. 1118.

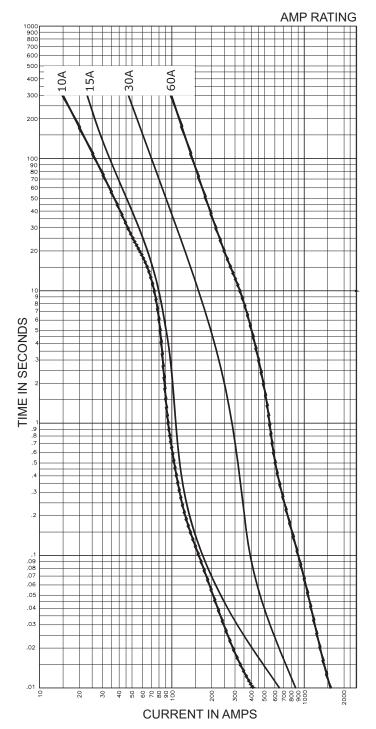
Dimensions - in



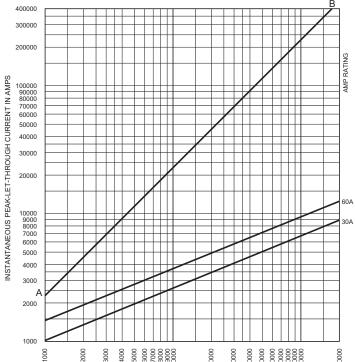
Time-current curves - average melt 1/10 to 8 amps



Time-current curves - average melt 10 to 60 amps



Current-limitation curves



Current-limiting effects

Prosp. S.C.C.	•	Let-through current (apparent RMS symmetrical vs. fuse rating)	
_	30 A	60 A	
5000	1000	1000	
10,000	1000	2000	
15,000	1000	2000	
20,000	2000	2000	
25,000	2000	2000	
30,000	2000	3000	
35,000	2000	3000	
40,000	2000	3000	
50,000	2000	3000	
60,000	2000	3000	
70,000	3000	4000	
80,000	3000	4000	
90,000	3000	4000	
100,000	3000	4000	
150,000	3000	5000	
200,000	4000	6000	

The only controlled copy of this data sheet is the electronic read-only version located on the Eaton network drive. All other copies of this document are by definition uncontrolled. This bulletin is intended to clearly present comprehensive product data and provide technical information that will help the end user with design applications. Eaton reserves the right, without notice, to change design or construction of any products and to discontinue or limit distribution of any products. Eaton also reserves the right to change or update, without notice, any technical information contained in this bulletin. Once a product has been selected, it should be tested by the user in all possible applications.

Eaton 1000 Eaton Boulevard Cleveland, OH 44122 Eaton.com

Bussmann Division 114 Old State Road Ellisville, MO 63021 United States Eaton.com/bussmannseries

© 2018 Eaton All Rights Reserved Printed in USA Publication No. 1017 — BU-MC16054 August 2018

Eaton, Bussmann and Fusetron are valuable trademarks of Eaton in the U.S. and other countries. You are not permitted to use the Eaton trademarks without prior written consent of Eaton.

CSA is a registered trademark of the Canadian Standards Group. UL is a registered trademark of the Underwriters Laboratories, Inc.

For Eaton's Bussmann series product information, call 1-855-287-7626 or visit: Eaton.com/bussmannseries

Follow us on social media to get the latest product and support information.











X-ON Electronics

Largest Supplier of Electrical and Electronic Components

Click to view similar products for Industrial & Electrical Fuses category:

Click to view products by Eaton manufacturer:

Other Similar products are found below:

MTH-4 MTH-8 BCC-1-8/10 BP/FNM-5 BP/NON-30 KTN-R-10 LPS-RK-2SP ABU-15 ABU-25 ABU-3 ABU-35 ABU-50 ABU-60 TCF40RN BCF-10 BK-SC-20 FNM-6-1-4 FRN-R-6-1-4 FRS-R-3-12 KTK-1-1-2 BBS-610 FNM-6-10 FNQ-R-1-1-4 FRN-R-30ID FRS-R-20ID CL03AB00M6 CHSF-80 BBS-1/10 LDFJ350.X KRP-C-700SP LPS-RK-3-2/10SP 3TX4431-0A BAF-4 KRP-C-1000SP TIA10 MIC-20 BBS-10 BBS-4/10 BBS-3/4 BBS-1/2 C10G32 C10M20 JJN-100 JJN-15 JJS-2 KTK-7 KTK-R-1-1/2 KTK-R-9 3RU1136-1KB0 LP-CC-12