

S505

5 mm x 20 mm, Ferrule time-delay, ceramic tube fuses



Product features

- · Time-delay high breaking capacity
- · Designed to IEC 60127-2
- 0.5 A to 12 A current ratings
- Ceramic tube, nickel plated brass end cap construction
- · Halogen free, RoHS compliant, lead free
- Reference <u>S505SC data sheet (10132)</u> for available axial lead options

Applications

Primary circuit protection:

- · LED and general lighting
- · LED/LCD televisions
- · Appliances and white goods
- · Printers and peripherals
- · Test equipment
- · Power supplies

Agency information

- cURus Recognition file number: E19180, Guide JDYX2/JDYX8
- CSA file: 53787
- SEMKO file: 816547, 1119019
- VDE file: 40014091, 40024352, 40023140
- BSI file: KM55676
- IMQ file: CA03 00100, CA03 00529
- PSE: JET 1641-31003-1009, 1641-31003-1010, 1641-31003-1011, 1641-31003-1012, 1641-31003-2001, 1641-31003-2002
- CCC file: 2002010207011295
- KC-Mark file: SU5011-4012A, SU5011-5004A

Ordering

• Use ordering code (see page 4 for details)

Packaging prefixes

- BK- (100 parts in a cardboard carton)
- BK1- (1,000 parts in a bag)



Electrical characteristics

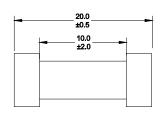
<u>I,</u>	1.5l _n min minute	2.1I _n max minute	2.75I _n min ms	max s	4I _n min ms	max s	10I _n min ms	max ms
< 1 A	60	30	250	80	50	5	5	150
1 A - 3.15 A	60	30	750	80	95	5	10	150
4 A - 6.3 A	60	30	750	80	150	5	10	150
8 A - 12 A	30	30	750	80	150	5	10	150

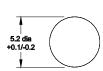
Product specifications

Part number⁵	Current rating (A)	Voltage rating AC	Interrupting rating at rated AC voltage¹ (50 Hz) (A _{AC})	Typical DC cold resistance² (Ω)	Typical pre-arcing ³ I ² t (A ² s)	Typical voltage drop⁴ (mV)	IMQ	VDE	SEMKO	cURus	ccc	PSE- JET	CSA	КС	BSI
S505-500-R	0.5	250	1500	0.5070	0.188*	295	Χ	Χ	Χ	Χ	Χ		Χ		X
S505-800-R	0.8	250	1500	0.2370	0.632*	189	Χ	Χ	Χ	X	Χ		Χ		X
S505-1-R	1.0	250	1500	0.1570	1.28	176	Χ	Χ	Χ	X	Χ	Χ	X	Χ	X
S505-1.25-R	1.25	250	1500	0.1075	2.22	150	Χ	Χ	Χ	Χ	Χ	Χ	Χ	Χ	Χ
S505-1.6-R	1.6	250	1500	0.0700	6.78	125	Χ	Χ	Χ	Χ	Χ	Χ	Χ	Χ	Х
S505-2-R	2.0	250	1500	0.0545	9.6	118.5	Χ	Χ	Χ	Χ	Χ	Χ	Χ	Χ	X
S505-2.5-R	2.5	250	1500	0.0395	16.6	115	Χ	Χ	Χ	Χ	Χ	Χ	Χ	Χ	X
S505-3.15-R	3.15	250	1500	0.0305	36.6	102.5	Χ	Χ	Χ	Χ	Χ	Χ	Χ	Χ	Χ
S505-4-R	4.0	250	1500	0.0185	38.45*	86.5	Χ	Χ	Χ	Χ	Χ	Χ	Χ	Χ	Χ
S505-5-R	5.0	250	1500	0.0131	71.30*	77.5	Χ	Χ	Χ	Χ	Χ	Χ	Χ	Χ	X
S505-6.3-R	6.3	250	1500	0.0102	111*	75	Χ	Χ	Χ	Χ	Χ	Χ	Χ	Χ	Χ
S505-8-R	8.0	250	1500	0.0077	228*	73	Χ	Χ	Χ	Χ	Χ	Χ	Χ	Χ	Χ
S505-10-R	10	250	1500	0.0061	397	72	Χ	Χ	Χ	Χ	Χ	Χ	Χ	Χ	Χ
S505-12-R	12	250	1000	0.0053	713.7*	77		Χ		Χ					

¹ Interrupting ratings 500 mA to 10 A measured at 70% to 80% PF on AC. 12 A measured at 100% PF on AC.

Dimensions (mm)





² Typical DC cold resistance measured at <10% of rated current at an ambient temperature of +20 $^{\circ}$ C (reference only)

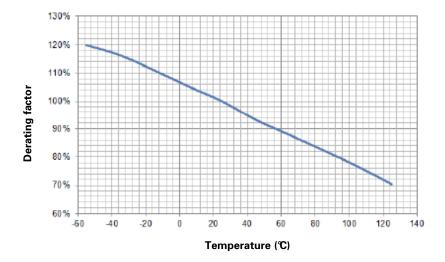
³ Typical pre-arcing (I2t) measured at listed interrupting rating and voltage.

^{*=} measured at 10 times rated current under DC.

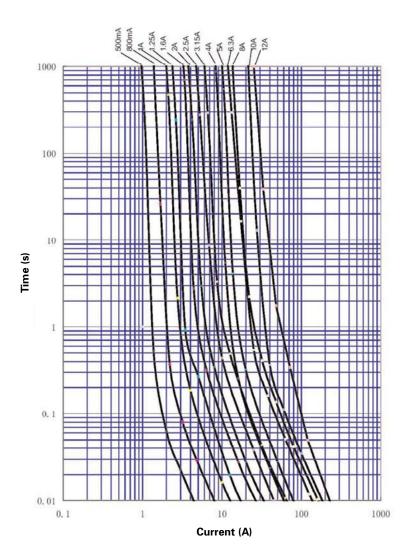
⁴ Typical voltage drop measured at +20 $^{\circ}$ C at rated current.

Fart number definition: S505-xxx-R
S505= Product code and size
xxx= Ampere rating
-R= Rohs compliant

Temperature derating curve



Time vs. current curve



Environmental data

Operating temperature: - 55 °C to +125 °C (with derating)

Ordering codes

The ordering code is the part number replacing the "" with a "-" plus adding the packaging suffix.

Packaging prefixes

- BK- (100 parts in a cardboard carton)
- BK1- (1,000 parts in a bag)

Orderin	

	•	
Part number	-BK option	-BK1 option
S505-500-R	BK-S505-500-R	BK1-S505-500-R
S505-800-R	BK-S505-800-R	BK1-S505-800-R
S505-1-R	BK-S505-1-R	BK1-S505-1-R
S505-1.25-R	BK-S505-1-25-R	BK1-S505-1-25-R
S505-1.6-R	BK-S505-1-6-R	BK1-S505-1-6-R
S505-2-R	BK-S505-2-R	BK1-S505-2-R
S505-2.5-R	BK-S505-2-5-R	BK1-S505-2-5-R
S505-3.15-R	BK-S505-3-15-R	BK1-S505-3-15-R
S505-4-R	BK-S505-4-R	BK1-S505-4-R
S505-5-R	BK-S505-5-R	BK1-S505-5-R
S505-6.3-R	BK-S505-6-3-R	BK1-S505-6-3-R
S505-8-R	BK-S505-8-R	BK1-S505-8-R
S505-10-R	BK-S505-10-R	BK1-S505-10-R
S505-12-R	BK-S505-12-R	BK1-S505-12-R

Life Support Policy: Eaton does not authorize the use of any of its products for use in life support devices or systems without the express written approval of an officer of the Company. Life support systems are devices which support or sustain life, and whose failure to perform, when properly used in accordance with instructions for use provided in the labeling, can be reasonably expected to result in significant injury to the user.

Eaton reserves the right, without notice, to change design or construction of any products and to discontinue or limit distribution of any products. Eaton also reserves the right to change or update, without notice, any technical information contained in this bulletin.

Eaton Electronics Division 1000 Eaton Boulevard Cleveland, OH 44122 United States Eaton.com/electronics

© 2019 Eaton All Rights Reserved Printed in USA Publication No. 2037 PCN19017M December 2019

Follow us on social media to get the latest product and support information.









of their respective owners.

X-ON Electronics

Largest Supplier of Electrical and Electronic Components

Click to view similar products for Eaton manufacturer:

Other Similar products are found below:

BK1-S506-6-3-R BK-MDL-3-R BK/ABC-1 BK/MDA-15 GMA-5A GMA250MA 89096-015 8946K153 8961K155 M22-D-R-GB0/K11 M22-L-R/R 6422 6580 CTX20-16-52LP-R CWL530FI CXM/CO/GP/R/BB 6HD36 714125 MBO-2 7314K36 7321K2 F02A-1-1/2A F02A-1-1/2AS F02A-1AS F02A-2AS F02A-3/4A F03A250V12A F03B125V4A MCR-4 MDA-2-8/10-R MDA-30A MDA-V-1/16 F60C500V10AS F60C500V15AS 7563K84 7634K36 MDQ-3/16 MDQ-7/10 MDQ-V-1/10 MDQ-V-1/14 MDQ-V-1/16 MDQ-V-1/2 MDQ-V-1/4 MDQ-V-3/16 MDQ-V-3/8 MDQ-V-6/10 MDQ-V-6-1/4 MDV-1-1/2 MDV-3/8 MDV-4