Conformal Coatings Technical Data Sheet

Page 1

AFA Aromatic-Free Acrylic Coating

AFA is an acrylic conformal coating formulated without the use of hazardous aromatic solvents. It has been designed for the protection of electronic circuitry and meets the requirements of many industry standards. AFA is also UL approved, achieving flame retardancy to UL94 V-0.

- Transparent coating with excellent clarity and UV resistance; ideal for LED applications
- Reduces operational hazardous; free from aromatic solvents such as Toluene and Xylene
- Fast touch dry time at room temperature for efficient coating application
- Ideal for applications requiring rework; can be removed using Electrolube ULS

Approvals	RoHS-2 Compliant (2011/65/EU): IPC-CC-830: UL746-QMJU2:	Yes Meets Requirements Approved File Number: E138403
Liquid Properties	Appearance: Density @ 25°C (g/ml): VOC Content: Flash Point: Solids content: Viscosity (mPa s @ 25°C): Touch Dry: Recommended Curing Time: Coverage @ 25µm:	Pale Coloured Liquid 0.91 (Bulk), 0.78 (Aerosol) $67 \pm 3\%$ (Bulk), 85% (Aerosol) Approx7°C (Bulk) $33 \pm 3\%$ (Bulk), 15% (Aerosol) 175 ± 25 5 - 10 minutes 24 Hours @ 20°C 30 minutes @ 70°C $14m^2$ per litre, 2.4m ² (200ml Aerosol)
Dry Film Coating	Colour: Operating Temperature Range: Flammability: Thermal Cycling (MIL-1-46058C): Coefficient of Expansion: Dielectric Strength: Dielectric Constant: Surface Insulation Resistance: Comparative Tracking Index: Dissipation Factor @ 1MHz, 25°C: Moisture Resistance (MIL-1-46058C): BONO Test (Corrosion Factor):	Colourless -65°C to +125°C UL94 V-0 Approved Meets requirements 130ppm 45kV/mm 2.5 $1 \times 10^{15} \Omega$ >300 Volts 0.01 Meets requirements Pass (2.3%)

Copyright Electrolube 2013

All information is given in good faith but without warranty. Properties are given as a guide only and should not be taken as a specification.

Electrolube cannot be held responsible for the performance of its products within any application determined by the customer, who must satisfy themselves as to the suitability of the product.



Page 2

ELECTROLUBE

Description	Packaging	Order Code	Shelf Life
AFA Conformal Coating	200 ml Aerosol 5 Litre	AFA200 AFA05L	24 Months 24 Months
Fast Dry Thinners	5 Litre	FTH05L	24 Months
<u>Removal Solvent</u>	200 ml Aerosol 400 ml Aerosol 1 Litre Bulk 5 Litre Bulk 25 Litre Bulk	ULS200D ULS400D ULS01L ULS05L ULS25L	36 Months 36 Months 72 Months 72 Months 72 Months
AFA Gel	35ml syringe	AFAG35SL	24 Months

Directions for Use

AFA can be sprayed, dipped or brushed. The thickness of the coating depends on the method of application (typically 25-75 microns). Temperatures of less than 16°C or relative humidity in excess of 75% are unsuitable for its application. As is the case for all solvent based conformal coatings, adequate extraction should be used (refer to MSDS for further information).

Substrates should be thoroughly cleaned before coating. This is required to ensure that satisfactory adhesion to the substrate is achieved and to prevent flux residues causing corrosion on the PCB. Electrolube manufacture a range of cleaning products using both hydrocarbon solvent and aqueous technology, which all produce results within Military specification.

Spraying – Bulk


AFA needs to be diluted with the appropriate thinner (FTH) before spraying. The optimum viscosity to give coating quality and thickness depends on the spray equipment and conditions, but normally a dilution ratio of 1.5:1 or 2:1 (AFA:FTH) is required. Suitable spray viscosity is typically 40-70 cPs. If bulk coating material has been agitated, allow to stand until air bubbles have dispersed before use.

AFA is suitable both for use in manual spray guns and selective coating equipment. The selected nozzle should enable a suitable even spray to be applied in addition to suiting the prevailing viscosity. The normal spray gun pressure required is 275 to 413 kPa (40 – 60 lbs/sq.inch). After spraying, the boards should be placed in an air-circulating drying cabinet and left to dry.

Copyright Electrolube 2013

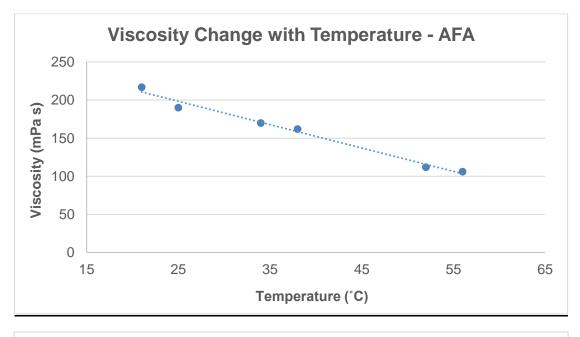
All information is given in good faith but without warranty. Properties are given as a guide only and should not be taken as a specification.

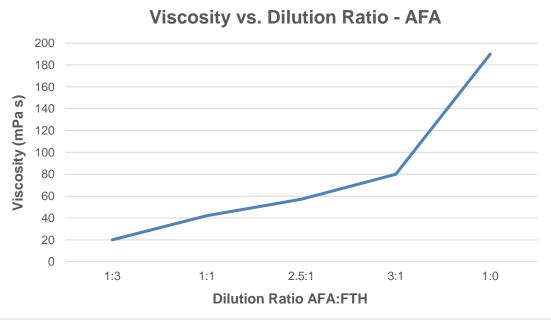
Electrolube cannot be held responsible for the performance of its products within any application determined by the customer, who must satisfy themselves as to the suitability of the product.



Page 3

ELECTROLUBE






Copyright Electrolube 2013

All information is given in good faith but without warranty. Properties are given as a guide only and should not be taken as a specification.

Electrolube cannot be held responsible for the performance of its products within any application determined by the customer, who must satisfy themselves as to the suitability of the product.



Page 4

ELECTROLUBE

Spraying - Aerosol

When applying AFA care must be taken to ensure the can is not shaken before use. Shaking the can will introduce excessive air bubbles and will give a poor coating finish. The can should be held at 45°, and 200mm from the substrate to be coated. The valve should then be depressed when the can is pointing slightly off target and moved at about 100 mm/s across the target. To ensure the best coating results are achieved try to use a smooth sweeping motion with small overlap for successive rows.

To ensure penetration of the coating beneath the components and in confined spaces, spray the assembly from all directions to give an even coating. After spraying, the boards should be placed in an air-circulating drying cabinet and left to dry.

Dip Coating

AFA has been formulated to a suitable viscosity for dip coating (175 \pm 25 mPa s @ 25°C). The coating material should be checked periodically using a viscometer or "flow cup" and FTH added as required to replace the solvent lost by evaporation and maintain the viscosity.

The board assemblies should be immersed in the dipping tank in the vertical position, or at an angle as close to the vertical as possible. Connectors should not be immersed in the liquid unless they are very carefully masked. Electrolube Peelable Coating Masks (PCM/PCS) are ideal for this application. Leave submerged for approximately 10 seconds until the air bubbles have dispersed. The board or boards should then be withdrawn slowly (1 to 2mm/s) so that an even film covers the surface. After withdrawing, the boards should be left to drain over the tank or drip tray until the majority of residual coating has left the surface. After the draining operation is complete, the boards should be placed in an air-circulating drying cabinet and left to dry.

Brushing

Ensure that the coating material has been agitated thoroughly and has been allowed to settle for at least 2 hours at ambient temperature. When the brushing operation is complete the boards should be placed in an air-circulating drying cabinet and left to dry.

Inspection

AFA contains a UV trace, which allows inspection of the PCB after coating to ensure complete and even coverage; the stronger the reflected UV light, the thicker the coating layer is. UV light in the region of 375nm should be used for inspection.

Revision 9: April 2017

Copyright Electrolube 2013

All information is given in good faith but without warranty. Properties are given as a guide only and should not be taken as a specification.

Electrolube cannot be held responsible for the performance of its products within any application determined by the customer, who must satisfy themselves as to the suitability of the product.

X-ON Electronics

Largest Supplier of Electrical and Electronic Components

Click to view similar products for Electrolube manufacturer:

Other Similar products are found below :

UR5635RP250G CCRG01L ARW300 ER2220RP250G CTG35SL ULC400D SWA400H AFC400D GP300SL SGB200D GP300S APL400H TCRGUNB APL15ML TBS20S SPG35SL RRR250 HTSX35SL ETSB000 ER221935SL HPA200H BLR10SL SCP03B HTCX_ZF10SL ER2188 100G SWAJ05L ASA250ML BLV-15ML DEI05L IPA100 DCA200H LRM200D ASC250ML SGB35SL PCM250 UR5528RP250G CCS020 UR5041RP250G HTC35SL EML200F ER2074RP250G CG6035SL ULS400DB ER2188 50G CPL200H BLR-15ML IPA01L UR5048RP250G ER2188 250G MPG50T