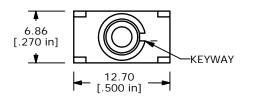
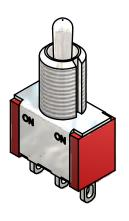
## SHEET 1 OF 1

١.	SWITCH FUNCTION			
	POS. 1	POS. 2	POS. 3	
		4]		
	ON	NONE	ON	
	2-3	N/A	2-1	





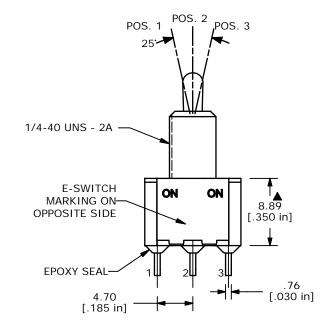


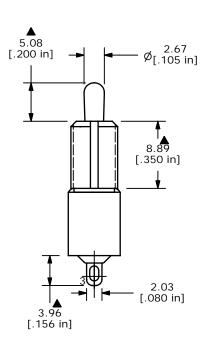
## NOTE:

- 1. ALL DIMENSIONS IN MM [INCH]
- 2. GENERAL TOLERANCE: X.X=±0.4  $X.XX = \pm 0.25$
- 3. TERMINAL NUMBERS FOR REF ONLY
- ▲ 4. CONTACT MATERIAL: SILVER
- 5. RATING: 5A @ 120 VAC OR 28 VDC
- 2A @ 250 VAC 6. ELECTRIC LIFE: 40,000 MAKE-AND-BREAK CYCLES
- AT FULL LOAD. 7. INSULATION RESISTANCE: 1,000 MEGA-OHM MIN.
- 8. DIELECTRIC STRENGTH: 1,000 V RMS @SEA LEVEL.
- 9. OPERATING TEMP.: -30°C to 85°C
- 10. ▲ DENOTES CRITICAL PARAMETER.
- 11. 2002/95/EC (ROHS) COMPLIANT
- 12. HARDWARE TO BE SHIPPED BULK:

T100011 - LOCK WASHER (1) T100015 - LOCK RING (1)

T100000 - HEX NUT (2)





В	16389	REDRAWN IN INVENTOR FORMAT	8/29/06	ВО	
REV PCR NO		DESCRIPTION	DATE	BY	
THE INFORMATION CONTAINED IN THIS DOCUMENT IS PROPRIETABLY					

REDRAWN IN INVENTOR FORMAT	0/2//00	Ы	1
DESCRIPTION	DATE	BY	L
THE INFORMATION CONTAINED IN THIS DOCUMENT IS PRO	NDDIETADY		ł
TO E-SWITCH AND IS NOT TO BE COPIED OR TRANSFERRED			l

E-SWITCH*					
TITLE 100SP1T2B1M1QEH					
SCALE 2:1	DATE 08/29/06	DR BO	DWG ST111017	REV B	

## **X-ON Electronics**

Largest Supplier of Electrical and Electronic Components

Click to view similar products for Toggle Switches category:

Click to view products by E-Switch manufacturer:

Other Similar products are found below:

8928K478 020017-13 60012L 6006L CS115W CS120W 637H/25 6663 7101SPDV30BE 7103SDV30BE 7105D 7108P3YAV2BE
71YY50282 7300K36 7301K38 7306K36 7310K36 7506K4 7592K6 7660K12 7691K14 7700K1 8396K108 8824K14 8828K13 8835K3
8858K44 PS83-121G 1-1825192-0 A201SCWZB04 A207SYCB04 A208J61ZQ0004 A221T1TCQ A232M1YCQ A323S1CWZQ
A423S1CWZG-M8 1201W 12156AX408 12147AGKX679 12246X778 12TW49-3D 130312 13037L 13001X AE101MD1W4B04
AE208SD1W4B04 MS24659-22D MS27407-5 1520230-9 1520231-1