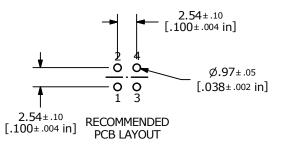
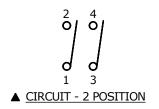
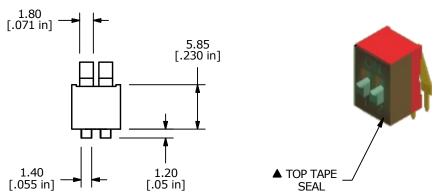
SHEET 1 OF 1

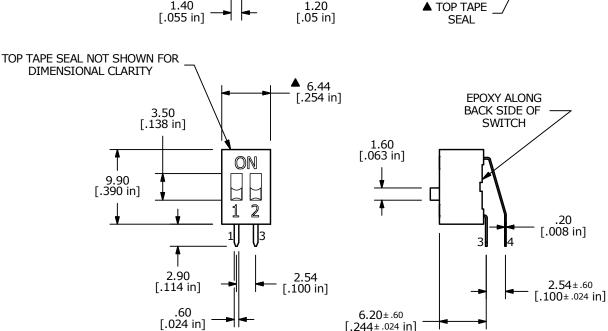




NOTE:

- 1. ALL DIMENSIONS IN MM [INCH]
- 2. GENERAL TOLERANCE: $X.X = \pm 0.4$
 - $X.XX = \pm 0.25$
- 3. TERMINAL NUMBERS FOR REF ONLY
- 4. PLATING MATERIAL: GOLD
- 5. RATING: SWITCH: 25mA @ 24VDC
 - CARRY: 100mA @ 50VDC
- 6. OPERATING LIFE: 2,000 CYCLES, EACH CIRCUIT
- 7. INSULATION RESISTANCE: 100 M Ω min. @ 500VDC
- 8. DIELECTRIC STRENGTH: 500 V RMS @SEA LEVEL.
- 9. OPERATING FORCE: 1,000gf MAX.
- 10. OPERATING TEMP: -40°C to 85°C
- 11. CONTACT RESISTANCE: INITAL: 50m Ω TYP. @ 2-4VDC @ 100mA
- ▲ 12. PART SUPPLIED WITH ALL POLES IN THE "OFF" POSITION.
 - 13. ▲ DENOTES CRITICAL PARAMETER.
 - 14. 2011/65/EU (ROHS) COMPLIANT





С	23015	update PCB Layout	9/27/17	MW			
В	22976	Redrawn, New Switch Body	8/8/17	rc			
REV	V PCR NO DESCRIPTION		DATE	BY			
THE INFORMATION CONTAINED IN THIS DOCLIMENT IS PROPRIETARY							

THE INFORMATION CONTAINED IN THIS DOCUMENT IS PROPRIETA	RY
TO E-SWITCH AND IS NOT TO BE COPIED OR TRANSFERRED	

E+SWITCH®								
TITLE KAS2102ET								
SCALE 2:1	DATE 8/8/2017	DR rc	DWG N321021	REV C				

X-ON Electronics

Largest Supplier of Electrical and Electronic Components

Click to view similar products for DIP Switches/SIP Switches category:

Click to view products by E-Switch manufacturer:

Other Similar products are found below:

78M03S 79B10T 8136-475G4T G7G-1A2-CB-DC12 H7CZL8AC100240 A7SS-M A8CA-201 DBS1008 DRR60016 DRS4016 1825008-1 1825444-1 25.350.0653.0 SBS 5004 TG SDA10H1BDA 97R06ST A2C-2A5 1825444-7 ADE08SA04 ADE12S04 192960010 2-1825058-8 25.330.0653.1 25.352.0353.0 CXDRIVEV2X IKN0600000 IKN0800000 LA2-002-DC24 DBS1003 438872000 DRD10CRAE04 DSR02T DSS 208 N E2FMX2D1M1TGJ03M NDI10H 219-9MSTP 206-8LPS 204-6ES EPM02FV 701521596 NDS08V 76SB05 79A10 TD06H0SK1 Z7.255.9027.0 1-1825058-3 1825428-4 206-8ST-ON 219-10LPSTF E3ZG6111D03M