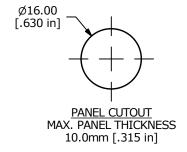
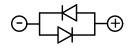
## SHEET 1 OF 1





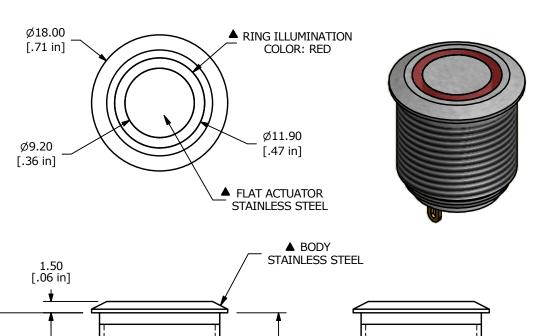
▲ LAMP INDICATOR CONTACT CONFIGURATION

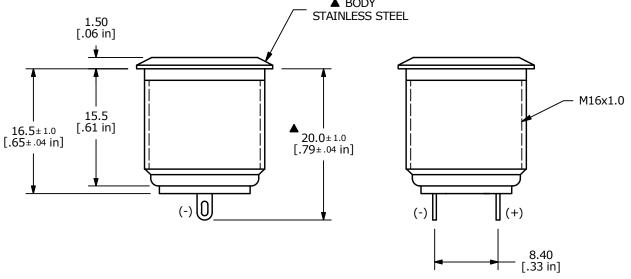
## NOTE:

- 1. ALL DIMENSIONS IN MM [INCH]
- 2. GENERAL TOLERANCE: X.X = ±0.4

 $X.XX = \pm 0.25$ 

- 3. OPERATING TEMP.: -20°C to 55°C
- 4. A DENOTES CRITICAL PARAMETER.
- ▲ 5. ILLUMINATION COLOR: RED
- ▲ 6. ILLUMINATION BASE RATING: 1.8V
- ▲ 7. HARDWARE SUPPLIED: O-RING AND HEXNUT (NOT SHOWN)
  - 8. 2002/95/EC (ROHS) COMPLIANT





Α	22037	RELEASE FOR PRODUCTION	11/4/15	MW				
REV PCR NO		DESCRIPTION	DATE	BY				
THE INFORMATION CONTAINED IN THIS DOCLIMENT IS PROPRIETABY								

THE INFORMATION CONTAINED IN THIS DOCUMENT IS PROPRIETARY TO E-SWITCH AND IS NOT TO BE COPIED OR TRANSFERRED

€ E+SWITCH									
1	TITLE PV6F2PXSS-311								
	SCALE 2:1	DATE 11/4/2015	DR <b>MW</b>	DWG 52-PV6F2PXSS311	REV A				

## **X-ON Electronics**

Largest Supplier of Electrical and Electronic Components

Click to view similar products for Pushbutton Switches category:

Click to view products by E-Switch manufacturer:

Other Similar products are found below:

8940K2012 LW1L-M1C10V-A LW1L-M1C70-A LW2L-A1C20M-GD LW2L-M1C20M-A 60324L M22-D-R-GB0/K11 M7E-HRN2 67021K512 67081K512X 701PB580 7190K101 7199K101 810K12910 810KSV30B MML21EA2ADK MML21KA3ABK MML23KA3AC05K-001 MML23KW3AA01W 8418K2 8442K3 8450K1 860K11911T01A 861901 861K11911T01A07 861K13810T00A14 861K13911 8646AB6X718UL 8646ABUL 9001KXRK 907AYY100 PMHD155A1 95-313.000 9533CD4+U574+U4922 95-414.000 99-450.837 99-453.837 PV3H2B0NN-341 1203MRA A22NZBGANGA A22NZBMMNGA A22NZBNANGA A22NZBMANGA A22NZBMA1X03EC56 A3A-5123-02 A3A-7140 A3A-7340 A3U-TMW-A2C-5M A595